ISO 9001:2015
IATF 16949 : 2016
EN 9100 : 2018
ISO 14001 : 2015
NABL approved in accordance with ISO/IEC 17025:2017
ISO 45001 : 2018
PED 2014/68/EU & AD 2000-Merkblatt W0
NADCAP for NDT
DGAQA Certification for Defence/Aviation

49™ ANNUAL REPORT 2023/24



Investment & Precision Castings Ltd

You Design, We Cast



CONTENTS



COMPANY INFORMATION



PAGE - 04 KEY PERFORMANCE INDICATORS



PAGE - 06 COMPANY VISION



NOTICE



PAGE - 21 BOARD REPORT



PAGE - 64 MANAGEMENT DISCUSSION & ANALYSIS



PAGE - 66 CORPORATE GOVERNANCE REPORT



PAGE - 71 STANDALONE FINANCIAL STATEMENT



CONSOLIDATED FINANCIAL STATEMENT

BOARD OF DIRECTORS

MR. PIYUSH I. TAMBOLI Chairman & Managing Director

MR. B. PRATPKUMAR Whole Time Director

MRS. MAMTA DEVI RAOL Non-Executive Independent Director

MR. PANKAJ NAGINDAS BHAYANI Non-Executive Independent Director

MR. JATAN G. SHAH Non-Executive Independent Director (w.e.f 30.01.2024)

KEY MANAGERIAL PERSONNEL

MS. HETAL KAPADIYA Company Secretary & Compliance Officer

AUDITORS

STATUTORY AUDITORS

P A R K & Co. Chartered Accountants

INTERNAL AUDITORS

J. B. Vanra & Co. Chartered Accountants

CORPORATE & REGISTERED OFFICE

Nari Road, Bhavnagar, Gujarat – 364006, India Phone : (91)(278)2523300 to 04 Email : direct1@ipcl.in Website : www.ipcl.in

CORPORATE IDENTIFICATION NO L27100GJ1975PLC002692

ISIN INE155E01016

BSE SCRIP CODE 504786 INVESTMENT & PRECISION CRSTINGS LTD MR. JAINAM P. TAMBOLI Whole time Director & Chief Financial Officer

MRS. VISHAKHA P. TAMBOLI Non-Executive Non Independent Director

MR. SAURABH PODDAR Non-Executive Independent Director

MR. VIMAL R. AMBANI Non-Executive Independent Director (Upto 30.01.2024)

SECRETARIAL AUDITORS

Mr. Devesh Mehta of M/s. Devesh Mehta & Associates. Practicing Company Secretaries

COST AUDITORS

Borad Sanjay B & Associates Cost Accountants

REGISTRAR & TRANSFER AGENT

MCS SHARE TRANSFER AGENT LIMITED 101, Shatdal Complex, Opp: Bata Show Room Ashram Road, Ahmedabad-380009.

BANKER

Bank of Baroda - Bhavnagar Kotak Mahindra Bank Ltd - Bhavnagar



Please find our report online at



Dear Shareholders,

The past year has been a period of strategic growth and resilience for **Investment & Precision Castings Limited (IPCL)**. Our dedicated aerospace and defence plant, now approved by a leading USA-based aerospace company, has solidified our position in these critical sectors.

Additionally, our commitment to sustainability is demonstrated by our investments in windmills and natural gas, which align with the environmental requirements of our USA and European clients. These initiatives are not only beneficial for the environment but also position us favourably in a competitive market. We are also actively working on Solar Plant and carbon credits, further reinforcing our commitment to environmental sustainability.

Our workforce is an integral part of our success, and we are proud to report that women employees now constitute over 5% of our total strength.

The "Make in India" initiative has opened new avenues for us in the defence sector, promising substantial growth opportunities. Moreover, the Indian automotive industry is expected to see significant growth in combustion engine vehicle sales, with projections indicating continued growth until 2030. This presents additional prospects for our company.

We remain committed to delivering high-quality products and achieving excellence in every aspect of our operations.

Thank you for your continued support.

Piyush Tamboli

Chairman & Managing Director



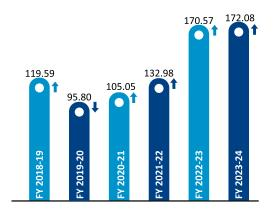
Dear Shareholders,

This year, IPCL has made significant strides in enhancing our operational efficiency and expanding our market reach. FY 23-24 saw a reduction in long-term borrowings as well as improvement in ROCE. Our advanced manufacturing capabilities have enabled us to produce high-grade, complex investment castings that meet the stringent standards of the aerospace and defense industries. We are proud of our dedicated plant for these sectors, which has been approved by a prominent USA-based aerospace company. Furthermore various other aerospace companies are working with I&PCL to initiate several projects. The "Make in India" initiative presents us with robust growth prospects in the aerospace & defense sector, and we are poised to leverage this opportunity to its fullest. Our focus on innovation, quality, and customer satisfaction remains unwavering, and we are confident in our ability to deliver superior value to our shareholders.

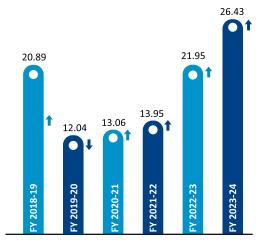
MR. JAINAM P. TAMBOLI

Whole Time Director & Chief Financial Officer


REVENUE (INR in Crs)



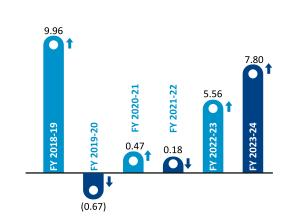
EBIDTA (INR in Crs)




EARNING PER SHARE (Rs.)



PAT (INR in Crs)

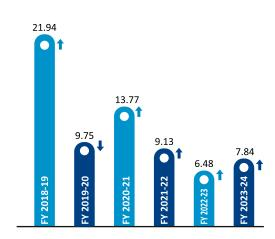




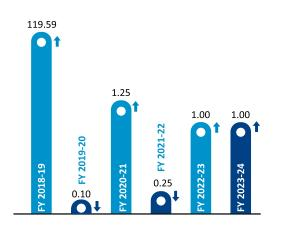


t

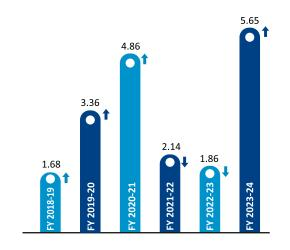
CAPEX (INR in Crs.)

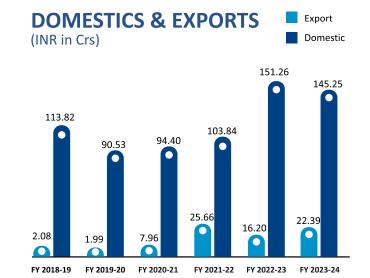


DIVIDEND PER SHARE (INR)

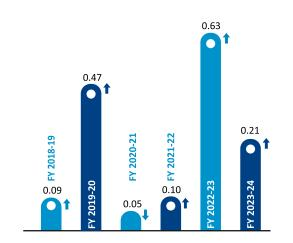


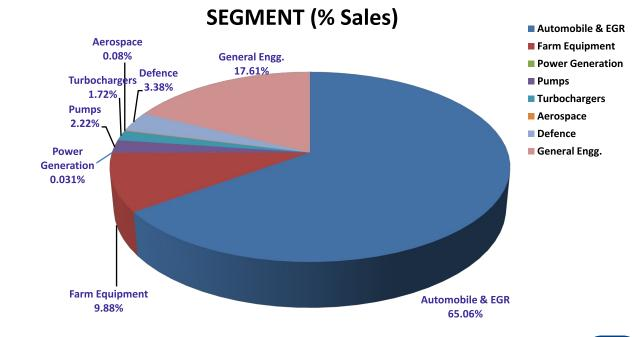
DEFENSE REVENUE (INR in Crs.)





AEROSPACE REVENUE (INR in Crs.)







INVESTMENT & PRECISION CASTINGS LIMITED

shall be professionally managed company devoted to, in making of high quality value products and services, complete customer satisfaction, and enhancing stakeholders value, while continue to meet growth expectations of employees and society.

INVESTMENT & PRECISION CASTINGS LIMITED

shall be innovative, empowered professional team constantly creating values and achieving higher benchmark across globe.

Through our vision, we will be fast growing entrepreneur, by redefining businesses including aerospace and defense and delivering high social impact, enhancing brand by our quality services and by leveraging Talent & Technology.

EICF 2024



Defence & Technology Expo, Chennai - 2023







Yoga & Meditation Event @ I&PCL



Dusshera 2023 @ I&PCL





Blood Donation Camp by I&PCL



Rotary Sports League : 2024



INVESTMENT & PRECISION CASTINGS LIMITED

Registered office : Nari Road, Bhavnagar, Gujarat 364006 CIN : L27100GJ1975PLC002692 Email : direct1@ipcl.in ; Website : www.ipcl.in; phone : 0278-2523300

NOTICE OF 49th ANNUAL GENERAL MEETING

Notice is hereby given that the **49**th (Forty Ninth) Annual General Meeting of Investment & Precision Castings Limited (CIN: L27100GJ1975PLC002692) will be held on Thursday, 29th August, 2024, at 5:30 P.M. IST at Efcee Sarovar Portico – Sarovar Hotels, Iscon Mega City, Opp. Victoria Park, Bhavnagar, Gujarat 364002, to transact the following businesses in conformity with the regulatory provisions and Circulars issued by the Ministry of Corporate Affairs, Government of India:

ORDINARY BUSINESSES:

 To receive, consider and adopt the Standalone and Consolidated Audited financial statements of the Company for the year ended 31st March, 2024 including statement of Profit and Loss and Cash flow Statement for the year ended 31st March, 2024, Balance Sheet as at that date and the Directors' and Auditors' Reports thereon,

To consider and if thought fit, to pass the following resolutions as an **ordinary resolution;**

"RESOLVED THAT the audited financial statement of the Company for the Financial Year ended March 31, 2024 and the reports of the Board of Directors and Auditors thereon laid before this meeting, be and are hereby received, considered and adopted."

 To declare Dividend of 10% i.e. Rs. 1/- (Rupees One only) for every equity share of the face value of Rs. 10/- each for Financial year 2023-2024.

To consider and if thought fit, to pass the following resolutions as an **ordinary resolution:**

"**RESOLVED THAT** Dividend at the rate of 10% on the face value of Rs.10/- i.e. Rs. 1/- per Equity Share for the year 2023-2024 as recommended by Board of Directors, be and is hereby declared for the financial year ended March 31, 2024"

 To appoint a Director in place of Mrs. Vishakha P. Tamboli (DIN 06600319) who retires by rotation, and being eligible, offers herself for reappointment.

To consider and, if thought fit, to pass the following resolution as an **ordinary resolution**:

"RESOLVED THAT pursuant to the provisions of section 152 of the Companies Act, 2013, Mrs. Vishakha P. Tamboli (DIN 06600319), who retires by rotation at this Meeting and being eligible offers

herself for re-appointment, be and is hereby appointed as a Director of the Company, liable to retire by rotation." (Annexure -A)

SPECIAL BUSINESSES:

4. Appointment of Mrs. Ashwini Doshi (DIN: 03203985) as an Independent Director.

To consider and, if thought fit, to pass the following resolution as an **ordinary resolution**:

"RESOLVED THAT Mrs. Ashwini Doshi (DIN: 03203985), who was appointed as an additional and Independent Director, pursuant to Sections 149, 152 and 161 and other relevant provisions of the Companies Act, 2013 and Rules made there under(including any statutory modification(s) or reenactment(s) thereof, for the time being in force), Articles of Association of the Company, approvals and recommendations of the nomination and remuneration committee, and that of the Board, be and is hereby appointed as an Independent Director, not liable to retire by rotation, for a period up to 5years from the date of his Appointment (i.e. 29.05.2024)."

"RESOLVED FURTHER THAT the Board be and is hereby authorized to delegate all or any of the powers to any committee of directors with power to further delegate to any other officer(s) / authorized representative(s) of the Company to do all acts, deeds and things and take all such steps as may be necessary, proper or expedient to give effect to this resolution." (Annexure – B)

MR. PIYUSH I. TAMBOLI

Chairman & Managing Director

DIN : 00146033 Place : Bhavnagar Date : 29th May, 2024

Notes:

- Explanatory Statement setting out the material facts concerning each item of Special Businesses to be transacted at the General Meeting pursuant to Section 102 of the Companies Act, 2013, is annexed hereto and forms part of the Notice.
- Information on all the Directors proposed to be appointed/re-appointed at the Meeting as required under Regulation 36 (3) of the SEBI (Listing Obligations and Disclosure Requirements) Regulations, 2015 and secretarial standard-2 are provided in the Annexure - A to this Notice.
- 3. In compliance with the MCA General Circular No. 2/2024 dated 5th May, 2024 and SEBI CIRCULAR No. SEBI/HO/CFD/CMD2/CIR/P/2024/62 dated 13th May, 2024, Notice of the AGM along with the Annual Report 2023-24 is being sent only through electronic mode to those Members whose email addresses are registered with the Company/Depositories. Members may note that the Notice calling AGM along with the explanatory statement and Annual Report 2023-24 are available on the website of the Company at www.ipcl.in and on the websites of Bombay Stock Exchange Limited (BSE), and on the website of National Securities Depository Limited (NSDL) i.e. www.evoting.nsdl.com (the Authorised agency for providing voting through electronic means). Company's web-link on the above will also be provided in advertisement being published in newspapers.
- 4. The members who have not yet registered their email ids with the Company may contact Company, on investor1@ipcl.in for registering their e-mail ids.
- 5. If there is any change in the e-mail ID already registered with the Company, members are requested to immediately notify such change to the Company or its RTA in respect of shares held in physical form and to DPs in respect of shares held in electronic form.
- 6. The Board of Directors has appointed Mr. Devesh Mehta proprietor of Devesh Mehta & Association. (Practicing Company Secretaries) as the Scrutinizer for the purpose of scrutinizing the remote e- voting

and e- voting system provide in the Meeting in a fair and transparent manner.

- 7. The facility for voting through ballot paper shall be made available at the AGM and the members attending the meeting who have not cast their vote by remote e-voting shall be able to exercise their right at the meeting through ballot paper. The members who have cast their vote by remote e-voting prior to the AGM may also attend the AGM but shall not be entitled to cast their vote again. In the event a member casts his votes through both the processes, the votes in the electronic system would be considered and the ballot vote would be ignored.
- 8. A member entitled to attend and vote at the AGM is entitled to appoint a Proxy to attend and vote instead of himself/herself and the Proxy need not be a member of the Company. The proxy form duly completed and signed should be lodged with the Company at its Registered Office at least 48 hours before the time of the AGM. A person can act as a proxy on behalf of Members not exceeding fifty in number and holding in the aggregate not more than ten percent of the total share capital of the Company carrying voting rights. A Member holding more than ten percent of the total share capital of the Company carrying voting rights may appoint a single person as a proxy and such person shall not act as proxy for any other person or shareholder.
- 9. Voting rights of the members (for voting through remote e-voting or postal ballot system provide in the Meeting itself shall be in proportion to shares of the paid-up equity share capital of the Company as on the cut-off date 22nd August 2024. A person, whose name is recorded in the Register of Members or in the Register of Beneficial owners (as at the end of the business hours) maintained by the depositories as on the cut-off date shall only be entitled to avail the facility of remote e-voting or e-voting system provided in the Meeting.
- 10. The Register of Members of the Company will remain closed from 23rd August, 2024 to 29th August, 2024 (both days inclusive) for determining the name of members eligible for dividend on equity

shares, if declared at the Meeting and the dividend if declared will be credited within one month from date of declaration to those members whose name shall appear on the Register of Members of the Company on cutoff date i.e 22nd August 2024. In respect of shares held in electronic form, the dividend will be paid to members whose names are furnished by RTA as beneficial owner as on that date. As mentioned in the preceding note, in case of nonavailability or non-updating of bank account details of the shareholders, the Company shall ensure payment of dividend to such member post normalization of postal services in the Country vide dispatch of dividend warrant/ cheque, as the case may be.

- 11. The Register of Directors and Key Managerial Personnel and their shareholding maintained under Section 170 of the Companies Act, 2013 and the Register of Contracts and Arrangements in which Directors are interested maintained under Section 189 of the Companies Act, 2013 shall be made available only in electronic form for inspection during the Meeting.
- 12. All other relevant documents referred to in the accompanying notice/explanatory statement shall be made open for inspection by the members only in electronic form at the Meeting & on all working days, except Saturdays from 11:00 a.m. to 1:00 p.m. up to the date of the ensuing Meeting which can be accessed at registered office of the Company.
- **13.** The Notice for this Meeting along with requisite documents and the Annual Report for the financial year ended 2023-2024 shall also be available on the Company's website at www.ipcl.in.
- **14.** The results of remote e-voting and e- voting system provided in the Meeting shall be aggregated and declared on or after the Meeting of the Company by the Chairman or by any other person duly authorized in this regard.
- **15.** The results declared along with the report of the scrutinizer shall be placed on the Company's website at www.ipcl.in and on the website of NSDL immediately after the result is declared by the

Chairman and simultaneously communicated to the Stock Exchanges (BSE).

- 16. Members are requested to contact the Company's Registrar & Share Transfer Agent, for reply to their queries/ redressal of complaints, if any, or contact Company at Email: investor1@ipcl.in.
- 17. The Securities and Exchange Board of India (SEBI) has mandated the submission of Permanent Account Number (PAN) by every participant in securities market. Members holding shares in electronic form are therefore requested to submit their PAN to their Depository Participants (DPs) with whom they are maintaining their demat accounts. Members holding shares in physical form can submit their PAN details to RTA or the Company.
- 18. SEBI vide its Notification No. SEBI/LAD-NRO/GN/2018/24 dated 8th June, 2018 & Notification No. SEBI/LAD-NRO/GN/2018/49 dated 30th November, 2018 amended Regulation 40 of SEBI (Listing Obligations and Disclosure Requirements) Regulations, 2015, which provides that from 1st April, 2019 transfer of securities would not be processed unless the securities are held in the dematerialized form with a depository.

In view of the same, now the shares cannot be transferred in the physical mode. Members holding shares in physical form are therefore requested to dematerialize their holdings immediately. However, members can continue to make request for transmission or transposition of securities held in physical form.

- **19.** Non-Resident Indian Members are requested to inform RTA, immediately on:
 - (a) Change in their residential status on return to India for permanent settlement;
 - (b) Particulars of their bank account maintained in India with complete name, branch, account type, account number and address of the bank with PIN Code number, if not furnished earlier.
- 20. Corporate Members are requested to send a scanned copy (in PDF / JPG format) of the Board Resolution authorizing their representatives to

attend the AGM, pursuant to Section 113 of the Act, through e-mail at investor1@ipcl.in.

- 21. Voting rights will be reckoned on the paid-up value of shares registered in the name of the Members on 22nd August, 2024 (cut-off date). Only those Members whose names are recorded in the Register of Members of the Company or in the Register of Beneficial Owners maintained by the Depositories as on the cut-off date will be entitled to cast their votes by remote e-voting or e-voting during the AGM. A person who is not a Member on the cut-off date should accordingly treat this Notice as for information purposes only.
- 22. The facility for voting through ballot paper shall be made available at the AGM and the members attending the meeting who have not cast their vote by remote e-voting shall be able to exercise their right at the meeting through ballot paper. The members who have cast their vote by remote e-

voting prior to the AGM may also attend the AGM but shall not be entitled to cast their vote again. In the event a member casts his votes through both the processes, the votes in the electronic system would be considered and the ballot vote would be ignored.

23. THE INSTRUCTIONS FOR MEMBERS FOR REMOTE E-VOTINGARE ASUNDER:-

The remote e-voting period begins on Monday, 26th August, 2024 at 9:00 A.M. and ends on Wednesday, 28th August, 2024 at 5:00 P.M. The remote e-voting module shall be disabled by NSDL for voting thereafter. The Members, whose names appear in the Register of Members / Beneficial Owners as on the record date (cut-off date) i.e. Thursday, 22nd August, 2024, may cast their vote electronically. The voting right of shareholders shall be in proportion to their share in the paid-up equity share capital of the Company as on the cut-off date, being Thursday, 22nd August, 2024

The way to vote electronically on NSDL e-Voting system consists of "Two Steps" which are mentioned below:

A) Login method for e-Voting and joining virtual meeting for Individual shareholders holding securities in demat mode

In terms of SEBI circular dated December 9, 2020 on e-Voting facility provided by Listed Companies, Individual shareholders holding securities in demat mode are allowed to vote through their demat account maintained with Depositories and Depository Participants. Shareholders are advised to update their mobile number and email Id in their demat accounts in order to access e-Voting facility.

Login method for Individual shareholders holding securities in demat mode is given below:

TYPE OF SHAREHOLDERS	LOGIN METHOD
Individual Shareholders holding securities in demat mode with NSDL.	1. If you are already registered for NSDL IDeAS facility, please visit the e-Services website of NSDL. Open web browser by typing the following URL: https://eservices.nsdl.com/ either on a Personal Computer or on a mobile. Once the home page of e-Services is launched, click on the "Beneficial Owner" icon under "Login" which is available under "IDeAS" section. A new screen will open. You will have to enter your User ID and Password. After successful authentication, you will be able to see e-Voting services. Click on "Access to e-Voting" under e-Voting services and you will be able to see e-Voting page. Click on options available against Company name or e-Voting service provider NSDL and you will be redirected to NSDL e-Voting website for casting your vote during the remote e-Voting period or joining virtual meeting & voting during the meeting.
	 If the user is not registered for IDeAS e-Services, option to register is available at https://eservices.nsdl.com. Select "Register Online for IDeAS" Portal or click at https://eservices.nsdl.com/SecureWeb/IdeasDirectReg.jsp

	3. Visit the e-Voting website of NSDL. Open web browser by typing the following URL: https://www.evoting.nsdl.com/ either on a Personal Computer or on a mobile. Once the home page of e-Voting system is launched, click on the icon "Login" which is available under 'Shareholder/Member' section. A new screen will open. You will have to enter your User ID (i.e. your sixteen digits demat account number held with NSDL), Password/OTP and a Verification Code as shown on the screen. After successful authentication, you will be redirected to NSDL Depository site wherein you can see e-Voting page. Click on options available against Company name or e-Voting service provider-NSDL and you will be redirected to e-Voting website of NSDL for casting your vote during the remote e-Voting period or joining virtual meeting & voting during the meeting.	
Individual Shareholders holding securities in demat mode with CDSL	 Existing users who have opted for Easi / Easiest, they can login through their user id and password. Option will be made available to reach e-Voting page without any further authentication. The URL for users to login to Easi / Easiest are https://web.cdslindia.com/myeasi/home/login or www.cdslindia.com and click on New System Myeasi. 	
	 After successful login of Easi/Easiest the user will be also able to see the E Voting Menu. The Menu will have links of e-Voting service provider i.e. NSDL. Click on NSDL to cast your vote. 	
	 If the user is not registered for Easi/Easiest, option to register is available at https://web.cdslindia.com/myeasi/Registration/EasiRegistration. 	
	4. Alternatively, the user can directly access e-Voting page by providing demat Account Number and PAN No. from a link in www.cdslindia.com home page. The system will authenticate the user by sending OTP on registered Mobile & Email as recorded in the demat Account. After successful authentication, user will be provided links for the respective ESP i.e. NSDL where the e-Voting is in progress.	
Individual Shareholders (holding securities in demat mode) login through their depository participants	You can also login using the login credentials of your demat account through your Depositor Participant registered with NSDL/CDSL for e-Voting facility. Once login, you will be able to see e-Voting option. Once you click on e-Voting option, you will be redirected to NSDL/CDS Depository site after successful authentication, wherein you can see e-Voting feature. Click of options available against Company name or e-Voting service provider-NSDL and you will be redirected to e-Voting website of NSDL for casting your vote during the remote e-Voting period or joining virtual meeting & voting during the meeting.	

Important note: Members who are unable to retrieve User ID/ Password are advised to use Forget User ID and Forget Password option available at above mentioned website.

Helpdesk for Individual Shareholders holding securities in demat mode for any technical issues related to login through Depository i.e. NSDL and CDSL.

Login type	Helpdesk details
Individual Shareholders holding securities in demat mode with NSDL	Members facing any technical issue in login can contact NSDL helpdesk by sending a request at evoting@nsdl.co.in or call at toll free no.: 1800 1020 990 and 1800 22 44 30
Individual Shareholders holding securities in demat mode with CDSL	Members facing any technical issue in login can contact CDSL helpdesk by sending a request at helpdesk.evoting@cdslindia.com or contact at 022- 23058738 or 022-23058542-43.

Notice

- B) Login Method for shareholders other than Individual shareholders holding securities in demat mode and shareholders holding securities in physical mode.
 - 1. Visit the e-Voting website of NSDL. Open web browser by typing the following URL: https://www.evoting.nsdl.com/either on a Personal Computer or on a mobile.
 - 2. Once the home page of e-Voting system is launched, click on the icon "Login" which is available under 'Shareholders' section.
 - 3. A new screen will open. You will have to enter your User ID, your Password and a Verification Code as shown on the screen.

Alternatively, if you are registered for NSDL eservices i.e. IDEAS, you can log-in at https://eservices.nsdl.com/ with your existing IDEAS login. Once you log-in to NSDL eservices after using your log-in credentials, click on e-Voting and you can proceed to Step 2 i.e. Cast your vote electronically.

4. Your User ID details are given below :

Manner of holding shares i.e. Demat (NSDL or CDSL) or Physical	Your User ID is:
a) For Members who hold shares in demat account with NSDL.	8 Character DP ID followed by 8 Digit Client ID For example if your DP ID is IN300*** and Client ID is 12***** then your user ID is IN300***12*****.
b) For Members who hold shares in demat account with CDSL.	16 Digit Beneficiary ID For example if your Beneficiary ID is 12************************************
c) For Members holding shares in Physical Form.	EVEN Number followed by Folio Number registered with the company For example if folio number is 001*** and EVEN is 101456 then user ID is 101456001***

- 5. Your password details are given below:
 - a) If you are already registered for e-Voting, then you can user your existing password to login and cast your vote.
 - b) If you are using NSDL e-Voting system for the first time, you will need to retrieve the 'initial password' which was communicated to you. Once you retrieve your 'initial password', you need to enter the 'initial password' and the system will force you to change your password.
 - c) How to retrieve your 'initial password'?
 - i. If your email ID is registered in your demat account or with the Company, your 'initial password' is communicated to you on your email ID. Trace the email sent to you from NSDL from your mailbox. Open the email and open the attachment i.e. a .pdf file. Open the .pdf file.

The password to open the .pdf file is your 8 digit client ID for NSDL account, last 8 digits of client ID for CDSL account or folio number for shares held in physical form. The .pdf file contains your 'User ID' and your 'initial password'.

- ii. If your email ID is not registered, please follow steps mentioned below in process for those shareholders whose email ids are not registered.
- 6. If you are unable to retrieve or have not received the "Initial password" or have forgotten your password:
 - a) Click on "Forgot User Details/Password?" (If you are holding shares in your demat account with NSDL or CDSL) option available on www.evoting.nsdl.com.

b) Physical User Reset Password?

(If you are holding shares in physical mode) option available on www.evoting.nsdl.com.

- c) If you are still unable to get the password by aforesaid two options, you can send a request at evoting@nsdl.co.in mentioning your demat account number/folio number, your PAN, your name and your registered address.
- d) Members can also use the OTP (One Time Password) based login for casting the votes on the e-Voting system of NSDL.
- 7. After entering your password, tick on Agree to "Terms and Conditions" by selecting on the check box.
- 8. Now, you will have to click on "Login" button.
- 9. After you click on the "Login" button, Home page of e-Voting will open.

Step 2: Cast your vote electronically on NSDL e-Voting system.

How to cast your vote electronically on NSDL e-Voting system?

- 1. After successful login at Step 1, you will be able to see all the Companies "EVEN" in which you are holding shares and whose voting cycle and General Meeting is in active status.
- 2. Select "EVEN" of Company for which you wish to cast your vote during the remote e-Voting period.
- 3. Now you are ready for e-Voting as the Voting page opens.
- 4. Cast your vote by selecting appropriate options i.e. assent or dissent, verify/modify the number of shares for which you wish to cast your vote and click on "Submit" and also "Confirm" when prompted.
- 5. Upon confirmation, the message "Vote cast successfully" will be displayed.
- 6. You can also take the printout of the votes cast by you by clicking on the print option on the confirmation page.
- 7. Once you confirm your vote on the resolution, you will not be allowed to modify your vote.

IEPF RELATED INFORMATION:

- 24. The Company has transferred the unpaid or unclaimed dividends declared up to financial years 2015-16, from time to time, to the Investor Education and Protection Fund ("IEPF") established by the Central Government. Details of dividends so far transferred to the IEPF Authority are available on the website of IEPF Authority and the same can be accessed through the link: www.iepf.gov.in.
- 25. The details of unpaid and unclaimed dividends lying with the Company as on March 31, 2024 are uploaded on the website of the Company and can be accessed through the link https://www.ipcl.in/ Details of unpaid and unclaimed dividends up to March 31, 2023 are also uploaded on the website of the IEPF Authority and can be accessed through the link: www.iepf.gov.in.

Adhering to the various requirements set out in the Investor Education and Protection Fund Authority (Accounting, Audit, Transfer and Refund) Rules, 2016, as amended, the Company has, during financial year 2023-24, transferred to the IEPF Authority all shares in respect of which dividend had remained unpaid or unclaimed for seven consecutive years or more. Details of shares so far transferred to the IEPF Authority are available on the website of the Company and the same can be accessed through the link: https://www.ipcl.in

The concerned members/investors are advised to read Company's Shareholders' Reference at web link https://www.ipcl.in/ or visit the web link of the IEPF Authority http://iepf.gov.in/IEPF/refund.html,for detailed procedure to lodge the claim with the IEPF Authority.

Due Dates for transfer to IEPF, of the unclaimed/unpaid dividends form the financial year 2016-17 and thereafter, are as under:

F.Y.	Declaration Date	Due Date to Claim Unclaimed Amount	Due date for transfer of IEPF
2016-17	11.07.2017	14.08.2024	12.09.2024
2017-18	09.08.2018	12.09.2025	11.10.2025
2018-19	26.09.2019	30.10.2026	28.11.2026
2019-20	29.09.2020	02.11.2027	01.12.2027
2020-21	04.08.2021	07.09.2028	06.10.2028
2021-22	29.09.2022	01.11.2029	01.12.2029
2022-23	21.09.2023	25.10.2023	24.11.2030

Pursuant to the Finance Act, 2020, dividend income is taxable in the hands of the Members with effect from 1st April, 2020 and the Company is required to deduct TDS from dividend paid to the Members as per the rates prescribed under the Income Tax Act, 1961 ('the IT Act'). No tax will be deducted on payment of dividend to the resident individual shareholders if the total dividend paid does not exceed RS. 5,000/- The withholding tax rate would vary depending on the residential status of the shareholder and documents registered with the Company. In general, to enable compliance with the TDS requirements, Members are requested to complete and/or update their Residential Status, PAN, Category as per the IT Act with their Depository Participants ('DPs') and in case the shares are held in physical form, with the Company by sending documents through e-mail to RTA. For the detailed process, please click here: 'Communication for deduction of Tax on Dividend'. Updating of mandate for receiving dividends directly in bank account through Electronic Clearing System or any other means in a timely manner:

Shares held in physical form:

Members are requested to send a hard copy of the following details/ documents to RTA at mcsstaahmd@gmail.com or through courier at MCS SHARE TRANSFER AGENT LIMITED at 101, SHATDAL COMPLEX, OPP: BATA SHOW ROOM, ASHRAM ROAD, AHMEDABAD-380009, GUJARAT.

- A signed request letter mentioning their name, folio number, complete address and following details relating to bank account in which the dividend is to be received:
- i. Name and Branch of Bank and Bank Account type;
- ii. Bank Account Number and Type allotted by the Bank after implementation of Core Banking Solutions;
- iii. 11 digit IFSC Code.
- b) Cancelled cheque in original bearing the name of the Member or first holder, in case shares are held jointly;
- c) Self-attested copy of the PAN Card
- d) Self-attested copy of any one of the following document (Aadhar Card, Driving License, Election Card, Passport) in support of the address of the Member as registered with the Company.

NOTES:

- i. The Company will issue soft copy of the TDS certificate to its shareholders through email registered with the Company post payment of the dividend. Shareholders will be able to download the TDS certificate from the Income Tax Department's website https://incometaxindiaefiling.gov.in (refer to Form 26AS).
- ii. The aforesaid documents such as Form 15G/ 15H, documents under section 196, 197A, FPI Registration Certificate, Tax Residency Certificate, Lower Tax certificate etc. can be sent to Company at investor@ipcl.in to determine the appropriate TDS / withholding tax rate applicable. Any communication on the tax determination/deduction received after date of declaration of dividend shall not be considered.
- iii. Application of TDS rate is subject to necessary verification by the Company of the shareholder details as available in Register of Members as on the Record Date, and other documents available with the Company.
- iv. In case TDS is deducted at a higher rate, an option is still available with the shareholder to file the return of income and claim an appropriate refund. In the event of any income tax demand (including interest, penalty, etc.) arising from any misrepresentation, inaccuracy or omission of information provided by the Member/s, such Member/s will be re Company and also, provide the Company with all information / documents and co-operation in any appellate proceedings.
- v. This Communication is not exhaustive and does not purport to be a complete analysis or listing of all potential tax consequences in the matter of dividend payment. Shareholders should consult their tax advisors for requisite action to be taken by them.

BY ORDER OF BOARD OF DIRECTORS FOR INVESTMENT & PRECISION CASTINGS LIMITED

MR. PIYUSH TAMBOLI

Chairman & Managing Director DIN : 00146033 Date : 29.05.2024 Place : Bhavnagar

Annexure -A to the Notice DETAILS OF THE DIRECTORS SEEKING APPOINTMENT/RE-APPOINTMENT AT THE FORTHCOMING ANNUAL GENERAL MEETING

(Pursuant to Regulation 36(3) of the SEBI (Listing Obligations and Disclosure Requirements) Regulations, 2015 and Secretarial Standard 2 on General Meetings)

INFORMATION ABOUT THE APPOINTEES:

NAME OF DIRECTOR	Mrs. Vishakha Piyushbhai Tamboli
DATE OF BIRTH	23.06.1968
DATE OF FIRST APPOINTMENT ON BOARD	09/05/2013
QUALIFICATION	Engineer (B.E Civil)
DESIGNATION	Non Independent Non Executive Director
	Companies Directors, Partners, as noted below;
CHAIRMAN/DIRECTOR OF OTHER COMPANIES	MECHE PVT LTD
	TAMBOLI FOUNDRY AND SERVICES PVT LTD
EXPERIENCE	30 years
CHAIRMAN/MEMBER OF COMMITTEES OF BOARD OF	3 Committees
COMPANY OF WHICH HE/SHE IS A DIRECTOR	
NO. OF SHARES HELD	333206
	The remuneration (i.e. sitting fees for attending meetings) of
COMPARATIVE REMUNERATION PROFILE WITH RESPECT TO	the appointee is fully justifiable and comparable to that
INDUSTRIES, SIZE OF THE COMPANY, PROFILE OF THE	prevailing in the industry, keeping in view the profile and the
PERSON AND POSITION	position and enriches knowledge and vast experience of the
	appointee.

By order of board of directors For INVESTMENT & PRECISION CASTINGS LIMITE Sd/-

Mr. Piyush Tamboli Chairman & Managing Director DIN - 00146033 Place - Bhavnagar Date - 29.05.2024

Annexure -B to the Notice

DETAILS OF THE DIRECTORS SEEKING APPOINTMENT/RE-APPOINTMENT AT THE FORTHCOMING ANNUAL GENERAL MEETING

(Pursuant to Regulation 36(3) of the SEBI (Listing Obligations and Disclosure Requirements) Regulations, 2015 and Secretarial Standard 2 on General Meetings)

INFORMATION ABOUT THE APPOINTEES:

NAME OF DIRECTOR	Mrs. Ashwini Rajiv Doshi
DATE OF BIRTH	10.10.1970
DATE OF FIRST APPOINTMENT ON BOARD	29.05.2024
QUALIFICATION	MBA
DESIGNATION	Independent Non Executive Director
CHAIRMAN/DIRECTOR OF OTHER COMPANIES	NIL
EXPERIENCE	10 Years
CHAIRMAN/MEMBER OF COMMITTEES OF BOARD OF	3 Committees
COMPANY OF WHICH HE/SHE IS A DIRECTOR	
NO. OF SHARES HELD	0
COMPARATIVE REMUNERATION PROFILE WITH RESPECT TO INDUSTRIES, SIZE OF THE COMPANY, PROFILE OF THE PERSON AND POSITION	The remuneration (i.e. sitting fees for attending meetings) of the appointee is fully justifiable and comparable to that prevailing in the industry, keeping in view the profile and the position and enriches knowledge and vast experience of the appointee.

By order of board of directors For INVESTMENT & PRECISION CASTINGS LIMITE Sd/-Mr. Piyush Tamboli

Chairman & Managing Director DIN - 00146033 Place - Bhavnagar Date - 29.05.2024

EXPLANATORY STATEMENT

(Pursuant to Section 102(2) of the Companies Act, 2013)

As required by Section 102 of the Companies Act, 2013, the following Explanatory Statement sets out material facts relating to the Special Businesses mentioned in the accompanying Notice.

Item No. 4. Appointment of Mrs. Ashwini Doshi (DIN: 03203985) as an Independent Director.

In terms of the provisions of Section 161 of the Companies Act, 2013 (the Act), read with the Articles of

Association of the Company, the Board of Directors has, upon the recommendations of Nomination & Remuneration Committee, appointed Mrs. Ashwini Doshi (DIN: 03203985) as Additional Director (Independent Category) effective May 29, 2024 on the Board of the Company. She holds the office of Director up to the date of this AGM. Pursuant to the said Committee's recommendations, the Board has also recommended her appointment to the Members as Independent Director for a term of five (5) consecutive years up to May 29, 2029.

As required under Section 160 of the Act, the Notice proposing the candidature of Mrs. Ashwini Doshi (DIN: 03203985) has been received from a Member of the Company.

The Company has received from Mrs. Ashwini Doshi (DIN: 03203985) (i) Consent in writing to act as a Director pursuant to Section 152(5) of the Act, read with Rule 8 of the Companies (Appointment & Qualification of Directors) Rules, 2014 (the Rules); (ii) intimation in terms of Section 164(2) of the Act, read with Rule 14(1) of the Rules, to the effect that she is not disqualified from being appointed as Director; and (iii) a declaration to the effect that she meets with the criteria of independence as provided in Section 149(6) of the Act and Regulation16(1)(b) of SEBI (Listing Obligations and Disclosure Requirements) Regulations, 2015 as amended.

Mrs. Ashwini Doshi (DIN: 03203985) is not immediate relative to any of the Directors or Key Managerial Personnel of the Company in terms of Section 2(77) of the Act. Except .Mrs. Ashwini Doshi (DIN: 03203985), none of the Directors / Key Managerial Personnel of the Company and their relative(s) is / are, in any way, concerned or interested, financially or otherwise, in the said resolution of appointment. This Explanatory Statement may also be regarded as disclosure under Regulation 36 (3) of Listing Regulations.

BY ORDER OF BOARD OF DIRECTORS

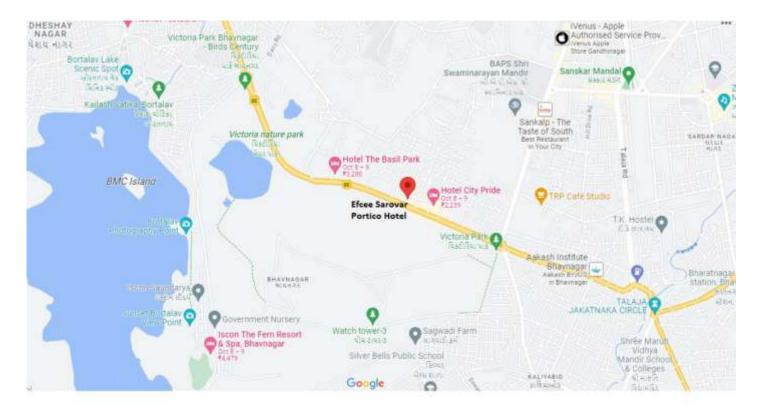
FOR INVESTMENT & PRECISION CASTINGS LIMITED

MR. PIYUSH I. TAMBOLI

Chairman & Managing Director DIN : 00146033 Place : Bhavnagar Date : 29.05.2024

ROUTE MAP TO THE VENUE OF THE ANNUAL GENERAL MEETING: Venue of AGM

Efcee Sarovar Portico Hotel, Iscon Mega City, Opp. Victoria Park, Bhavnagar, Gujarat 364002 Land Mark: Opposite 'Victoria Garden'



BOARD'S REPORT 2023-2024

Dear Members,

The Directors have pleasure in presenting their **49**th Annual Report and Standalone & consolidated Audited Financial Statements for the year ended 31st March, 2024.

. .

1. FINANCIAL MATTERS :

			(Rs. in Lacs)
No.	PARTICULARS	2023-24	2022-23
1	Total Income	17207.53	17057.15
2	Profit Before	1929.45	1514.81
	Depreciation & Tax		
	(PBDT)		
3	Less : Depreciation	782.11	739.26
4	Less : Tax (All)	368.27	219.47
5	Profit After Taxes	779.06	556.08
	(PAT)		

2. STATE OF COMPANY'S AFFAIRS :

The total income for the financial year under review was **Rs.17207.53 Lacs** as against **Rs.17057.15 Lacs** for the previous year, which is increase by **Rs. 150 Lacs** in revenue as compare to previous years. The profit before tax for the financial year under review is **Rs.1929.45 Lacs**, as against **Rs.1514.81 Lacs** for the previous year. The profit after tax for the financial year review was **Rs. 368.27 Lacs**, as against **Rs.219.47 Lacs** for the previous year. There are no material changes and commitments which affect the financial position of the Company as on the date of this report since March 31, 2024.There was no change in the nature of the business during the year under review.

3. RESEARCH & DEVELOPMENT:

Product Development and Process Improvements actively continued during the year.

4. WIND POWER PROJECT:

The Company's two Wind Turbine Generators are operating satisfactorily.

5. DIVIDENDS:

The Directors have recommended payment of dividend of **Rs. 1/-** (i.e. 10%) per share for 50,00,000 equity shares with a face value of Rs.10/- per share each subject to approval of the members at this Annual General Meeting.

The Dividend payment is based upon the parameters

mentioned in the Dividend Distribution Policy approved by the Board of Directors of the Company which is in line with regulation 43 of the SEBI (Listing Obligations & Disclosure Requirements) Regulations, 2015 ('SEBI LODR Regulations').

6. SHARE CAPITAL OF COMPANY:

There was no change in the share capital during the year under review.

7. SUBSIDIARY COMPANY & INFORMATION ABOUT THE FINANCIAL PERFORMANCE/FINANCIAL POSITION OF THE SUBSIDIARY:

Company has only one Subsidiary Company I&PCL Vacuum Castings limited. The summary information on the balance sheet of the subsidiary company is given in this annual report in **Annexure -2 -AOC-1**

8. DIRECTORS'RESPONSIBILITY STATEMENT :

Your Directors confirm that,

- In the preparation of the annual accounts, the applicable accounting standards have been followed along with proper explanation relating to material departures;
- II. The directors have selected such accounting policies and applied them consistently and made judgments and estimates that are reasonable and prudent so as to give a true and fair view of the state of affairs of the Company at the end of the financial year ended 31st March 2024 and of the profit of the Company for that period;
- III. The directors have taken proper and sufficient care for the maintenance of adequate accounting records in accordance with the provisions of the Companies Act 2013 for safeguarding the assets of the Company and for preventing and detecting fraud and irregularities;
- IV. The directors have prepared the annual accounts on a going concern basis;
- V. The Board has laid down internal financial control to be followed by the Company and that such internal financial controls are adequate and are operating effectively; and the directors have devised proper systems to ensure compliance with the provisions of all applicable laws and that such systems are adequate and operating effectively.

9. DEPOSIT:

The Company has not accepted deposits from the public falling within the ambit of Section 73 of the Companies Act, 2013. The Company does not have any unclaimed deposits as of date. Pursuant to the Ministry of Corporate Affairs (MCA) notification amending the Companies (Acceptance of Deposits) Rules, 2014, the Company has filed with the Registrar of Companies (ROC) the requisite returns for outstanding receipt of money/loan by the Company, which is not considered as deposits.

10. DETAILS OF DIRECTORS OR KMP WHO WERE APPOINTED OR HAVE RESIGNED/RETIRED DURING THE YEAR.

Mr. Jatan Girish shah was appointed as additional independent director as on 30.01.2024 & has been regularized as Non Executive independent Director at EGM held as on 04.04.2024.

Mr. Vimal Ambani had completed his 5 year team & resigned as on 30.01.2024

Mrs. Ashwini Doshi has been appointed as additional independent director as on 29.05.2024 & will regularize in this Annual General meeting held, Subjected to approval by Shareholders.

EVENTS OCCURRING AFTER BALANCE SHEET DATE – CHANGE IN DIRECTORS/KMP:

The Details of appointment/re-appointment of the Director: Mrs. Vishakha P. Tamboli (DIN 06600319) retires by rotation, as required by the Companies Act, and she being eligible offers herself for her re-appointment.

Necessary resolutions relating to Directors who are seeking appointment/reappointment are included in The Notice of Annual General Meeting. The elegant details of the said Directors are given in the Notes/Annexure to the Notice of the Annual General Meeting.

11. BOARD COMMITTEE & DETAILS OF BOARD MEETING HELD DURING THE YEAR:

The Company has constituted the following Committees of the Board of Directors:

- Audit Committee;
- Stakeholders Relationship Committee;
- Nomination and Remuneration Committee;
- Corporate Social Responsibility Committee;
- Interdependent Directors Comittee

The Corporate Governance Report in annexure – A contains the details of the composition of each of the above Committees, their respective role and responsibilities and details of Board Meeting held during the financial year 2023-2024.

12. PERFORMANCE EVALUATION OF THE BOARD, ITS COMMITTEES, DIRECTORS AND CHAIRMAN:

The Nomination & Remuneration Committee and the Board have laid down the manner in which formal annual evaluation of the performance of the Board, committees, individual directors and the Chairman has to be made. All Directors responded through a structured questionnaire giving feedback about Performance of the Board, its Committees individual directors and the Chairman.

The Board Performance Evaluation inputs, including areas of improvement, for the Directors, Board processes and related issues for enhanced Board effectiveness were discussed in the meeting of the Independent Directors held on 30.01.2024 and in the subsequent meeting of Nomination and Remuneration Committee and the Board. Most of the suggestions from the Board Evaluation exercise of FY 2023-24 have been suitably implemented such as considering qualitative criteria for performance evaluation exercise.

13. POLICY ON DIRECTORS' APPOINTMENT AND REMUNERATION AND OTHER DETAILS & PARTICULARS OF EMPLOYEES AND REMUNE-RATION.

The Company's policy on Directors' Appointment and Remuneration and other matters provided in Section 178(3) of the Act has been stated in the Corporate governance Report, which forms part of the Board's Report. The statement of particulars of employees pursuant to Rule 5(2) of the Companies (Appointment and Remuneration of Managerial Personnel) Rules, 2014 forms part of this Annual Report. However, pursuant to proviso to Section 136 (1) of the Companies Act, 2013, the report and accounts are being sent to members excluding this statement of particulars of employees.

This statement is available for inspection by the Members at registered office of the Company during business hours on working days up to the date of the ensuing Annual General Meeting. Further, any member interested in obtaining a copy of this statement, may write to Company Secretary at investor1@ipcl.in

14. ADEQUACY OF INTERNAL FINANCIAL CONTROL:

The Company has designed and implemented a process driven framework for Internal Financial Controls ("IFC") within the meaning of the explanation to Section 134(5) (e) of the Companies Act, 2013. For the year ended 31st March 2024, the Board is of the opinion that the Company has sound IFC commensurate with the nature and size of its business operations and operating effectively and no material weakness exists. The Company has a process in place to continuously monitor the same and identify gaps, if any, and implement new and/or improved controls wherever the effect of such gaps would have a material effect on the Company's operations.

15. HUMAN RESOURCES :

The year under review saw, progress in people practices, as the Company continued on its journey of excellence in people management policies and processes, as your company considers its employees as most valuable assets of the company, and it is known that, without good employees, even the best of companies, ideas and growth will fail, hence for continues development of the same, company on frequent intervals organizes various training program for earning latest developments and skills. Improving employees efficiency and performance has always been top priority for the company, as its the "human assets" are the prime facie assets of the company, results of which adds to the valuable goodwill of the company, as your company is made up of, all skilled and professionally devoted employees, who work hard always for the company. The Company also aims to align human resource practices with its business goals. The performance management system enables a holistic approach to the issue of managing performance and does not limit to only an appraisal.

16. AUDITORS & AUDITS

1) Statutory Auditors:

Park & Company, Chartered Accountant, (Bhavnagar), a firm of Chartered Accountants were appointed at the Statutory Auditors of the Company for second term of 5 (five) consecutive years to hold office from the conclusion of the 47th Annual General Meeting until the conclusion of the 52nd Annual General Meeting. The Company has received their eligibility certificate subject to Section 139 and 141 of the Act and Rules made there under. Section 139(1) related to ratification has been done away with vide notification dated May 07, 2018 issued by the Ministry of Corporate Affairs. There are no qualifications, reservations or adverse remarks or disclaimers made by Park & Company, Chartered Accountant, (Bhavnagar) statutory auditors of the company.

2) Secretarial Auditors:

The Board of Directors of the Company have appointed Mr. Devesh Mehta Proprietor of M/s Devesh Mehta & Associates Practicing Company Secretaries, Bhavnagar, to conduct the Secretarial Audit and his Report on Company's Secretarial Audit is appended to this Report as Annexure -1

3) Cost Auditors:

The Board of Directors of the Company, on recommendation of Audit Committee, appointed M/s Sanjay Borad & Associates., Cost Accountants (FRN : 102408) as Cost Auditors of the Company for the financial year 2024–25 at a fee of Rs. 65,000 (Rupees sixty five Thousand only) including all to the ratification by the members of company at 48th Annual General Meeting of company In pursuant to Section 148 of the Companies Act. The cost audit report would be filed with the Central Government within prescribed timelines

17. AUDIT COMMITTEE

All details regarding Audit Committee of the Company is in given in Annexure- A Corporate Governance Report forming part of this report.

18. NOMINATION AND REMUNERATION POLICY OF DIRECTORS :

Terms and Reference including Scope of Nomination and Remuneration Committee and details of Policy laid down by the Nomination and Remuneration Committee for remuneration of Directors, Key Managerial Persons(KMP) and other employees and the criteria formulated by the committee are mentioned in Annexure A Corporate Governance report as required under Section 178 of Companies Act, 2013.The information relating to remuneration of the Directors as required under the provisions of Section 197(12) of the Act is given in Annexure -5 to this report.

19. RISK MANAGEMENT :

The Management identifies the key risks for the Company, develop and implement the risk

mitigation plan, reviews and monitors the risks and corresponding mitigation plans on a regular basis and prioritize the risks, if required depending upon the effect on the business/reputation.

20. PARTICULARS OF LOANS GIVEN, INVESTMENTS MADE, GUARANTEES GIVEN AND SECURITIES PROVIDED:

The Company has disclosed the full particulars of the loans given, investments made or guarantees given or security provided as required under section 186 of the Companies Act, 2013, Regulation 34(3) and Schedule V of the SEBI LODR Regulations in Note forming part of the financial statement.

21. RELATED PARTY TRANSACTIONS :

All related party transactions entered into during the year were on arm's length basis and were in the ordinary course of business. There are no materially significant related party transactions made by the Company with promoters, directors, key managerial personnel or other designated persons which may have a potential conflict with the interest of the Company at large. Accordingly, the disclosure of related party transactions in Form AOC-2 is not applicable.

Prior omnibus approval of the Audit Committee is obtained for related party transactions which are repetitive in nature. The transactions entered into pursuant to the omnibus approval so granted are reviewed on a quarterly basis by the Audit Committee.

Detailed disclosure on related party transactions as per Ind AS-24 containing name of the related party and details of the transactions entered with such related party have been provided under Notes to financial statements. Disclosure on related party transactions on half year basis is also submitted to the stock exchanges.

The policy on related party transactions as approved by the Board is available on the website of the Company www.ipcl.in

22. CORPORATE SOCIAL RESPONSILIBITY POLICY :

In pursuant to the provisions of section 135 and schedule VII of the Companies Act, 2013, CSR Committee of the Board of Directors was formed to recommend (a) the policy on Corporate Social Responsibility (CSR) and (b) implementation of the CSR Projects or Programs to be undertaken by the Company as per CSR Policy for consideration and approval by the Board of Directors. All details related to CSR are provided in Annual CSR Report forming part of this report.

23. SEXUAL HARASSMENT POLICY :

The Company has in place a Zero tolerance Anti-Sexual Harassment Policy in line with The requirements of The Sexual Harassment of Women at Workplace (Prevention, Prohibition and Redressal) Act, 2013. The company has also formed Internal Complaint Committee. There were no case reported during the period, neither there is any case pending.

24. VIGIL MECHANISM / WHISTLEBLOWER POLICY :

The Company has established a Vigil Mechanism and Whistle Blower Policy for its Directors and employees. The said Policy has been communicated to the Directors and employees of the Company and also posted on the website of the Company.

25. SIGNIFICANT AND MATERIAL ORDERS PASSED BY THE REGULATORS :

During the year there were no orders passed by the regulators which affected the going concern of the Company's operation, present and future.

26. EXTRACT OF ANNUAL RETURN AS PER SECTION 92 (3) OF COMPANIES ACT 2013:

The details forming part of the extract of the Annual Return in Form No. MGT-9 (ANNEXURE 3) to this report and MGT- 7 is uploaded under Investor Zone on website of the Company – www.ipcl.in

27. DECLARATION FROM INDEPENDENT DIRECTORS :

The Company has received necessary declaration from each Independent Director of the Company under section 149(7) of the Companies Act, 2013thatthe Independent Director of the Company meet with the criteria of their Independence laid down in Section 149(6), and also under the Listing Regulations. The Independent Directors have complied with the Code for Independent Directors prescribed in Schedule IV to the Companies Act, 2013. The Independent Directors of the Company have registered themselves with the data bank maintained by Indian Institute of Corporate Affairs (IICA). In terms of Section 150 of the Act read with Rule 6(4) of the Companies (Appointment & Qualification of Directors) Rules, 2014, the Independent Directors are required to undertake online proficiency self-assessment test conducted by the IICA within a period of one (1) year from the date of inclusion of their names in the data bank. The said online proficiency self-assessment test is undertaken by the Independent Directors of the Company, as applicable, within the prescribed timelines.

28. MATERIAL CHANGES AND COMMITMENTS AFFECTING FINANCIAL POSITION BETWEEN THE END OF THE FINANCIAL YEAR AND BALANCE SHEET DATE:

There are no material changes and commitments, that would affect financial position of the Company from the end of the financial year of the Company to which the financial statements relate and the date of the Board's report

29. CONSERVATION OF ENERGY, RESEARCH AND DEVELOPMENT, TECHNOLOGY, UPGRADATION/AB-SORPTION, FOREIGN EARNINGS AND OUTGO & THE CHANGE IN THE NATURE OF BUSINESS:

The Company's principle product is "Unmachined and Machined, Ferrous and Non-ferrous alloys Investment Castings". The Government has not classified the said category of product for giving information relating to the Conservation of Energy, Research and Development, Technology Up gradation/Absorption, Foreign Earnings and Outgo. Information as required to be given under Section 134(3)(m) read with Rule 8(3) of the Companies (Accounts) Rules, 2014 is provided in Annexure -4 forming part of this Board Report.

30. COMPLIANCE WITH SECRETARIAL STANDARDS :

The Company has complied with all the requisite standards, norms and regulations as issued and notified from time to time by The Institute of Companies Secretaries of India, and as prescribed by the Central Government.

31. INSIDER TRADING REGULATIONS:

In terms of the provisions of the Securities and Exchange Board of India (Prohibition of Insider Trading) Regulations, 2015, the Company has formulated a "Code of Conduct for Prevention of Insider Trading" and "Code of Practices and Procedures for Fair Disclosure of Unpublished Price Sensitive Information" for regulating, monitoring and reporting of trading in shares of the Company by the Promoters, Designated Persons, Key Managerial Personnel, Directors, Employees, Connected Persons and Insiders of the Company. The said codes are in accordance with the said Regulations and are also available on the website of the Company.

32. CREDIT RATING :

For the Financial Year 2023-2024 under review, The Company has obtained Annual Credit Rating from CARE Rating Limited, pursuant to an Agreement between CARE Limited and IPCL. CARE has rated the Company as BBB- for long-term' and A3 for shortterm' [fund base and non-fund base bank facilities].

33. LISTING WITH STOCK EXCHANGES :

The Company is listed on The Bombay Stock Exchange Ltd. (BSE) since 1976. The company has paid listing fees to BSE for the year 2024-2025.

34. CORPORATE GOVERNANCE :

The Company is committed to good corporate governance practices. The Report on Corporate Governance, as stipulated under Listing Regulations, forms an integral part of this Annual Report and is given as Annexure –B

35. SEGMENT REPORTING :

The company has, in accordance with the Indian Accounting Standard (Ind AS) 108- Operating Segments, Identified Investment Activity and Power Generation Activities as its segments.

36. ACCOUNTING FOR TAXES ON INCOME :

Deferred Tax Liability of Rs. 1.40 Lacs has been credited to the amount available for appropriation for the current Financial Year 2023-2024.

37. MANAGEMENT DISCUSSION & ANALYSIS :

Management Discussion and Analysis Report for the year under review, as required under Listing Regulations, is enclosed, as part of this report.

38. QUALITY:

Your Company has a dedicated and efficient Quality Assurance ("QA") team is monitoring product quality. The team also looks after all the audit of various Quality System related certificates and adheres and implements the requirement of audit conducted by the auditors of various certificate.

39. INSURANCE:

All the assets of the Company, viz. Buildings, plant and machineries, Stocks, etc. are adequately insured and the insurance is renewed from time to time as per the due dates during the year.

40. FAMILIARIZATION PROGRAM FOR INDEPENDENT DIRECTORS :

In compliance with the requirements of the Listing Regulations, the Independent Directors have been familiarized about the Company by the functional heads of various departments of the Company which includes detailed presentations on the vision and mission of the Company, its operations, business plans, technologies and also future outlook of the entire industry.

41. DEPOSITORY SYSTEM :

As the members are aware, the Company's shares are compulsorily tradable in electronic form. SEBI LODR Regulations mandate that the transfer, except transmission and transposition, of securities are to be carried out in dematerialized form only with effect from 1st April 2019. In view of the numerous advantages offered by the Depository system as well as to avoid frauds, members holding shares in physical mode are advised to avail of the facility of dematerialization from either of the depositories. Accordingly, any investor desirous of transferring shares (which are held in physical form) can transfer only after their shares are dematerialized. Further in adherence to SEBI's circular to enhance the duediligence for dematerialization of the physical shares, the Company has provided the static database of the shareholders holding shares in physical form to the depositories to augment the integrity of its existing systems and enable the depositories to validate any dematerialization request.

42. REPORTING OF FRAUD :

The Auditors of the Company have not reported any instances of fraud committed against the Company by its officers or employees as specified under Section 143(12) of the Companies Act, 2013.

43. GENERAL:

Your Directors state that no disclosure or reporting is required in respect of the following items as there were no transactions on these items during the year under review:

- I. Details relating to deposits covered under Chapter V of the Companies Act, 2013
- II. No significant or material orders were passed by the Regulations or Courts or Tribunals which impact the going concern status and Company's operations in future

III. Your Directors further state that during the year under review, there were no cases filed pursuant to the Sexual Harassment of Women at Workplace (Prevention, Prohibition and Redressal) Act, 2013.

44. ACKNOWLDGEMENT :

Your Directors wish to place on record their appreciation of the contribution made by employees at all levels to the continued growth and prosperity of your Company. Your Directors also wish to place on record their appreciation to the shareholders, dealers, distributors, consumers, banks and other financial institutions for their continued support. Your Directors, take this opportunity, to all, for placing immense faith and consistent trust, in your company.

BY ORDER OF BOARD OF DIRECTORS FOR INVESTMENT & PRECISION CASTINGS LIMITED

MR. PIYUSH TAMBOLI

Chairman & Managing Director DIN : 00146033 Place : Bhavnagar Date : 29.05.2024

ANNEXURE 1 TO BOARD'S REPORT Form No. MR-3

SECRETARIAL AUDIT REPORT FOR THE FINANCIAL YEAR ENDED 31 MARCH 2024

[Pursuant to section 204(1) of the Companies Act, 2013 and rule 9 of the Companies (Appointment and Remuneration of Managerial Personnel) Rules, 2014]

I have conducted the secretarial audit of the compliance of applicable statutory provisions and the adherence to good corporate practices by **M/s. Investment & Precision Castings Limited (CIN: L27100GJ1975PLC002692)** (hereinafter called "the Company"). Secretarial Audit was conducted in a manner that provided us a reasonable basis for evaluating the corporate conducts/statutory compliances and expressing our opinion thereon.

Based on my verification of the Company's books, papers, minute books, forms and returns filed and other records maintained by the Company and also the information provided by the Company, its officers, agents and authorized representatives during the conduct of secretarial audit, we hereby report that in our opinion, the Company has, during the audit period covering the **Financial Year ended on 31st March,2024 ('Audit Period')** complied with the statutory provisions listed hereunder and also that the Company has proper Board-processes and compliance- mechanism in place to the extent, in the manner and subject to the reporting made hereinafter:

I have examined the books, papers, minute books, forms and returns filed out of which **mostly all the forms were done on time but some forms were filed with late fees due to either technical glitch in the website of MCA or due to other reasons** of the form filing dates and other records maintained by the Company as per Annexure –A for the Financial Year ended on 31stMarch, 2024 according to the provisions of:

- (i) The Companies Act, 2013 (the Act) and the rules made there under;
- (ii) The Securities Contracts (Regulation) Act, 1956 ('SCRA') and the rules made there under;
- (iii) The Depositories Act, 1996 and the Regulations and Bye-laws framed there under;
- (iv) Foreign Exchange Management Act, 1999 and the rules and regulations made there under to the extent of Foreign Direct Investment, Overseas Direct Investment and External Commercial Borrowings
- (v) The following Regulations and Guidelines prescribed under the Securities and Exchange Board of India Act, 1992 ('SEBI Act')
- (vi) The Securities and Exchange Board of India (Substantial Acquisition of Shares and Takeovers) Regulations, 2011;

(vii) The Securities and Exchange Board of India (Prohibition of Insider Trading) Regulations, 2015;

- (a) The Securities and Exchange Board of India (Issue of Capital and Disclosure Requirements) Regulations, 2009-
- (b) The Securities and Exchange Board of India (Share Based Employee Benefits) Regulations, 2014-;
- (c) The Securities and Exchange Board of India (Issue and Listing of Debt Securities) Regulations, 2008-;
- (d) The Securities and Exchange Board of India (Registrars to an Issue and Share Transfer Agents) Regulations, 1993 regarding the Companies Act and dealing with client –;
- (e) The Securities and Exchange Board of India (Delisting of Equity Shares) Regulations, 2009 -;
- (f) The Securities and Exchange Board of India (Buyback of Securities) Regulations, 2018;
- (g) The Securities and Exchange Board of India (Listing Obligations and Disclosure Requirements) Regulations, 2015

I further report that, having regard to the compliance system prevailing in the Company and on examination of the relevant documents and records in pursuance thereof, on test-check basis, the Company has complied with the following laws applicable specifically to the Company:

- (a) Factories Act, 1948 and Rules made thereunder;
- (b) Payment of Bonus Act, 1965 and Rules made thereunder;
- (c) Minimum Wages Act, 1948 and Rules made thereunder;

- (d) Contract Labour (Regulation & Abolition) Act, 1970 and Rules made thereunder;
- (e) Employee State Insurance Act, 1948 and Rules made thereunder;
- (f) Provident Fund Act, 1952 and Rules made thereunder; and
- (g) Apprentice Act, 1961 and Rules made thereunder;
- (h) The Environment (Protection) Act, 1986
- (i) The Hazardous Wastes (Management, Handling And Trans boundary Movement) Rules, 2008
- (j) The Air (Prevention & Control of Pollution) Act, 1981 [Read With The Air (Prevention & Control Of' Pollution) Rules, 1982]
- I, have also examined compliance with the applicable clauses of the following:

(i)Secretarial Standards with respect to Meetings of Board of Directors (SS-1) and General Meetings (SS-2) issued by The Institute of Company Secretaries of India.

(ii) The Uniform Listing Agreement entered into by the Company with Stock Exchanges pursuant to the SEBI (Listing Obligations and Disclosure Requirements) Regulations, 2015 and other applicable regulations /guidelines/circulars as may be issued by SEBI from time to time.;

During the period under review of the Companies Act, 2013 and the rules made thereunder with the other provisions of the Acts, Rules, Regulations, Guidelines, Standards, mentioned hereinabove and there is adequate compliance management system for the purpose of sector specific laws applicable to the Company. We have relied on the representations made by the company and its representatives for systems and mechanisms formed by the Company for compliances under sector specific laws applicable to the Company.

I further report that

The Board of Directors of the Company is duly constituted with proper balance of Executive Directors, Non-Executive Directors and Independent Directors. The changes in the composition of the Board of Directors that took place during the period under review were carried out in compliance with the provisions of the Companies Act 2013 and the rules made there under.

Adequate notice is given to all directors to schedule the Board Meetings, agenda and was sent seven days in advance in all cases except cases were Shorter Notice was given, and a system exists for seeking and obtaining further information and clarifications on the agenda items before the meeting and for meaningful participation at the meeting.

I further report that there are adequate systems and processes in the Company commensurate with the size and operations of the Company to monitor and ensure compliance with applicable sector specific laws, rules, regulations and guidelines.

I further report that during the audit period of the Company there were no specific events / actions having a major bearing on the Company's affairs in pursuance of the above referred laws, rules, regulations, guidelines, standards, etc.

I further report that the Secretarial audit report has been purely made on the basis of data provided by the company.

Place : Bhavnagar Date : 1st July, 2024 Name : **Devesh Upendrabhai Mehta** Mem No. : 45544 C P No.: 16649 Peer Review Cert no: 1766/2022 UDIN NO: A045544E000800859

Note : This report is to be read with our letter of even date which is annexed as Annexure B and forms an integral part of this report.

ANNEXURE A List of documents verified

- 1. Memorandum & Articles of Association of the Company.
- 2. Minutes of the meetings of the Board of Directors, Audit Committee, Nomination & Remuneration Committee, Stakeholders Relationship Committee, Corporate Social Responsibility Committee, Independent Directors, etc along with attendance register held during the period under report.
- 3. Minutes of General Body Meetings held during the period under report.
- 4. Statutory Registers/Records under the Act and rules made there under.
- 5. Agenda papers submitted to all the Directors/Members for the Board Meetings and Committee Meetings.
- 6. Declarations received from the Directors of the Company pursuant to the provisions of Section 184 and 164 of the Act.
- Intimations received from Directors under The Securities and Exchange Board of India (Substantial Acquisition of Shares and Takeovers) Regulations, 2011 and The Securities and Exchange Board of India (Prohibition of Insider Trading) Regulations, 2015.
- 8. e-Forms filed by the Company, from time-to-time or with late fees either due to technical Glitch or some other reason However all the forms with ROC were filed, under applicable provisions of the Act and attachments thereof during the period under report.
- 9. Intimations / documents / reports / returns filed with the Stock Exchanges pursuant to the SEBI (Listing Obligations & Disclosure Requirements) Regulations, 2015during the period under report.
- 10. Documents related to payments of dividend made to its Members during the period under report.
- 11. Communications/ Letters issued to and acknowledgements received from the Independent directors for their appointment
- 12. Various policies framed by the Company from time to time as required under the Act as well as the SEBI (Listing Obligations & Disclosure Requirements) Regulations, 2015 read with circulars issued by the SEBI from time to time as mentioned hereunder:
 - Corporate Social Responsibility Policy
 - Vigil Mechanism Policy / Whistle Blower Policy
 - Policy framed under The Sexual Harassment of women at the work place (Prevention, Prohibition and Redressal) Act, 2013
 - Policy for Preservation and Archiving of Documents
 - Policy for Determination of Materiality of Events / Information
 - Determining Material Related Party Transactions Policy
 - Determining Material Subsidiaries Policy
 - Code of Conduct to Regulate, Monitor and Report Trading by Insiders
 - Code of Practices and Procedures for Fair Disclosure of Unpublished Price Sensitive Information
 - Code of Conduct for Board Members and Senior Management Group.

ANNEXURE B

To,

The Members

INVESTMENT & PRECISION CASTINGS LIMITED

Nari Road, Bhavnagar, Gujarat-364006, India

Sir,

Sub: Secretarial Audit Report for the Financial Year ended on 31stMarch, 2024

Our report of even date is to be read along with this letter.

- 1. Maintenance of secretarial record is the responsibility of the management of the company. Our responsibility is to express an opinion on these secretarial records based on our audit.
- 2. We have followed the audit practices and processes as were appropriate to obtain reasonable assurance about the correctness of the contents of the Secretarial records. The verification was done on test basis to ensure that correct facts are reflected in secretarial records. We believe that the processes and practices, we followed provide a reasonable basis for our opinion.
- 3. We have not verified the correctness and appropriateness of financial records and Books of Accounts of the Company.
- 4. Where ever required, we have obtained the Management representation about the compliance of laws, rules and regulations and happening of events etc.
- 5. The compliance of the provisions of Corporate and other applicable laws, rules, regulations, standards is the responsibility of management. Our examination was limited to the verification of procedures on test basis.
- 6. The Secretarial Audit report is neither an assurance as to the future viability of the Company nor of the efficacy or effectiveness with which the management has conducted the affairs of the Company.

Place : Bhavnagar Date : 1st July, 2024 Name : **Devesh Upendrabhai Mehta** Mem No. : 45544 C P No.: 16649 Peer Review Cert no: 1766/2022 UDIN NO: A045544E000800859

ANNEXURE 2 TO BOARD'S REPORT FORM AOC-I

 (Pursuant to first proviso to sub-section (3) of section 129 read with rule 5 of Companies (Accounts) Rules, 2014)
 Statement containing salient features of the financial statement of subsidiaries/associate companies/joint ventures

Part "A": Subsidiaries

(Information in respect of each subsidiary to be presented with amounts in Rs.)

1	Name of the subsidiary	I&PCL VACUUM CAST LIMITED
2	Reporting period for the subsidiary concerned, if different	NA
	from the holding Company's reporting period	
3	Reporting currency and Exchange rate as on the last date of	NA
	the relevant Financial year in the case of foreign	
	subsidiaries.	
4	Share capital	25,00,000
5	Reserves & surplus	(15,73,208.41)
6	Total assets	11,08,753.59
7	Total Liabilities	1,81,962.00
8	Investments	Nil
9	Turnover	Nil
10	Profit before taxation	(1,39,822)
11	Provision for taxation	Nil
12	Profit after taxation	
13	Proposed Dividend	Nil
14	Percentage of shareholding in Subsidiary	99.99%

By order of the Board of Directors,

For INVESTMENT PRECISION & CASTINGS LIMITED

MR.PIYUSH TAMBOLI Chairman & Managing Director DIN- 00146033 Date : 29th May, 2024 Place : Bhavnagar

ANNEXURE 4 - TO BOARD'S REPORT

Information pertaining to Conservation of Energy, Technology Absorption and Foreign Exchange Earnings and Outgo as provided under section 134 (3) (m) of the Companies Act, 2013 read with Rule 8 of the Companies (Accounts) Rules, 2014

1. ENERGY CONSERVATION :

a) Furnace L/M is replaced with new IGBT technology base furnace which gives energy saving of 4-5%.

2. TECHNOLOGY ABSORPTION :

a) Research & Development:

The Company has in place well developed programme of :

I. Continuous Improvement Plan (CIP)

II. Product Development

- III. Process Development
- IV. Materials Development

3. FOREIGN EARNINGS AND OUTGO

Export earnings have grown significantly for FY 23-24. I&PCL has Rs. 22.39 Cr in direct exports compared to Rs. 16.20 Cr in FY 22-23 and direct exports will continue to grow in the current fiscal year

ANNEXURE 3 TO BOARD'S REPORT Form No. MGT-9

EXTRACT OF ANNUAL RETURN as on the financial year ended on 31.03.2024

[Pursuant to section 92(3) of the Companies Act, 2013 and rule 12(1) of the Companies (Management and Administration) Rules, 2014]

I. <u>REGISTRATION AND OTHER DETAILS:</u>

CIN	L27100GJ1975PLC002692	
Registration Date	03.04.1975	
Name of The Company	Investment & Precision Castings Limited	
Category / Sub-Category of The Company	Company Limited By Shares/ Indian Non-Govt. Company	
Address of The Registered Office and Contact	Address: NARI ROAD, BHAVNAGAR GUJARAT - 364 006	
Details	Contact No.: +91 278 252 3300	
Whether Listed Company (Yes/No)	Yes	
	MCS SHARE TRANSFER AGENT LIMITED	
Name, Address and Contact Details of	201, SHATDAL COMPLEX, OPP: BATA SHOW	
Registrar And Transfer Agent, if Any	ROOM, ASHRAM ROAD, AHMEDABAD-380009	
	Contact No. : 079 26580461 to 63	

II. PRINCIPAL BUSINESS ACTIVITIES OF THE COMPANY :

All the Business Activities contributing 10% or more of the total turnover of the Company shall be stated:

SR	NAME AND DESCRIPTION OF MAIN	NIC CODE OF THE PRODUCT /	% TO TOTAL TURNOVER	
NO.	PRODUCTS / SERVICES	SERVICE	OF THE COMPANY	
1	Steel Castings	• 24310 FOR CASTINGS OF IRON		
		AND STEEL	100 %	
		• 24320 FOR CASTING OF NON	100 %	
		FERROUS METAL		

III. PARTICULARS OF HOLDING, SUBSIDIARY AND ASSOCIATE COMPANIES:

SR. NO.	NAME AND ADDRESS OF THE COMPANY	CIN/GLN	HOLDING/ SUBSIDIARY/ ASSOCIATE	APPLICABLE SECTION
1	I&PCL Vacuum Cast Limited	U27300GJ2010PLC062162	Wholly Owned Subsidiary	2 (87) (ii)

IV. SHAREHOLDING PATTERN (EQUITY SHARE CAPITAL BREAK UP AS PERCENTAGE OF TOTAL EQUITY):

(I) CATEGORY-WISE SHAREHOLDING:

CATEGORY OF SHAREHOLDER	NO. OF SHARES HELD AT THE BEGINNING OF THE YEAR (01.04.2023)				NO. OF SHARES HELD AT THE END OF THE YEAR (31.03.2024)				%
	DEMAT	PHYSICAL	TOTAL	% OF TOTAL SHARES	DEMAT	PHYSICAL	TOTAL	% OF TOTAL SHARES	CHANGE DURING THE YEAR
A. PROMOTERS									
(1) INDIAN									
a) Individual/ HUF	17,85,898	0	17,85,898	35.72	17,85,898	0	17,85,898	35.72	0
b) Central Govt.	0	0	0	0	0	0	0	0	0
c) State Govt(s)	0	0	0	0	0	0	0	0	0
d) Bodies Corporate	809,728	0	809,728	16.20	809,728	0	809,728	16.20	0
e) Banks/FI	0	0	0	0	0	0	0	0	0
f) Any Other	0	0	0	0	0	0	0	0	0
SUB TOTAL A(1)	25,95,626	0	25,95,626	51.92	25,95,626	0	25,95,626	51.92	0
(2) FOREIGN									
a) NRI-individuals	0	0	0	0	0	0	0	0	0
b) Other	0	0	0	0	0	0	0	0	0
Individuals	0	0	0	0	0	0	0	0	0
c) Bodies	0	0	0	0	0	0	0	0	0
Corporate	0	0	0	0	0	0	0	0	0
d) Banks/FI	0	0	0	0	0	0	0	0	0
e) Any Other	0	0	0	0	0	0	0	0	0
SUB TOTAL A(2)	0	0	0	0	0	0	0	0	0
TOTAL SHAREHOLDING OF PROMOTER (A)=(A)(1)+ (A)(2)	25,95,626	0	25,95,626	51.92	25,95,626	0	25,95,626	51.92	0
B) PUBLIC SHAREHOLDING									
1. INSTITUTIONS									
Mutual funds	0	0	0	0	0	0	0	0	0
Banks / FI	0	0	0	0	0	0	0	0	0
Central Govt.(IEPF)	18,262	0	18,262	0.36	19,364	0	19,364	0.39	+0.03
State Govt.	0	0	0	0	0	0	0	0	0
Venture Capital Funds	0	0	0	0	0	0	0	0	0
Insurance Companies	0	0	0	0	0	0	0	0	0
FIIs	0	0	0	0	0	0	0	0	0
Foreign Venture Capital Funds	0	0	0	0	0	0	0	0	0
Others (Specify)	0	0	0	0	0	0	0	0	0
SUB TOTAL B(1)	18,262	0	18,262	0.36	19,364	0	19,364	0.39	+0.03

2. NON INSTITUTIONS									
INDIVIDUAL									
a) Individual shareholders holding nominal share capital up to Rs. 2 lakh	15,08,066	39,401	15,47,467	30.95	14,48,505	31,751	14,80,256	29.59	-1.36
 b) Individual shareholders holding nominal share capital in excess of Rs 2 lakh 	6,54,193	0	6,54,193	13.08	6,39,948	0	6,39,948	12.80	-0.28
ANY OTHER (SPECIFY)									
C) Other body corporate	43,574	0	43,574	0.87	1,03,004	0	1,03,004	2.06	+1.19
D) Non Resident Individual	1,40,878	0	1,40,878	2.82	1,61,802	0	1,61,802	3.24	+0.42
 E) Hindu Undivided Family (HUF) 	0	0	0	0	0	0	0	0	0
SUB TOTAL B(2)	23,46,711	39,401	23,86,112	47.72	23,53,259	31,751	23,85,010	47.69	-0.03
TOTAL PUBLIC SHAREHOLDING (B)=(B)(1)+ (B)(2)	23,64,973	39,401	24,04,374	48.08	23,72,623	31,751	24,04,374	48.08	0
Grand Total (A+B)	49,60,599	39,401	5,000,000	100	49,68,249	31,751	5,000,000	100	0

Ltd.

P I Tamboli

V P Tamboli

Jainam P

Tamboli Kavya P

Tamboli Kasturi H.

Kamdar

TOTAL

R K Menon

Piyush I

Tamboli HUF

2

3

4

5

6

7

8

SHARE HOLDING AT THE BEGNING OF THE SHARE HOLDING AT THE END OF THE YEAR (01.04.2021) YEAR (31.03.2022) NAME OF NO. OF % **OF** %OF SHARES NO. OF % **OF** %OF SHARES SR. SHARE **SHARES SHARES** TOTAL PLEDGED/ TOTAL PLEDGED/ NO. HOLDER **SHARES OF ENCUMBERED SHARES OF ENCUMBERED** THE **TO TOTAL** THE **TO TOTAL COMPANY COMPANY** SHARES SHARES 0 Meche Pvt. 809,728 16.19 809,728 16.19 1

0

0

0

0

0

0

0

0

6,52,934

482,908

333,206

296,000

13,050

6,200

1,600

2595626

13.06

9.66

6.66

5.92

0.2610

0.12

0.03

51.92

13.06

9.66

6.66

5.92

0.2610

0.12

0.03

51.92

6,52,934

482,908

333,206

296,000

13,050

6,200

1,600

2595626

(III) CHANGE IN PROMOTER'S SHAREHOLDING:

(II) SHAREHOLDING OF PROMOTERS (INCLUDING PROMOTER GROUP):

	SAHF	RE HOLDING	CUMULATIVE SHAREHOLDING DURING THE YEAR		
	NO OF SHARES	% OF TOTAL SHARES OF THE COMPANY	NO OF SHARES	% OF TOTAL SHARES OF THE COMPANY	
At the beginning of the year (As on 01/04/2023)	2595626	51.92	2595626	51.92	
Increase/(Decrease)	0	0	0	0	
At the End of the Year (As on 31/03/2024)	2595626	51.92	2595626	51.92	

%

CHANGE

DURING

THE

YEAR

0

0

0

0

0

0

0

0

0

0

0

0

0

0

0

0

0

(IV) SHAREHOLDING PATTERN OF TOP TEN SHAREHOLDERS (OTHER THAN DIRECTORS, PROMOTERS AND HOLDERS OF GDRS AND ADRS):

SR.	TOP TEN SHAREHOLDERS	SHARE	HOLDING	CUMULATIVE SHAREHOLDING DURING THE YEAR (01.04.2023 TO 31.03.2024)	
NO.	0. TOP TEN SHAKEHOLDERS		% OF TOTAL SHARES OF THE COMPANY	NO. OF SHARES	% OF TOTAL SHARES OF THE COMPANY
1	REKHA N SHAH				
	At the beginning of the year 2023	500,000	10.00	500,000	10.00
	Increase/Decrease in Shareholding during the year	0	0	0	0
	At the end of the year 2024	500,000	10.00	500,000	10.00
2	ZAFAR AHMADULLAH				
	At the beginning of the year 2023	95959	1.92	95959	1.92
	Increase/Decrease in Shareholding during the year	0	0	0	0
	At the end of the year 2024	95959	1.92	95959	1.92
3	KARAN NARESH SHAH				
	At the beginning of the year 2023	50904	1.01	50904	1.01
	Increase/Decrease in Shareholding during the year	905	0.01	905	0.01
	At the end of the year 2024	49999	1.00	49999	1.00
4	NIRAV M SAPANI				
	At the beginning of the year 2023	49699	0.99	49949	0.99
	Increase/Decrease in Shareholding during the year	250	0	250	0
	At the end of the year 2024	49949	0.99	49949	0.99
5	NIMESH ARVIND DOSHI				
	At the beginning of the year 2023	0	0	0	0
	Increase/Decrease in Shareholding during the year	0	0	0	0
	At the end of the year 2024	40000	0.8000	40000	0.8000
6	HIRAK LEASING AND INVESTMENTS PVT LTD				
	At the beginning of the year 2023	0	0	0	0
	Increase/Decrease in Shareholding during the year	0	0	0	0
	At the end of the year 2024	40000	0.80	40000	0.80
7	JEWELS ADVISORY SERVICES LLP				
	At the beginning of the year 2023	0	0	0	0
	Increase/Decrease in Shareholding during the year	0	0	0	0
	At the end of the year 2024	40000	0.80	40000	0.80
8	RANJAN P VORA				
	At the beginning of the year 2023	19069	0.38	19069	0.38
	Increase/Decrease in Shareholding during the year	0	0	0	0
	At the end of the year 2024	19069	0.38	19069	0.38
9	SHRUTI MAYANK SHAH				
	At the beginning of the year 2023	9012	0.18	9012	0.18
	Increase/Decrease in Shareholding during the year	8117	0.16	8117	0.16
	At the end of the year 2024	17129	0.34	17129	0.34
10	AKSH PRAFUL VORA				
	At the beginning of the year 2023	26025	0.52	26025	0.52
	Increase/Decrease in Shareholding during the year	9801	0.20	9801	0.20
	At the end of the year 2024	16224	0.32	16224	0.32

(V) SHAREHOLDING OF DIRECTORS AND KEY MANAGERIAL PERSONNEL:

SR. NO.	For each of the Directors and KMP	SHAR	REHOLDING	CUMULATIVE SHAREHOLDING DURING THE YEAR (01.04.2023 TO 31.03.2024)	
NO.		NO. OF SHARES	% OF TOTAL SHARES OF THE COMPANY	NO. OF SHARES	% OF TOTAL SHARES OF THE COMPANY
1	Mr. Piyush Tamboli (Chairman & Managing Director)				
	At the beginning of the year	6,52,934	13.06%	6,52,934	13.06%
	Increase/Decrease in Shareholding during the year			0	0%
	At the end of the year	6,52,934	13.06%	6,52,934	12.65%
2	Mr. B. Pratapkumar (Whole-Time Director)				
	At the beginning of the year	0	0	0	0
	Increase/Decrease in Shareholding during the year	0	0	0	0
	At the end of the year	0	0	0	0
3	Mr. Vimal R. Ambani (Independent Director)				
	At the beginning of the year	0	0	0	0
	Increase/Decrease in Shareholding during the year	0	0	0	0
	At the end of the year	0	0	0	0
4	Mrs. Vishakha P. Tamboli (Non -Executive Director)				
	At the beginning of the year	333,206	6.66%	333,206	6.66%
	Increase/Decrease in Shareholding during the year	0	0.00%	0	0%
	At the end of the year	333,206	6.66%	333,206	6.66%
5	Mr. Mamta Devi Raol (Independent Director)				
	At the beginning of the year	0	0	0	0
	Increase/Decrease in Shareholding during the year	0	0	0	0
	At the end of the year	0	0	0	0
6	Mr. Saurabh Poddar (Independent Director)				
	At the beginning of the year	0	0	0	0
	Increase/Decrease in Shareholding during the year	0	0	0	0
	At the end of the year	0	0	0	0
7	Mr. Jainam Tamboli (Whole Time Director & Chief Financial Officer)				
	At the beginning of the year	296,000	5.92%	296,000	5.92%
	Increase/Decrease in Shareholding during the year	0	0	0	0
	At the end of the year	296,000	5.92%	296,000	5.92%
9	Ms. Hetal B. Kapadiya (Company Secretary)				
	At the beginning of the year	0	0	0	0
	Increase/Decrease in Shareholding during the year	0	0	0	0
	At the end of the year	0	0	0	0

V. INDEBTEDNESS :

(Rs. in Lacs)

PARTICULARS	SECURED LOANS EXCLUDING DEPOSITS	UNSECURED LOANS	DEPOSITS	TOTAL INDEBTEDNESS
INDEBTEDNESS AT THE BEGINNING OF THE FINANCIAL YEAR (01.04.2023)				
i) Principal Amount	6,484.33	0	0	6484.33
ii) Interest Due but Not Paid	0	0	0	0
iii) Interest Accrued but not due	0	0	0	0
TOTAL (I + II + III)				
Change in indebtedness during the financial year				
Net Change	939.63	0	0	939.63
INDEBTEDNESS AT THE END OF THE FINANCIAL YEAR (31.03.2024)				
i) Principal Amount	0	0	0	0
ii) Interest Due but Not Paid	0	0	0	0
iii) Interest Accrued but not due	0	0	0	0
TOTAL (I + II + III)	7423.96	0	0	7423.96

VI. REMUNERATION OF DIRECTORS AND KEY MANAGERIAL PERSONNEL :

• REMUNERATION TO MANAGING DIRECTOR, WHOLE -TIME DIRECTORS AND/OR MANAGER:

				(Rs. In Lacs)
SR. NO.	PARTICULARS OF REMUNERATION NAME OF MD/WTD/		/ MANAGER	TOTAL AMOUNT
		Chairman and Managing Director	Whole Time Director (BPK)	
	Gross salary	194.16	27.76	221.92
1	(a) Salary as per provisions contained in section 17(1) of the Income-tax Act, 1961	0	0	0
1	(b) Value of perquisites u/s 17(2) Income-tax Act, 1961	0	0	0
	(c) Profits in lieu of salary under section 17(3) Income- tax Act, 1961	0	0	0
2	Stock Option	0	0	0
3	Sweat Equity	0	0	0
4	Commission - as % of profit	0	0	0
4	 others (Commission on personal guarantee given to bank for credit facilities) 			
5	Others, please specify	194.16	27.76	221.92
	Total			

• REMUERATION TO OTHER DIRECTORS:

- **O** Other Directors, i.e Non Executive Directors were paid only sitting fees.
- **O** The details of sitting fees paid during the period under review is provided in the below table:-

Sr. No.	Name of Non Executive Director	Category of Director	Sitting Fees (in Rs.)
1.	Mrs. Vishakha P Tamboli	Non Executive Director	1,40,000
2.	Mr. Pankaj Bhayani	Non Executive Independent Director	53,000
3.	Mr. Vimal R Ambani	Non Executive Independent Director	1,26,000
4.	Mrs. Mamta Devi Raol	Non Executive Independent Director	1,64,000
5.	Mr. Saurabh Poddar	Non Executive Independent Director	1,77,000

<u>REMUNERATION TO KEY MANAGERIAL PERSONNEL OTHER THAN MD/MANAGER/WTD:</u>

SR. NO.	PARTICULARS OF REMUNERATION	Company Secretary (Ms. Hetal Kapadiya)	Chief Financial Officer & Whole Time Director (Mr. Jainam Tamboli)	TOTAL
	Gross salary	2.35	21.41	23.76
	(a) Salary as per provisions contained in section 17(1) of the Income-tax Act, 1961	Nil	Nil	Nil
1	(b) Value of perquisites u/s 17(2) Income-tax Act, 1961	Nil	Nil	Nil
	(c) Profits in lieu of salary under section 17(3) Income-tax Act, 1961	Nil	Nil	Nil
2	Stock Option	Nil	Nil	Nil
3	Sweat Equity	Nil	Nil	Nil
4	Commission	Nil	Nil	Nil
	 As % of profit 	Nil	Nil	Nil
	• Other	Nil	Nil	Nil
5	Others, please specify	Nil	Nil	Nil
	Total	2.35	21.41	23.76

VII. PENALTIES / PUNISHMENT/ COMPOUNDING OF OFFENCES :

ТҮРЕ	SECTION OF THE	BRIEF	DETAILS OF	AUTHORITY	APPEAL MADE,
	COMPANIES ACT	DESCRIPTION	PENALTY /	[RD / NCLT/	IF ANY (GIVE
			PUNISHMENT/	COURT]	DETAILS)
			COMPOUNDING		
			FEES IMPOSED		
A. COMPANY	·				
 Penalty 	Nil	Nil	Nil	Nil	Nil
 Punishment 	Nil	Nil	Nil	Nil	Nil
 Compounding 	Nil	Nil	Nil	Nil	Nil
B. DIRECTORS					
 Penalty 	Nil	Nil	Nil	Nil	Nil
 Punishment 	Nil	Nil	Nil	Nil	Nil
 Compounding 	Nil	Nil	Nil	Nil	Nil
C. OTHER OFFICERS IN DE	FAULT				
Penalty	Nil	Nil	Nil	Nil	Nil
Punishment	Nil	Nil	Nil	Nil	Nil
 Compounding 	Nil	Nil	Nil	Nil	Nil

Annexure- 5 PARTICULARS OF EMPLOYEES

The information required under Section 197 (12) of the Act read with Rule 5 (1) of the Companies (Appointment and Remuneration of Managerial Personnel) Rules, 2014 are given below:

a) The ratio of the remuneration of each director to the median remuneration of the employees of the Company for the financial year and the percentage increase in remuneration of each director, chief executive officer, chief financial officer, company secretary in the financial year:

Name of the Managing Director, Whole Time Director Chief Financial Officer and Company Secretary	Ratio to median remuneration of the employees	% increase in remuneration in the Financial year
Mr. Piyush I Tamboli	1:71.97	82.29%
(Chairman and Managing Director)		
Mr. B Pratapkumar (Whole Time Director)	1:9.54	9.73%
Mr. Jainam Tamboli (Chief Financial Officer & Whole Time Director)	1:7.30	119.82%
Ms. Hetal Kapadiya (Company Secretary)	-	-

The Company does not pay any remuneration to the Non-Executive Directors except sitting fees for attending Board and Committee Meetings.

- b) The percentage increase in the median remuneration of employees in the financial year : 7-10%
- c) Average percentile increase already made in the salaries of employees other than the managerial personnel in the last financial year and its comparison with the percentile increase in the managerial remuneration and justification thereof and point out if there are any exceptional circumstances for increase in the managerial remuneration:

Average increase in remuneration of employees excluding KMPs : Increase in salary of KMP is decided based on the Company's performance, individual performance, inflation, prevailing industry trends and benchmarks.

d) The number of permanent employees on the rolls of Company : 148

It is hereby affirmed that the remuneration paid is as per the Nomination and Remuneration Policy of the Company.

ANNEXURE-A CORPORATE GOVERNANCE REPORT

(1) BRIEF STATEMENT ON COMPANIES PHILOSOPHY ON CODE OF GOVERNANCE:

Corporate Governance is a set of principles, processes and systems which govern a company. The elements of Corporate Governance are independence, transparency, accountability, responsibility, compliance, ethics, values and trust. Corporate Governance enables an organization to perform efficiently and ethically generate long term wealth and create value for all its stakeholders. The Company believes that sound Corporate Governance is critical for enhancing and retaining investor trust and your Company always seeks to ensure that its performance goals are met accordingly. The Company has established systems and procedures to ensure that its Board of Directors is well informed and well equipped to fulfill its overall responsibilities and to provide management with the strategic direction needed to create long term shareholders value. The Company has always worked towards building trust with shareholders, employees, customers, suppliers and other stakeholders based on the principles of good corporate governance.

(2) BOARD OF DIRECTORS:

The Board of Directors comprises of Six Directors out of which three are Non-Executive Directors (independent) and one Non Executive Woman Director, One Managing Director and one Whole Time Director, as on the date of the accompanying Notice of AGM. The Company has an Executive and Promoter Director as the Chairman. Out of the total strength of six directors, more than fifty percent directors are independent directors. The company has complied with amended clause of Listing Regulations concerning strength of independent directors on the Board as on the date of the accompanying Notice of AGM. The day-to-day operations of the Company are being overseen by Mr. Piyush I. Tamboli, Chairman and Managing Director and Mr. B Pratapkumar, Whole Time Director & Mr. Jainam Tamboli, Whole Time Director & Chief Financial Officer of the Company. The composition of Board is in conformity with Regulation 17 of the SEBI Listing Regulations read with Section 149 of the Companies Act 2013.

All the Directors have made necessary disclosures in respect of their Directorship in other Companies and membership/chairmanship in committees of other companies has been obtained by the Company.

The below table provides:-

- Composition and category of Directors
- Attendance of each director at the meeting of the Board of Directors and last Annual General Meeting.
- Number of other Board of Directors or Committees in which a Directors is a member or chairperson,

Sr. No	Name of Directors	Category	Number of Board Meetings attended out of 6 meetings held in 2023-24	Whether attended last AGM	Number of Directorships, Committee Membership / Chairmanship held in other public com		ship /
					Directorship*	Committee Membership **	Committee Chairmanship **
1.	Mr. Piyush Tamboli	Chairman and Managing Director (Promoter)	6	No	1	3	0
2.	Mrs. Vishakha Tamboli	Non Executive Women Director (Promoter)	6	Yes	1	2	0
3.	Mr. Saurabh Poddar	Non Executive Independent Director	5	Yes	0	3	1
4.	Mr. Pankaj Bhayani	Non Executive Independent Director	2	Yes	1	3	1
5.	Mr. B. Pratapkumar	Whole Time Director	6	Yes	0	0	0
6.	Mrs. Mamta Devi Raol	Non Executive Independent Director	5	Yes	1	3	0
7.	Mr. Jatan Shah (Appointed as on 30 th January, 2024)	Non Executive Independent Director	1	No	1	3	1
8.	Mr. Jainam Tamboli	Whole Time Director & Chief Financial Officer	6	Yes	1	2	0

*excludes directorship in private companies, foreign companies and Section 8 Companies.

**Committees include Audit Committee, Nomination and Remuneration Committee and Stakeholder Relationship Committee of Public Company.

- b) Number of Board Meetings held during FY 23-24 and dates on which held.
 - The Board Met **Six** Times during FY 23-24 as given below:

Sr. No Date of Board Meetings			
1.	07.04.2023		
2.	26.04.2023		
3.	10.08.2023		
4.	04.11.2023		
5.	30.01.2024		
6.	29.03.2024		

a) A chart or matrix setting out skills/ expertise/competence of the Board of Directors

The Board comprises of qualified members who bring in the required skills, competence and expertise that allow them to make effective contributions to the Board and its Committees.

In the context of the Company's business and activities, the Board has identified that skills/expertise/competencies in the areas of General Corporate Management, Engineering and Innovation, Public Policy, Entrepreneurship, Investment and Precision Castings, Public Health, Business Leadership, Strategy, Finance, Economics, Technology, Banking, Financial Services, Risk and Governance and Human Resources are needed for it to function effectively.

The Company's Board is comprised of individuals who are reputed in these skills, competence and expertise that allow them to make effective contribution to the Board and its Committees.

While all the Members of the Board possess the identified skills and expertise, their core competencies are given below:

Name of Directors	General Corporate Manageme nt including Human Resources	Entrepreneur ship including Strategy and Public Policy	Business Leadership	Investment and Precision Castings	Finance, Economic, Banking, Financial Services, Risk and Governance	Technology, Engineering and Innovation
Mr. Piyush Tamboli	\checkmark	\checkmark	✓	✓	✓	✓
Mrs. Vishakha Tamboli	\checkmark	\checkmark	\checkmark	✓	✓	\checkmark
Mr. Vimal R Ambani (Retire as on 30.012024)	\checkmark	\checkmark	√	√	\checkmark	~
Mr. Jatan Shah	✓	✓	✓	×	✓	×
Mr. B. Pratapkumar	\checkmark	\checkmark	✓	✓	~	✓
Mrs. Mamta Devi Raol	✓	✓	\checkmark	×	~	×
Mr. Jainam Tamboli	✓	✓	✓	✓	~	\checkmark
Mr. Pankaj Bhayani	✓	✓	\checkmark	×	~	✓
Mr. Saurabh Poddar	✓	✓	\checkmark	×	~	✓

The Board is satisfied that the current composition reflects an appropriate mix of knowledge, skills, experience, diversity and competence required for it to function effectively.

d) As per Schedule V of SEBI (LODR) Regulations 2015, it is required to disclose separately the names of the listed entities where the person is a director and the category of Directorship. The required detail is given in below table:

Sr. No.	Name of Director	Name of Listed Company in which he or she is a Director	Type of Directorship
1.	Mr. Piyush I Tamboli	1. Investment And Precision Castings Limited	Chairman and Managing Director
2.	Mrs. Vishakha P Tamboli	1. Investment And Precision Castings Limited	Non-Executive Director
3.	Mr. Pankaj Bhayani	1. Investment and Precision Castings Limited	Non Executive Independent Director
4.	Mr. Jatan Shah	1. Investment and Precision Castings Limited	Non Executive Independent Director in all Three Listed Companies
5.	Mr. B. Pratapkumar	1. Investment and Precision Castings Limited	Whole Time Director
6.	Mrs. Mamta Devi Raol	1. Investment and Precision Castings Limited	Non Executive Independent Director
7.	Mr. Jainam Tamboli	1. Investment And Precision Castings Limited	Whole Time Director & Chief Financial Officer
8.	Mr. Saurabh Poddar	1. Investment And Precision Castings Limited	Non Executive Independent Director

- e) Disclosure of relations between Directors inter-se.
 - Mr. Piyush I Tamboli and Mrs. Vishakha P Tamboli are related as husband and wife respectively.
 - Mr. Jainam Tamboli Is son of Mr. Piyush Tamboli & Mrs. Vishakha Tamboli
 - No other Director is related inter-se.
- f) Number of shares and convertible instruments held by Non-Executive Directors:-
 - There are No Convertible Instruments.
 - None of the Non Executive Director on the Board of the Company hold's equity shares of the Company, except Mrs. Vishakha P Tamboli who hold's 333,206 Equity Shares, i.e. 6.66%
- g) Independent Director and Familiarization Program:
 - All Independent Directors of the Company have furnished declarations that they qualify the conditions of being Independent as per Section 149(6) of the Companies Act, 2013 and Regulation 16(1) (b) of the Listing Regulations.
 - Further familiarization Program and the terms and conditions of Appointment of Independent Director as required Under Companies Act 2013 and SEBI (LODR) Regulations 2015 are Placed on Companies Website at www.ipcl.in
 - There was no case of resignation of an Independent Director who resigned before expiry of his/her tenure.
 - ✤ CIRCULAR RESOLUTION:

During the year under review, circular resolutions were circulated on 11.05.2023, 22.05.2023, the mentioned circular resolutions were noted at next meeting of Board held thereafter.

(3) AUDIT COMMITTEE:

- a) Brief Description of Term of Reference-
- Ø The terms of reference of the Audit Committee are aligned with the terms of reference provided under Section 177(4) of the Companies Act, 2013 and provisions of Regulation 18 of the SEBI (Listing Obligations and Disclosure Requirements) Regulations, 2015.
- Ø The primary objective of the Audit Committee is to monitor and effectively supervise the Company's financial reporting process with a view to provide accurate, timely and proper disclosures as well as the integrity and quality of the financial reporting.
- ϕ The committee acts as a link between the Management, Auditors of the Company and Board of Directors.
- Ø The scope of committee is to review, from time to time, the Internal Control System & procedure and its adequacy.
- Ø The Committee reviews accounting policies and financial reporting system and procedures of the Company.
- \emptyset The Audit Committee is vested with the necessary powers to achieve its objectives.
- b) Composition, name of Members & Chairman, Meetings held during the year and attendance at meetings:

The Audit Committee presently consists of 7 member's i.e five Non-executive Independent Directors and Two Executive Director. Audit Committee meets regularly as stipulated in Regulation 18 of the Listing Regulation. The Chief Financial Officer, Internal Auditors, Secretarial Officer, Secretarial Auditors and the Statutory Auditors are permanent invitees to the meetings of the Committee. The Secretarial Auditors and Cost Auditor are also invited to attend the Audit Committee Meetings, as and when required.

The details of composition of the Audit Committee, meetings held during the year and attendance of members are as under:

Sr. No.	Name of Directors/Members	Category	Position held in the Committee	Number of meetings attended out of Four meetings held during the FY 23-24
1.	Mr. Pankaj Bhayani	Non – Executive Independent Director	Member	1
2.	Mr. Jatan Shah (Appointed as on 30.01.2024)	Non – Executive Independent Director	Member	0
3.	Mr. Piyush I Tamboli	Executive Director	Member	4
4.	Mrs. Mamta Devi Raol	Non – Executive Independent Director	Member	3
5.	Mrs. Vishakha Tamboli	Non – Executive Non Independent Director	Member	0
6.	Mr. Saurabh Poddar	Non – Executive Independent Director	Chairman	4
7.	Mr. Vimal Ambani (Resigned as on 30.01.2024)	Non – Executive Independent Director	Mmenber	2
8.	Mr. Jainam Tamboli	Chief Financial Officer & Whole Time Director	Mmenber	4

During the year under review, Four Audit Committee Meetings were held on dates 26.04.2023, 10.08.2023, 04.11.2023, 30.01.2024

During the year under review, Company has not denied any personnel, access to the Audit Committee of the Company and the situation has not arisen to provide protection to "whistle blowers" from unfair termination and other unfair or prejudicial employment practices.

(4) NOMINATION AND REMUNERATION COMMITTEE:

- a) Brief Description of Term of Reference-
 - Formulation of the criteria for determining qualifications, positive attributes and independence of a director and recommend to the Board a policy, relating to the remuneration of the Directors, Key Managerial Personnel and other employee
 - Formulation of criteria for evaluation of Independent Directors and the Board;
 - Devising a policy on Board diversity;
 - Identifying persons who are qualified to become Directors and who may be appointed in senior management in accordance with the criteria laid down, and recommend to the Board their appointment and removal. The Company shall disclose the remuneration policy and the evaluation criteria in its Annual Report.
 - The terms of reference of the NRC are aligned with the terms of reference provided under Section 178 of the Companies Act, 2013 and Para A of Part D of Schedule II of the Listing Regulations.
- b) Composition, name of Members & Chairman, Meetings held during the year and attendance at meetings:

The Nomination and Remuneration Committee presently consists of Six member's i.e Four Non-executive Independent Directors, One Non Executive Director and One Executive Director. The Nomination and Remuneration Committee meets regularly as stipulated in Regulation 18 of the Listing Regulation. The Chief Financial Officer, Internal Auditors, Secretarial Officer and the Statutory Auditors are permanent invitees to the meetings of the Committee. The Secretarial Auditors and Cost Auditor are also invited to attend the Audit Committee Meetings, as and when required.

The details of composition of the Nomination and Remuneration Committee, meetings held during the year and attendance of members are as under:

Sr. No.	Name of Directors/Members	Category	Position held in the Committee	Number of meetings attended out of three meetings held during the FY 23-24
1.	Mr. Pankaj Bhayani	Non – Executive Independent Director	Chairman	0
2.	Mr. Jatan Shah (Appointed as on 30.01.2024)	Non –Executive Independent Director	Member	0
3.	Mr. Piyush I Tamboli	Executive Director	Member	3
4.	Mrs. Vishakha P Tamboli	Non – Executive Director	Member	3
5.	Mrs. Mamta Devi Raol	Non – Executive Independent Director	Member	3
6.	Mr. Saurabh Poddar	Non – Executive Independent Director	Member	3
7.	Mr. Vimal Ambani (Resigned as on 30.01.2024)	Non –Executive Independent Director	Member	1

During the year under review, three meetings of Nomination and Remuneration Committee were held on dates 26.04.2023, 10.08.2023, and 30.01.2024.

c) Performance Evaluation Criteria for Independent Directors

Performance Evaluation of Independent Directors is done by the entire Board of Directors except the Director whose evaluation is being done. The Board also evaluates if the Independent Directors fulfill the criteria of independence as laid down in the Companies Act, 2013, Rules framed there under and Regulation 17(10) of SEBI (Listing Obligations and Disclosure Requirements) Regulations, 2015, as amended from time to time. Performance evaluation of each Director was carried out based on the criteria as laid down by the Nomination & Remuneration Committee. The broad criteria followed for evaluation of performance of Directors includes aspects such as attendance at the meetings, participation and independence during the meetings, interaction with management, role and accountability, knowledge and proficiency etc. The performance evaluation of the Managing Director was based on business achievements of the company.

- d) Remuneration to Directors / Nomination and Remuneration Policy
 - ✓ Pecuniary relationship or transactions of non-executive directors During the year, the Non-Executive Directors of the Company had no pecuniary relationship or transactions with the Company.
 - Remuneration to Non Executive Director The Non-Executive Directors are paid remuneration by way of Sitting Fees. The Non Executive Directors are paid sitting fees for each meeting of the Board or Committee of Directors attended by them. Criteria for making payment to Non Executive Director are disseminated on the website of the Company www.ipcl.in.

Sr. No.	r. No. Category of Director		Sitting Fees
51.110.	Director		(in Rs.)
1.	Mrs. Vishakha P Tamboli	Non Executive Director	1,40,000
2.	Mr. Pankaj Bhayani	Non Executive Independent Director	53,000
3.	Mr. Vimal R Ambani	Non Executive Independent Director	1,26,000
4.	Mrs. Mamta Devi Raol	Non Executive Independent Director	1,64,000
5.	Mr. Jatan Shah	Non Executive Independent Director	
	(Appointed as on 30.01.2024)		
6.	Mr. Saurabh Poddar	Non Executive Independent Director	1,77,000

The details of sitting fees paid to Non-Executive Director are given in the below Table:

The appointment and remuneration of Chairman and Managing Director is governed by the recommendation of the Nomination and Remuneration Committee, resolution passed by the Board of Directors and shareholders of the Company. The break-up of the pay scale, performance bonus / commission and quantum of perquisites including, employer's contribution to PF, pension scheme, medical expenses, club fees etc. shall be decided and approved by the Board on the recommendation of the Committee and shall be within the overall remuneration approved by the shareholders wherever required. Annual increments are linked to performance and are decided by the Nomination and Remuneration Committee and recommended to the Board for approval thereof. The Nomination and Remuneration Policy is directed towards rewarding performance, based on review of achievements. It is aimed at attracting and retaining high caliber talent.

The Board has on recommendation of the Nomination and Remuneration Committee framed a policy on remuneration of Directors, Key Managerial Personnel and Senior Management Employees.

SR. NO.	PARTICULARS OF REMUNERATION	NAME OF MD/WTD/ MANAGER		TOTAL AMOU NT
		Chairman and Managing Director	Whole Time Directors	
	Gross salary	194.16	49.17	243.33
1	(a) Salary as per provisions contained in section 17(1) of the Income-tax Act, 1961	0	0	0
	(b) Value of perquisites u/s 17(2) Income-tax Act, 1961		0	0
	(c) Profits in lieu of salary under section 17(3) Income- tax Act, 1961	0	0	0
2	Stock Option	0	0	0
3	Sweat Equity	0	0	0
4	Commission - as % of profit	0	0	0
4	 others, specify (Commission on personal guarantee given to bank for credit facilities) 	22.48	0	22.48
5	Others, please specify	0	0	0
	Total	216.64	49.17	265.81

(Rs. in Lacs)

(5) STAKEHOLDERS' RELATIONSHIP COMMITTEE:

✓ Pursuant to the provisions of Section 178 of the Companies Act, 2013 read with Rule 6 of Companies (Meeting of Board and Its Power) Rules, 2014 and Regulation 20 of Securities And Exchange Board Of India (Listing Obligations And Disclosure Requirements) Regulations, 2015, Stakeholders' Relationship Committee is constituted as follows :

Sr.	Name of Members	Designation	Position
No			
1.	Mr. Pankaj Bhayani	Non – Executive Independent Director	Member
2.	Mr. Piyush I Tamboli	Executive Director	Member
3.	Mr. Saurabh Poddar	Non – Executive Independent Director	Member
4.	Mrs. Mamta Devi Raol	Non – Executive Independent Director	Member
5.	Mr. Jatan Shah	Non – Executive Independent Director	Chairman

The Committee met once on 30.01.2024.

- ✓ Ms. Hetal Kapadiya is designated as Compliance Officer of the Company.
- ✓ During the period under review, there was no shareholder compliant received, and there is no pending complaints.
- ✓ The Committee, inter alia, oversees and reviews all matters connected with the shares of the Company and looks into shareholders complaints like transfer of shares, non receipt of balance sheet, non receipt of declared dividend etc.
- ✓ The Committee oversees the performance and the working of the Secretarial Department and recommends measures for overall improvement in the quality of investor services.

(6) CORPORATE SOCIAL RESPONSIBILITY (CSR) COMMITTEE:

a) BRIEF OUTLINE ON CSR POLICY OF THE COMPANY:

- ✓ Company is contributing towards promoting quality of education, health, improvement in living standard and up liftmen of communities comprising weaker section, in nearby areas. Along with economic development, CSR also focuses on social and environmental development
- ✓ The Corporate Social Responsibility committee was formed pursuant to Section 135 of the Companies Act, 2013 read with the Companies (Corporate Social Responsibility Policy) Rules, 2014, to formulate and recommend to the Board, a Corporate Social Responsibility Policy indicating the activities to be undertaken by the Company as specified in Schedule VII of the Act, to recommend the amount of expenditure to be incurred on such activities and to monitor the Corporate Social Responsibility Policy of the Company from time to time. The Corporate Social Responsibility Policy of the Company from time to time.

b) Brief Description of Term of Reference

- ✓ Formulating and recommending to the Board, the CSR policy and indicating activities to be undertaken;
- ✓ Decide the CSR Projects or Programs to be taken up by the Company either directly or through registered trust or registered society or a Company established by the Company or its holding or subsidiary or associate Company under Section 8 of the Act or otherwise;
- Place before the Board the CSR projects or programs proposed to be taken up by the Company for approval, each year;
- ✓ Define and monitor the Budgets for the carrying out the Projects or Programs;

- ✓ Recommending the amount of expenditure for the CSR activities;
- ✓ Oversee the progress of the CSR Projects or Programs rolled out under this Policy as may be required;
- ✓ Submit a Report to the Board on all CSR Activities undertaken during the Financial Year; and
- ✓ Monitor and Review the implementation of the CSR Policy.

c) COMPOSITION

Sr. No.	Name of Members	Designation	Position
1.	Mr. Piyush I Tamboli	Executive Director	Chairman
2.	Mrs. Vishakha P Tamboli	Non-Executive Non Independent Director	Member
3.	Mr. Jatan Shah	Non – Executive Independent Director	Member
4.	Mrs. Mamta Devi Raol	Non – Executive Independent Director	Member
5.	Mr. Jainam Tamboli	Whole Time Director & Chief Financial Officer	Member

During the period under review, the committee met once on 26.04.2023.

(7) INDEPENDENT DIRECTORS' MEETING:

 ✓ Section 149(8) of the Companies Act, 2013 requires Independent Directors on the Board of Directors to abide by the provisions specified in SCHEDULE IV of the Companies Act which defines CODE FOR INDEPENDENT DIRECTORS. It is further stated that the Code is a guide to professional conduct for independent directors. Clause VII of Schedule IV of the Companies Act, 2013 read with Regulation 25(3) of SEBI (LODR) Regulations, 2015 states that the Independent Directors of the company shall hold at least one meeting in a year, without the attendance of non-independent directors and members of management.

Accordingly, the Separate Meeting of Independent Director was held on 30.01.2024, inter alia, to:

- ✓ Evaluate the performance of the Non Independent Directors and Board of Directors as a Whole;
- ✓ Evaluate the performance of the Chairman of the Company, taking into account the views of the Executive and Non Executive Directors; and
- ✓ Evaluate the quality, content and timelines of flow of information between the Management and the Board that is necessary for the Board to effectively and reasonably perform its duties.

The details of last three Annual General Meetings held are provided as under:

Financial Year	Location	Day/Date/Time	No. of Special Resolution
2020-21	Through Video Conferencing from	Wednesday	No Special Resolution
	Registered Office of Company at	04.08.2021	
	Nari Road, Bhavnagar	4.30 PM	
2021 – 22	Efcee Sarovar Portico – Sarovar	Thursday	2
	Hotels, Iscon Mega City, Opp.	29.09.2022	
	Victoria Park, Bhavnagar, Gujara	4:00 PM	
2022 – 23	Efcee Sarovar Portico – Sarovar	Thursday	3
	Hotels, Iscon Mega City, Opp.	21.09.2022	
	Victoria Park, Bhavnagar, Gujara	4:30 PM	

a) EGM & Postal Ballot : There was no Extra Ordinary General Meeting held during year

(9) MEANS OF COMMUNICATION

Quarterly and Half Yearly Results	Published in The Indian Express, Mumbai and Financial Express, Ahmedabad	
Any Website where displayed	www.ipcl.in	
Whether it displays official news releases and presentations made	Not Applicable	
to institutional investors or to the analysts.		
Whether Management Discussion & Analysis is a part of the	Yes	
Annual Report		

(10) GENERAL SHAREHOLDER INFORMATION:

- a) 49th Annual General Meeting
 - AGM-49th Annual General Meeting
 - Date -29th August, 2024
 - Time-6.00 p.m.
 - Venue Hotel Sarovar Portico, Bhavnagar
- b) Financial Year: April 01, 2023 to March 31, 2024
- c) Dividend Payment Date: The proposed dividend, if approved at the ensuing Annual General Meeting will be distributed after 30 days from date of AGM. Date of Book Closure: As Given in the Notice Attached.
- d) Listing Details :-
 - Name and Address of Stock Exchange-

Equity Shares are listed on the following Stock Exchanges:

Bombay Stock Exchange Limited, Phiroze Jeejeebhoy Towers, Dalal Street, Mumbai – 400 001.

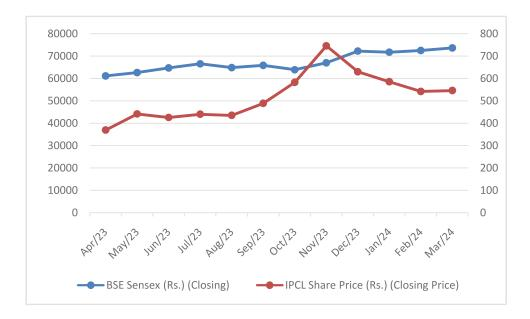
The Annual Listing Fees for the year 2024-25 has been paid to the said Stock Exchanges.

- Stock Code on Bombay Stock Exchange Ltd 504786
- ISIN Number : INE155E01016
- Market Price Data:

Period	Sensex	(Rs.)	IPCL Share	e Price (Rs.)
	HIGH	LOW	HIGH	LOW
Apr-23	59131.16	61209.46	390.9	285
May-23	61301.61	63036.12	464	351.55
Jun-23	62736.47	64768.58	463	395
Jul-23	64836.16	67619.17	459.85	413.1
Aug-23	66532.98	66658.12	468	403.8
Sep-23	64855.51	67927.23	532.8	427.05
Oct-23	65813.42	66592.16	638.3	470
Nov-23	63829.87	67069.89	750	541
Dec-23	67181.15	72484.34	765	610.55
Jan-24	72218.39	73427.59	727	574.1
Feb-24	71998.78	73413.93	614	515
Mar-24	72606.31	74245.17	620	484.2

• Share Performance of the Company in comparison to BSE Sensex:

Period	BSE Sensex (Rs.) (Closing)	IPCL Share Price (Rs.) (Closing Price)
Apr-23	61112.44	369.3
May-23	62622.24	441.35
Jun-23	64718.56	425.7
Jul-23	66527.67	440.3
Aug-23	64831.41	435.2
Sep-23	65828.41	489
Oct-23	63874.93	582.75
Nov-23	66988.44	746.05
Dec-23	72240.26	630.05
Jan-24	71752.11	585.4
Feb-24	72500.3	542.05
Mar-24	73651.35	546



• Registrar and Transfer Agents:

MCS SHARE TRANSFER AGENT LIMITED

201, Shatdal Complex, Opp. Bata Show Room, Ashram Road, Ahmadabad, Gujarat 380 009.

TELEPHONES: 079 26580461 to 63;

E-mail: mcsstaahmd@gmail.com, mcsahmd@gmail.com

- Share Transfer System:
 - ✓ The Company's shares are traded on the Stock Exchanges in Demat mode.
 - ✓ In accordance with the proviso to Regulation 40(1) of the Listing Regulations, effective from April 01, 2019, transfers of shares of the Company shall not be processed unless the shares are held in the dematerialized form with a depository. Accordingly, shareholders holding equity shares in physical form are urged to have their shares dematerialized so as to be able to freely transfer them and participate in various corporate actions.
 - ✓ In Demat Mode, the transfers are effected through National Securities Depository Limited (NSDL) and Central Depository Services (India) Limited (CDSL).
 - ✓ Your Company obtains a yearly Compliance Certificate from a Company Secretary in Practice as required under Regulation 40(9) of the SEBI Listing Regulations and file a copy of the said Certificate with the Stock Exchanges.
 - ✓ Pursuant to Regulation 7(3) of the SEBI Listing Regulations, Compliance Certificate, duly signed by the Compliance Officer and the authorized representative of the Company's RTA confirming that all activities in relation to share transfer facility are being maintained by the RTA for the year ended 31st March 2024 have been duly submitted to the Stock Exchanges.

CATEGORY	NO. OF SHARES	PERCENTAGE (%)
	HELD	SHAREHOLDING
Promoters & Promoter Group	2595626	51.91 %
Nationalized Banks		
Financial Institutions		
Non Resident Indian	161802	3.24%
Government Companies and State Corporations (IEPF)	19,364	0.39%
Non Institution –Individual (Public)	21,20,204	42.41%
Others	103004	2.05%
TOTAL	500000	100%

• Distribution of Shareholdings as on March 31, 2024

Category wise Shareholding as on 31.03.2024

NUMBER OF SHARES	NO. OF HOLDERS		SHARES HEI	.D
HELD	NO.	%	NO.	%
Up to 500	3034	6.4703	323513	82.5578
501 to 1000	314	5.0450	252251	8.5442
1001 to 2000	162	4.8578	242892	4.4082
2001 to 3000	48	2.4254	121268	1.3061
3001 to 4000	33	2.3952	119759	0.8980
4001 to 5000	19	1.6912	84562	0.5170
5001 to 10000	37	5.1698	258491	1.0068
10001 to 50000	20	8.5306	426529	0.5442
50001 to 100000	1	1.9192	95959	0.0272
10001 and above	7	61.4955	3074776	0.1905
TOTAL	3675	100.00	5000000	100.00

- Dematerialization of Shares and Liquidity
 - ✓ 99.36% of the Company's share capital is held in dematerialized form as on March 31, 2024. The Company's shares are regularly traded on BSE Limited. The break-up of equity shares held in Physical and dematerialized form as on March 31, 2024, is given below:

Category	No. of Shares	Percentage
NSDL	4098473	81.97
CDSL	869776	17.04
Physical	31751	0.64

✓ Address of Registrar for Dematerialisation of Shares:

MCS SHARE TRANSFER AGENT LIMITED
201, Shatdal Complex, Opp. Bata Show Room, Ashram Road,
Ahmadabad, Gujarat 380 009.
TELEPHONES: 079 26580461 to 63;
E-mail:mcsstaahmd@gmail.com,mcsahmd@gmail.com
uteten ding ADRs/CDRs/Convertible Werrents er envertible

- Outstanding ADRs/GDRs/Convertible Warrants or any convertible Instruments: N.A.
- Factory/Plant & Address for correspondence with the Company::

Investment and Precision Castings Limited
Nari Road,
Bhavnagar-364006

• Credit Ratings:

The Company has obtained Annual Credit Rating from CARE Rating Limited, pursuant to an Agreement between CARE Limited and IPCL. CARE has rated the Company as BBB- for long-term' and A3 for short-term' [fund base and non-fund base bank facilities].

11. OTHER DISCLOSURE:

a) The Company has formulated a policy on dealing with Related Party Transactions and has been uploaded on the website of the Company at www.ipcl.in. The Board of Directors has entrusted responsibility on the Audit Committee to grant omnibus approval for the transactions which are repetitive in nature and to confirm that they meet the criteria of having entered into ordinary course of business and at arm's length basis. Related party transactions have been disclosed under Note 38 to the Accounts for the year under review. A Statement in summary form of transactions with related parties in the ordinary course of business is placed periodically before the Audit Committee/Board for review and approval. None of the transactions with any related parties were in conflict with the Company's interest.

Also as required under Regulation 23(9) of SEBI (LODR) Regulations 2015, a statement in the prescribed form is submitted with stock exchange on half yearly basis and same is also placed on website of the Company www.ipcl.in

b) During the year under review, no penalty was imposed on the Company by any authority; however a fine of was imposed by Bombay Stock Exchange for delay in appointment of Independent Director on Board as Regulation 17 of SEBI (LODR) 2015. The Company has complied with all the requirements of the provisions of the Listing Regulations, as well as regulations and guidelines of SEBI, as issued from time to time and applicable to the Company

c) In line with Regulation 22 of the Listing Regulations and Section 177 of the Act, Whistle Blower Policy/ Vigil Mechanism has been formulated for Directors and employees to report genuine concerns about unethical behavior, actual or suspected fraud or violation of the Company's Code of Conduct. The mechanism provides for adequate safeguard against victimization of Director(s)/employee(s) who avail the mechanism, by providing for direct access to the Chairman of the Audit Committee in exceptional cases. No person has been denied access to the Chairman of the Audit Committee. The Policy is available on the Company's website at www.ipcl.in

During the year under review, no complaint has been received under the Vigil Mechanism /Whistle Blower Policy.

- d) The Company has in place a Code of Conduct for Prevention of Insider Trading and Code of Practices and Procedures for Fair Disclosure of Unpublished Price Sensitive Information to regulate, monitor and report trading by Insiders as prescribed under SEBI (Prohibition of Insider Trading) Regulations, 2015, as approved by the Board of Directors.
- e) In terms of regulation 16 of the Listing Regulations, the Company has in place a policy on Determining Material Subsidiary, approved by the Board and the same has been displayed on the Company's website at www.ipcl.in
- f) Certificate from Company Secretary in Practice on Non-Disqualification of Directors of the Company:

A Certificate has been received from M/s. Devesh Mehta & Company., Practicing Company Secretary, that none of the Directors on the Board of the Company have been debarred or disqualified from being appointed or continuing as Directors of companies by the Securities and Exchange Board of India, Ministry of Corporate Affairs or any such Statutory Authority.

The same forms part of this annual report.

g) Fees Paid to Statutory Auditors

The details of fees paid by the Company to the statutory auditor is mentioned in Note No. 30of the Standalone Financial Statements.

h) Disclosures in Relation to Sexual Harassment of women at workplace (Prevention, Prohibition and Redressal) Act, 2013:

Company has in place prevention of Sexual Harassment Policy in line with the requirements of the Sexual Harassment of Women at Workplace (Prevention, Prohibition and Redressal) Act, 2013 and rules framed thereunder. All women employees (permanent, contract, temporary, trainees) are covered under the policy. Internal Complaints Committee has been set up to receive complaints, investigate the matter and report to the management for Redressal of complaints of sexual harassment. During the year under review, no complaints were received by the committee.

There was no complaint filed during the year, neither there is any pending compliant with the Company and Committee.

- i) The Company does not have any exposure of any commodity and accordingly, no hedging activities for the same are carried out.
- j) The Company has fully complied with the Mandatory Requirements of Listing Regulations.
- k) There was no preferential allotment or qualified institutions placement as specified under Regulation 32 (7A), hence Details of utilization of funds raised through preferential allotment or qualified institutions placement as specified under Regulation 32 (7A) is not required to be provided.

- I) There was no instance where, board had not accepted any recommendation of any committee of the board which is mandatorily required, in the relevant financial year.
- m) Adoption of non-mandatory requirements of the Listing Regulations is being reviewed by the Board from time-to-time.

12. DETAILS OF ADOPTION OF NON-MANDATORY (DISCRETIONARY REQUIREMENTS)

- a) Non-mandatory (discretionary) requirements under Regulation 27 of the Listing Regulations.
 - The status of compliance with non-mandatory requirements of the Listing Regulations is as under:
 - The Board

The requirements relating to maintenance of office and reimbursement of expenses of Non-Executive Chairman is not applicable to the Company since the Chairman of the Company is an Executive Director.

Shareholders Right

The Company has not adopted the practice of sending out half-yearly declaration of financial performance to shareholders. Quarterly results as approved by the Board are disseminated to Stock Exchange and updated on the website of the Company.

Modified opinion(s) in Audit Report

There are no modified opinions in audit report.

Reporting of an Internal Auditor

In accordance with the provisions of Section 138 of the Companies Act, 2013, the Company has appointed an Internal Auditor who reports to the Audit Committee. Quarterly internal audit reports are submitted to the Audit Committee which reviews the audit reports and suggests necessary action.

13. DISCLOSURE OF COMPLIANCE WITH THE CORPORATE GOVERNANCE REQUIREMENTS AS SPECIFIED IN REGULATIONS 17 TO 27 AND CLAUSES (B) TO (I) OF SUB-REGULATION (2) OF REGULATION 46 OF THE LISTING REGULATIONS

• The Board of Directors periodically reviews the compliance of all applicable laws. The Company has complied with all the mandatory requirements of the Code of Corporate Governance as stipulated as specified in Regulations 17 to 27 and clauses (b) to (i) of sub-regulation (2) of regulation 46 of the listing regulations.

• The disclosure as required, is given in the below table

Sr	Particulars	Regulation Number	Compliance status (Yes/No/NA)
1	Independent director(s) have been appointed in terms of specified criteria of 'independence' and/or 'eligibility'	Yes	
2	Board composition	17(1), 17(1A) & 17(1B)	Yes
3	Meeting of Board of directors	17(2)	Yes
4	Quorum of Board meeting	17(2A)	Yes
5	Review of Compliance Reports	17(3)	Yes
6	Plans for orderly succession for appointments	17(4)	Yes
7	Code of Conduct	17(5)	Yes
8	Fees/compensation	17(6)	Yes
9	Minimum Information	17(7)	Yes
10	Compliance Certificate	17(8)	Yes
11	Risk Assessment & Management	17(9)	Yes
12	Performance Evaluation of Independent Directors	17(10)	Yes
13	Recommendation of Board	17(11)	Yes
14	Maximum number of Directorships	17A	Yes
15	Composition of Audit Committee	18(1)	Yes
16	Meeting of Audit Committee	18(2)	Yes
17	Composition of nomination & remuneration committee	19(1) & (2)	Yes
18	Quorum of Nomination and Remuneration Committee meeting	19(2A)	Yes
19	Meeting of Nomination and Remuneration Committee	19(3A)	Yes
20	Composition of Stakeholder Relationship Committee	20(1), 20(2) & 20(2A)	Yes
21	Meeting of Stakeholders Relationship Committee	20(3A)	Yes
22	Composition and role of risk management committee	21(1),(2),(3),(4)	NA
23	Meeting of Risk Management Committee	21(3A)	NA
24	Vigil Mechanism	22	Yes
25	Policy for related party Transaction	23(1),(1A),(5),(6),(7) & (8)	Yes
26	Prior or Omnibus approval of Audit Committee for all related party transactions	23(2), (3)	Yes
27	Approval for material related party transactions	23(4)	NA

	Disclosure of aslated as at stronger at is a second stronger]
28	Disclosure of related party transactions on consolidated basis	23(9)	Yes
29	Composition of Board of Directors of unlisted material Subsidiary	24(1)	NA
30	Other Corporate Governance requirements with respect to subsidiary of listed entity	24(2),(3),(4),(5) & (6)	Yes
31	Annual Secretarial Compliance Report	24(A)	Yes
32	Alternate Director to Independent Director	25(1)	NA
33	Maximum Tenure	25(2)	Yes
34	Meeting of independent directors	25(3) & (4)	Yes
35	Familiarization of independent directors	25(7)	Yes
36	Declaration from Independent Director	25(8) & (9)	Yes
37	D & O Insurance for Independent Directors	25(10)	NA
38	Memberships in Committees	26(1)	Yes
39	Affirmation with compliance to code of conduct from members of Board of Directors and Senior management personnel	26(3)	Yes
40	Disclosure of Shareholding by Non-Executive Directors	26(4)	Yes
41	Policy with respect to Obligations of directors and senior management	26(2) & 26(5)	Yes

14. DECLARATION SIGNED BY THE CHIEF EXECUTIVE OFFICER STATING THAT THE MEMBERS OF BOARD OF DIRECTORS AND SENIOR MANAGEMENT PERSONNEL HAVE AFFIRMED COMPLIANCE WITH THE CODE OF CONDUCT OF BOARD OF DIRECTORS AND SENIOR MANAGEMENT

• The Company has adopted a Code of Conduct for its Board and Senior Employees as per Listing Regulations and the same is available at the Company's website. Also the Code of Conduct for Board of Directors and Senior Management in terms of Regulation 17(5) of Listing Regulations have been reviewed by the Board of Directors. All Members of the Board and Senior Management Personnel have affirmed compliance with the said Code of Conduct for the Financial Year 2023- 24. A declaration to that effect, signed Managing Director forms part of this Report. The Code of Conduct is also available on the website of Company www.ipcl.in

CERTIFICATE OF NON-DISQUALIFICATION OF DIRECTORS

(Pursuant to Regulation 34(3) and Schedule V Para C clause (10)(i) of the SEBI (Listing Obligations and Disclosure Requirements) Regulations, 2015)

To,

The Members,

INVESTMENT & PRECISION CASTINGS LIMITED

Nari Road, Bhavnagar, Gujarat-364006, India

I have examined the relevant registers, records, forms, returns and disclosures received from the Directors of M/S. **INVESTMENT & PRECISION CASTINGS LIMITED** having **CIN: L27100GJ1975PLC002692** and having registered office at Nari Road, Bhavnagar, Gujarat-364006, India (hereinafter referred to as 'the Company'), produced before me by the Company for the purpose of issuing this Certificate, in accordance with Regulation 34(3) read with Schedule V Para-C Sub clause 10(i) of the Securities Exchange Board of India (Listing Obligations and Disclosure Requirements) Regulations, 2015.

In my opinion and to the best of my information and according to the verifications (including Directors Identification Number (DIN) status at the portal of MCA i/e. www.mca.gov.in) as considered necessary and explanations furnished to me / us by the Company & its officers, I/We hereby certify that none of the Directors on the Board of the Company as stated below for the Financial Year ending on 31st March, 2024 have been debarred or disqualified from being appointed or continuing as Directors of companies by the Securities and Exchange Board of India, Ministry of Corporate Affairs.

Sr. No.	Name of Director	DIN	Date of appointment at current designation
1	PIYUSH INDULAL TAMBOLI	00146033	01/06/2013
2	PANKAJ NAGINDAS BHAYANI	07753850	21/09/2023
3	VISHAKHA PIYUSHBHAI TAMBOLI	06600319	07/08/2013
4	PRATAPKUMAR PANDURANGARAO BOLISETTY	08065764	24/05/2018
5	JATAN GIRISHBHAI SHAH	10479421	04/04/2024
6	MAMTADEVI LOKENDRASINH RAOL	00699439	04/08/2021
7	JAINAM PIYUSHBHAI TAMBOLI	07680976	04/04/2024
8	SAURABH PODDAR	00032858	14/11/2022

Ensuring the eligibility of for the appointment / continuity of every Director on the Board is the responsibility of the management of the Company. Our responsibility is to express an opinion on these based on our verification. This certificate is neither an assurance as to the future viability of the Company nor of the efficiency or effectiveness with which the management has conducted the affairs of the Company.

Date: 22.04.2024 Place: Bhavnagar For, Devesh Mehta & Associates Company Secretaries

Devesh Upendrabhai Mehtal Proprietor COP: 16649 Mem No: A45544 Peer Review Registration Number: 1766/2022 UDIN: A045544F000213041

TRANSFER OF SHARES AND UNPAID/UNCLAIMED DIVIDEND TO INVESTOR EDUCATION AND PROTECTION FUND:

Pursuant to the provisions of Sections 124 and 125 of the Act, read with the Investor Education and Protection Fund Authority (Accounting, Audit, Transfer and Refund) Rules, 2016, as amended (IEPF Rules), the unpaid/unclaimed dividends lying unpaid/ unclaimed for the period of the seven (7) years from the date of transfer to the unpaid/unclaimed dividend Account of the Company are liable to be transferred to the Investor Education Protection Fund (IEPF) established by the Central Government, after completion of seven (7) years.

During the F.Y. 2023-24 the Company has transferred the unpaid/unclaimed dividend lying in the unpaid/unclaimed dividend account of F.Y. 2016-17 for the period of seven years, to the IEPF.

Further pursuant to the aforesaid provisions the shares in respect of which dividend has not been paid/claimed for the consecutive period of seven (7) years or more are also required to be transferred to the demat account of the IEPF Authority. The said requirement does not apply to shares in respect of which there is a specific order of Court, Tribunal or Statutory Authority, restraining any transfer of shares.

The shareholders who have a claim on above transferred unpaid/unclaimed dividend and/or shares may claim the same from IEPF Authority by submitting an online application in the prescribed IEPF Form-5, available on the web link: www.iepf.gov.in and sending the physical copy of the same duly signed along with the requisite documents enumerated in the form IEPF Form-5, to the Company.

No claims shall lie against the Company in respect of the dividend/shares so transferred.

Following is the information relating to various unclaimed /unpaid dividends and the dates by which they can be claimed by the shareholders:

FINANCIAL YEAR	DATE OF DECLARATION	DATE TRANSFER AMOUNT TO UNCLAIMED/UNPAID DIVIDEND ACCOUNT	AMOUNT OF UNPAID/ UNCLAIMED DIVIDEND 31.3.2023	LAST DATE FOR CLAIMING THE UNPAID/UNCLAIMED DIVIDEND	Due Date for transfer to IEPF
2015-2016	26.07.2016	15.08.2017	52 <i>,</i> 928	25.07.2023	25.08.2023
2016-2017	11.07.2017	13.09.2018	85 <i>,</i> 545	10.07.2024	10.08.2024
2017-2018	09.08.2018	31.10.2019	160,612	08.08.2025	08.09.2025
2018-2019	26.09.2019	03.11.2020	92 <i>,</i> 348	25.09.2026	25.10.2026
2019-2020	29.09.2020	08.09.2021	5,497	28.09.2027	28.10.2027
2020-2021	04.08.2021	03.11.2021	60,257	03.08.2028	03.09.2028
2021-2022	29.09.2022	28.11.2022	27,180	28.11.2029	28.12.2029
2022-2023	21.09.2023	20.10.2023	8,656	20.10.2030	19.11.2023

CERTIFICATE OF COMPLIANCE OF CODE OF CONDUCT BY BOARD OF DIRECTORS AND SENIOR MANAGEMENT PERSONNEL

I, **Mr. Piyush I Tamboli, Managing Director** of the Company hereby certify that the Board of Directors and the Senior Management Personnel have affirmed compliance of the Code of Conduct of the Company for the Financial Year 2023-24.

For and on behalf of Board, For, INVESTMENT & PRECISION CASTINGS LIMITED

> Mr. Piyush Tamboli, Chairman & Managing Director DIN : 00146033

Date: 29th May, 2024 Place: Bhavnagar

MD, CFO & CEO CERTIFICATION

To,

The Board of Directors,

INVESTMENT & PRECISION CASTINGS LTD

- A. We have reviewed the attached financial statements and the cash flow statement for the year ended on 31st March 2024. To the best of our knowledge and belief, we certify that,
 - I. These statements do not contain any materially un-true statement or omit any material fact or contain statements that might be misleading;
 - II. These statements together present a true and fair view of the Company's affairs and are in compliance with existing accounting standards, applicable laws and regulations.
- B. There are, to the best of our knowledge and belief, no transactions entered into by the company during the year which are fraudulent, illegal or violative of the company's code of conduct.
- C. We accept the responsibility for establishing and maintaining internal controls and we have evaluated the effectiveness of the internal control systems of the company. We certify that no deficiencies in the design or operation of internal control were found.
- D. We have indicated to the auditors about;
 - I. No significant changes in internal control during the year,
 - II. No significant changes in accounting policies during the year,
 - III. No instances of any fraud during the year under review.

Date: 29.05.2024 Place: Bhavnagar Mr. Piyush I Tamboli Chairman and Managing Director DIN-00146033 Mr. Jainam Tamboli Chief Financial Officer & Whole Time Director DIN : 07680976 Global Investment Casting Market will have Steady and Robust Growth in recent years and is anticipated to maintain this positive progression until 2032. One notable trend within the Investment Casting market is the growing preference for sustainable and eco-friendly products

By 2031, the global Investment Casting market size is projected to reach \$27.47 billion when compared to the figures observed in 2023 \$ 18.30 billion, displaying 5.20% Compound Annual Growth rate.

The automotive and aerospace industries are experiencing a growing demand for lightweight components to improve fuel efficiency and reduce emissions. Investment casting offers the capability to produce intricate and lightweight parts with excellent mechanical properties. For example, investment casting is widely used in the aerospace sector to manufacture turbine blades, where weight reduction is critical for enhancing engine performance.

SWOT Analysis

STRENGTHS

- Advanced manufacturing capabilities in investment casting.
- Diverse industry applications including automotive, aerospace, and medical.
- High-quality and complex casting production.
- Dedicated aerospace and defense plant approved by a leading USA-based aerospace company.

- Dependency on specific industries may risk exposure to sector downturns.
- Highly capital intensive for setting up manufacturing facilities.



WEAKNESSES



OPPORTUNITIES

- Expansion into new markets and industries.
- Technological advancements improving efficiency and quality.
- Growing demand for precision castings in emerging markets.
- Under "Make in India," significant business opportunities in defense as the government promotes local manufacturing.
- Initiatives for carbon credits through windmills, solar, and natural gas installations, meeting USA and Europe customer requirements.

- Economic downturns affecting key industries.
- Increasing competition from global players.
- Fluctuating raw material prices impacting costs.



THREATS

Operational Review

1. Key Projects and Developments

Complex Aluminum casting project for critical application in the field of civil and defense aviation for foreign OEM and Government PSUs.

Vacuum Investment casting in super alloy material developed for defense aero engine sub systems and more.

2. Technological Advancements

Complex ceramic core development for Nickel Based super alloy castings.

Market and Industry Analysis

I&PCL has majority market share in Passenger and commercial Vehicle along with significant share in all other vehicle categories. The Automobile Sector for Investment casting is witnessing stiff competition from competitors which can increase pricing Pressure. Management has deployed sustainable policies to maintain the business and get new opportunities through best Quality, Cost and Delivery functions. There is significant opportunity to grow in the nonautomotive sectors such as Instrumentation, Power Generation, Pumps and Valves, Medical, Turbo Chargers, etc, this comes with challenges such as complex parts, low volume and high variety product mix, special processes that IPCL is well placed to overcome through improvements in processes and infrastructure and is determined to increase the market share in these segments.

Future Plans and Strategies

1. Growth Strategies

To explore high end application parts having better value addition from Non-Automotive Market

To focus on business opportunity in domestic and international market clientele from Aerospace and Defense Industry.

2. Upcoming Projects

Projects from various segments like Agriculture, Off Road, Instrumentation, Railway and Automotive, Medical are under active discussion and in the conclusive stage

INDEPENDENT AUDITORS' CERTIFICATE ON CORPORATE GOVERNANCE

To,

The Board of Directors,

INVESTMENT & PRECISION CASTINGS LTD

 We have examined the compliance of conditions of Corporate Governance by Investment & Precision Castings Limited ("the Company") for the year ended 31st March, 2024 as stipulated in regulations 17 to 27 and clause (b) to (i) of regulation 46 (2) and para C, D and E of schedule V of the SEBI (Listing Obligations and Disclosure Requirements) Regulation, 2015 ("Listing Regulations").

MANAGEMENTS' RESPONSIBILITY

2. The compliance of conditions of Corporate Governance is the responsibility of the management of the Company. This responsibility includes the design, implementation and maintenance of internal control and procedures to ensure the compliance with the conditions of the Corporate Governance stipulated in Listing Regulations.

AUDITORS' RESPONSIBILITY

- 3. Our responsibility is limited to examining the procedures and implementation thereof, adopted by the company for ensuring compliance with the conditions of the corporate governance. It is neither an audit nor an expression of opinion on the financial statements of the company.
- 4. We have examined the books of account and relevant records and documents maintained by the Company for the purposes of providing reasonable assurance on the compliance with Corporate Governance requirements by the Company.
- 5. We have carried out an examination of the relevant records of the Company in accordance with the Guidance Note on Certification of Corporate Governance issued by the Institute of the Chartered Accountants of India ("ICAI") and Standards on Auditing specified under section 143(10) of the Companies Act, 2013, in so far as applicable for the purpose of this certificate and as per the Guidance Note on Reports or Certificates for Special Purposes issued by the ICAI which requires that we comply with the ethical requirements of the Code of Ethics issued by the ICAI.
- 6. We have complied with the relevant applicable requirements of the Standard on Quality Control (SQC) 1, Quality Control for Firms that Perform Audits and Reviews of Historical Financial Information, and Other Assurance and Related Services Engagements.

OPINION

- 7. Based on our examination of the relevant records and according to the information and explanations provided to us and the representation provided by the Management, we are of the opinion that the Company has complied with the conditions of Corporate Governance as stipulated in Listing Regulations for the year ended 31st March, 2024.
- 8. We state that such compliance is neither an assurance as to the future viability of the Company nor of the efficiency or effectiveness with which the management has conducted the affairs of the Company.

RESTRICTION ON USE

9. The certificate is addressed and provided to the members of the Company solely for the purpose of enabling the Company to comply with the requirement of the Listing Regulations and should not be used by any other person or for

any other purpose. Accordingly, we do not accept or assume any liability or any duty of care for any other purpose or to any other person to whom this certificate is shown or into whose hands it may come without our prior consent in writing. We have no responsibility to update this certificate for events and circumstances occurring after the date of this certificate.

Restriction on Use

10. The certificate is addressed and provided to the members of the Company solely for the purpose of enabling the Company to comply with the requirement of the Listing Regulations and should not be used by any other person or for any other purpose. Accordingly, we do not accept or assume any liability or any duty of care for any other purpose or to any other person to whom this certificate is shown or into whose hands it may come without our prior consent in writing. We have no responsibility to update this certificate for events and circumstances occurring after the date of this certificate.

For **PARK&COMPANY**

Chartered Accountants FRN: 116825W

Bhavnagar 29th May, 2024

ASHISH DAVE

Partner Membership No. 170275 UDIN: 22170275AJUGYO3395

Annual Report on CSR Activities

[Pursuant to Section 135 of the Companies Act, 2013 ('the Act') & Rules made thereunder]

Brief outline on CSR Policy of the Company:- A brief outline of the company's CSR policy, including over view of projects or programs proposed to be undertaken and a reference to the web-link to the CSR policy and projects or programs:

The Board of Directors (here in referred as the "Board") of the Company has adopted a CSR policy which lays down the guidelines and mechanism for undertaking various programs for the development of the Society. The Policy also indicates the activities to be undertaken by the Company within the broad framework of Schedule VII to the Act, as in force and as amended from time to time which includes promotion of education, providing preventive health care & sanitation, creating livelihoods for community, supporting the community in times of natural calamities, providing monetary support to the deserving students etc.

1. Composition of CSR Committee:

SR. No.	Name of Director	Designation/Nature of Directorship	Number of meetings of CSR held during the year	Number of meetings of CSR Committee attended during the year.
1.	Mr. Piyush I Tamboli	Executive Director	1	1
2.	Mrs. Vishakha P Tamboli	Non-Executive Non Independent Director	1	1
3.	Mr. Jatan Shah Non –Executive Independent Director		1	1
4.	Mrs. Mamta Devi Raol	Non –Executive Independent Director	1	0
5.	Mr. Jainam Tamboli	Whole Time Director & CFO	1	1

- 2. Provide the web-link where Composition of CSR committee, CSR Policy and CSR projects approved by the board are disclosed on the website of the company:- www.ipcl.in
- 3. Provide the details of Impact assessment of CSR projects carried out in pursuance of sub-rule (3) of rule 8 of the Companies (Corporate Social responsibility Policy) Rules, 2014, if applicable (attach the report):- N.A
- 4. Details of the amount available for set off in pursuance of sub-rule (3) of rule 7 of the Companies (Corporate Social responsibility Policy) Rules, 2014 and amount required for set off for the financial year, if any:- N.A
- 5. Average net profit of the company as per section 135(5):- 267.86 Lacs
- 6. (a) Two percent of average net profit of the company as per section 135(5):-5.36 Lacs*
 - (b) Surplus arising out of the CSR projects or programmers or activities of the previous financial years: N.A
 - (c) Amount required to be set off for the financial year, if any: -0.00
 - (d) Total CSR obligation for the financial year (7a+7b-7c):-5.36 Lacs*

* Company has spent Rs. 2 Lacs Excess towards CSR activity which shall be carrying forwarded to this year (F.Y. 2024-25).

7 (a) CSR amount spent or unspent for the financial year:

Total Amount	Amount Unspent (in Rs.)					
Spent for the Financial Year (in Rs.)	Total Amount Unspent CSR A section	Account as per underSche		Amount transferred to any fund specifie InderSchedule VII as per second proviso section 135(5)		
	Amount	Date of transfer	Name of the Fund	Amount.	Date of transfer	
5,36,000/-	N.A	N.A	N.A	N.A	N.A	

- (b) Details of CSR amount spent against ongoing projects for the financial year: N.A
- (c) Details of CSR amount spent against other than ongoing projects for the financial year:
- (d) Amount spent in Administrative Overheads: N.A
- (e) Amount spent on Impact Assessment, if applicable: N.A
- (f) Total amount spent for the Financial Year (8b+8c+8d+8e):-7.36 Lacs
- (g) Excess amount for set off, if any-2.00 Lacs

1)	(2)	(3)	(4)	(5)		(6)	(7)	(8)	
Sr. No	Name of the Project	Items for the list of activities in schedule VII to the Act.	Local Area (Yes/N o)			Amount Spent for the Project	Mode of Implementation Direct(Yes/No)	Mode of Implementation – Through Implementing Agency.	
				State	District			Name	CSR Registration Number
1.	Promotion of education, Promotion of health care & sanitation, creating livelihoods for community , Natural Calamity Support	Promotion of education, Promotion of health care & sanitation, creating livelihoods for community , Natural Calamity Support	Yes	Gujarat	Bhavnagar	7.36 Lacs	No	Tamboli Foundation	CSR00002827

- 8. (a) Details of Unspent CSR amount for the preceding three financial years: N.A
 - (b) Details of CSR amount spent in the financial year for ongoing projects of the preceding financial year(s):N.A
- 9. In case of creation or acquisition of capital asset, furnish the details relating to the asset so created or acquired through CSR spent in the financial year;-

(asset-wise details).

- (a) Date of creation or acquisition of the capital asset(s) N.A
- (b) Amount of CSR spent for creation or acquisition of capital asset.- N.A
- (c) Details of the entity or public authority or beneficiary under whose name such capital asset is registered, their address etc.- N.A
- (d) Provide details of the capital asset(s) created or acquired (including complete address and location of the capital asset).- N.A
- (e) Specify the reason(s), if the company has failed to spend two per cent of the average net profit as per section 135(5).- N.A

Sd/-

Sd/-

Managing Director

(Chairman of CSR Committee)

INDEPENDENT AUDITOR'S REPORT

To The Members of INVESTMENT & PRECISION CASTINGS LIMITED

Report on the Audit of the Standalone Financial Statements

Opinion

We have audited the accompanying standalone financial statements of **Investment & Precision Castings Limited** ("the Company") which comprise the Balance Sheet as at 31st March 2024, the statement of profit and loss including other comprehensive income, the statement of changes in equity and the statement of cash flows for the year then ended and notes to the financial statements, including a summary of the significant accounting policies and other explanatory information (hereinafter referred to as "the standalone financial statements").

In our opinion and to the best of our information and according to the explanations given to us, the aforesaid standalone financial statements give the information required by the Companies Act, 2013 ("the Act") in the manner so required and give a true and fair view in conformity with the Indian Accounting Standards prescribed under section 133 of the Act read with the Companies (Indian Accounting Standards) Rules, 2015, as amended, ('Ind AS") and the other accounting principles generally accepted in India, of the state of affairs of the Company as at 31st March 2024, of its profit including other comprehensive income, changes in equity and its cash flows for the year ended on that date.

Basis for Opinion

We conducted our audit of the standalone financial statements in accordance with the Standards on Auditing (SAs) specified under Section 143(10) of the Act. Our responsibilities under those Standards are further described in the Auditor's Responsibilities for the Audit of the Standalone Financial Statements section of our report. We are independent of the Company in accordance with the Code of Ethics issued by the Institute of Chartered Accountants of India (ICAI) together with the ethical requirements that are relevant to our audit of the standalone financial statements under the provisions of the Act and the Rules made there under, and we have fulfilled our other ethical responsibilities in accordance with these requirements and the ICAI's Code of Ethics. We believe that the audit evidence we have obtained is sufficient and appropriate to provide a basis for our opinion on the standalone financial statements.

Key audit matters

Key audit matters are those matters that, in our professional judgment were of most significance in our audit of the standalone financial statements of the current period. These matters were addressed in the context of our audit of the standalone financial statements as a whole, and in our forming our opinion thereon, and we do not provide a separate opinion on these matters.

We have determined the matters described below to be the key audit matters to be communicated in our report:

Key Audit Matter:

Revenue from the sale of goods ("Revenue") is recognized when the Company performs its obligation to its customers, the amount of revenue can be measured reliably and recovery of the consideration is probable. The timing of such recognition is when the control over the same is transferred to the customer, which is mainly upon delivery. The timing of revenue recognition is relevant to the reported performance of the Company.

Auditor's Response:

Our audit approach was a combination of test of internal controls and substantive procedures including assessing the appropriateness of the Company's revenue recognition accounting policies in line with Ind AS 115 ("Revenue from Contracts with Customers") and testing thereof; evaluating the integrity of the general information and control environment and testing the operating effectiveness of key controls.

Information Other than the Standalone Financial Statements and Auditor's Report Thereon

The Company's Board of Directors is responsible for the preparation of the other information. The other information comprises the information included in the Board's Report including Annexures to Board's Report, Management Discussion and Analysis, Shareholder's Information, but does not include the standalone financial statements and auditor's report thereon.

Our opinion on the standalone financial statements does not cover the other information and we do not express any form of assurance conclusion thereon.

In connection with our audit of the standalone financial statements, our responsibility is to read the other information and, in doing so, consider whether the other information is materially inconsistent with the

standalone financial statements or our knowledge obtained during the course of our audit or otherwise appears to be materially misstated. If, based on the work we have performed, we conclude that there is material misstatement of this other information, we are required to report that fact. We have nothing to report in this regard.

Management's Responsibility for the Standalone Financial Statements

The Company's Board of Directors is responsible for the matters stated in Section 134(5) of the Act with respect to the preparation of these standalone financial statements that give a true and fair view of the financial position, financial performance including other comprehensive income, changes in equity and cash flows of the Company in accordance with the Ind AS and accounting principles generally accepted in India. This responsibility also includes maintenance of adequate accounting records in accordance with the provisions of the Act for safeguarding of the assets of the Company and for preventing and detecting frauds and other irregularities; selection and application of appropriate accounting policies; making judgments and estimates that are reasonable and prudent; and design, implementation and maintenance of adequate internal financial controls, that were operating effectively for ensuring the accuracy and completeness of the accounting records, relevant to the preparation and presentation of the standalone financial statements that give a true and fair view and are free from material misstatement, whether due to fraud or error.

In preparing the standalone financial statements, management is responsible for assessing the Company's ability to continue as a going concern, disclosing, as applicable, matters related to going concern and using the going concern basis of accounting unless management either intends to liquidate the Company or to cease operations, or has no realistic alternative but to do so.

The Board of Directors is also responsible for overseeing the Company's financial reporting process.

Auditor's Responsibility for the Audit of the Standalone Financial Statements

Our objectives are to obtain reasonable assurance about whether the standalone financial statements as a whole are free from material misstatement, whether due to fraud or error, and to issue an auditor's report that includes our opinion. Reasonable assurance is high level of assurance, but is not a guarantee that audit conducted in accordance with SAs will always detect a material misstatement when it exists. Misstatements can arise from fraud or error and are considered material if, individually or in the aggregate, they could reasonably be expected to influence the economic decisions of users taken on the basis of these standalone financial statements.

As part of an audit in accordance with SAs, we exercise professional judgment and maintain professional skepticism throughout the audit. We also:

- Identify and assess the risks of material misstatements of the standalone financial statements, whether due to fraud or error, design and perform audit procedures responsive to those risks, and obtain audit evidence that is sufficient and appropriate to provide a basis for our opinion. The risk of not detecting a material misstatement resulting from fraud is higher than for one resulting from error, as fraud may involve collusion, forgery, intentional omissions, misrepresentations, or the override of the internal control.
- Obtain an understanding of internal financial controls relevant to the audit in order to design audit procedures that are appropriate in the circumstances. Under section 143(3)(i) of the Act, we are also responsible for expressing our opinion on whether the Company has adequate internal financial controls system in place and the operating effectiveness of such controls.
- Evaluate the appropriateness of accounting policies used and the reasonableness of accounting estimates and related disclosures made by management.
- Conclude on the appropriateness of management's use of the going concern basis of accounting and, based on the audit evidence obtained, whether a material uncertainty exists related to events or conditions that may cast significant doubt on the Company's ability to continue as going concern. If we conclude that a material uncertainty exists, we are required to draw attention in our auditor's report to the related disclosures in the standalone financial statements or, if such disclosures are inadequate, to modify our opinion. Our

conclusions are based on the audit evidence obtained up to the date of our auditor's report. However, future events or conditions may cause the Company to cease to continue as a going concern.

 Evaluate the overall presentation, structure and content of the standalone financial statements, including the disclosure, and whether the standalone financial statements represent the underlying transactions and events in a manner that achieves fair presentation.

We communicate with those charged with governance regarding, among other matters, the planned scope and timing of the audit and significant audit findings, including any significant deficiencies in internal control that we identify during our audit.

We also provide those charged with governance with a statement that we have complied with relevant ethical requirements regarding independence, and to communicate with them all relationships and other matters that may reasonably be thought to bear on our independence, and where applicable, related safeguards.

From the matters communicated with those charged with governance, we determine those matters that were of most significance in the audit of the standalone financial statements of the current period and are therefore the key audit matters. We describe these matters in our auditor's report unless law or regulation precludes public disclosure about the matter or when, in extremely rare circumstances, we determine that a matter should not be communicated in our report because the adverse consequences of doing so would reasonably be expected to outweigh the public interest benefits of such communication

Report on Other Legal and Regulatory Requirements

1. As required by the Companies (Auditor's Report) Order, 2020 ("the Order") issued by the Central Government of India terms of sub-section (11) of section 143 of the Act, we give in the Annexure – A, a statement on the matters specified in clause 3 and 4 of the Order, to the extent applicable.

- 2. As required by section 143(3) of the Act, we report that:
 - We have sought and obtained all the information and explanations which to the best of our knowledge and belief were necessary for the

purpose of our audit;

- b) In our opinion, proper books of account as required by law have been kept by the Company so far as it appears from our examination of those books;
- c) The balance sheet, the statement of profit and loss including other comprehensive Income, statement of changes in equity and the cash flow statement dealt with by this report are in agreement with the books of account;
- d) In our opinion, the aforesaid standalone financial statements comply with the Accounting Standards specified under section 133 of the Act, read with Rule 7 of the Companies (Accounts) Rules, 2015;
- e) On the basis of written representations received from the directors as on 31st March 2024, and taken on record by the Board of Directors, none of the directors is disqualified as on 31st March 2024, from being appointed as a director in terms section 164(2) of the Act;
- f) With respect to the adequacy of internal financial controls over financial reporting of the Company and operating effectiveness of such controls, our separate report in annexure – B may be referred;
- g) In our opinion and to the best of our information and according to the explanations given to us, remuneration paid by the Company to its directors during the year is in accordance with the provisions of section 197 read schedule V of the Act.
- h) With respect to the other matters to be included in the Auditor's Report in accordance with Rule 11 of the Companies (Audit and Auditors) Rules, 2014, in our opinion and to the best of our information and according to the explanation given to us:
 - i. The Company has disclosed the impact of pending litigations on its financial position in its standalone financial statements;
 - ii. The Company did not have any long-term contracts including derivatives contracts for which there were any material foreseeable losses;

- iii. There has been no delay in transferring the amounts, required to be transferred, to the Investor Education and Protection Fund by the Company.
- iv. a. The Management has represented that, to the best of its knowledge and belief, other than as disclosed in the notes to the accounts, no funds have been advanced or loaned or invested (either from borrowed funds or share premium or any other sources or kind of funds) by the Company to or in any other person or entity, including foreign entities ("Intermediaries"), with the understanding, whether recorded in writing or otherwise, that the Intermediary shall, whether, directly or indirectly lend or invest in other persons or entities identified in any manner whatsoever by or on behalf of the Company ("Ultimate Beneficiaries") or provide any guarantee, security or the like on behalf of the Ultimate Beneficiaries;

b. The Management has represented, that, to the best of its knowledge and belief, other than as disclosed in the notes to the accounts, no funds have been received by the Company from any person or entity, including foreign entities ("Funding Parties"), with the understanding, whether recorded in writing or otherwise, that the Company shall, whether, directly or indirectly, lend or invest in other persons or entities identified in any manner whatsoever by or on behalf of the Funding Party ("Ultimate Beneficiaries") or provide any guarantee, security or the like on behalf of the Ultimate Beneficiaries;

c. Based on such audit procedures that have been considered reasonable and appropriate in the circumstances, nothing has come to our notice that has caused us to believe that the representations under subclause (a) and (b) above, contain any material misstatement.

v. The dividend declared or paid during the year by the Company is in compliance with section 123 of the Act. vi. Based on our examination which included compliance test and test checks, the Company has used the accounting software for maintaining books of account which has a feature of recording audit trail (edit log) facility and the same has been operated throughout the year for all transactions recorded in the software. Further, during the course of our audit, we did not come across any instance of audit trail feature being tampered with.

For, P A R K & COMPANY

Chartered Accountants FRN : 116825W

ASHISH DAVE

Partner Membership No. : 170275 UDIN: 24170275BKGFFD9921

> Bhavnagar, 29th May 2024

ANNEXURE – A TO THE INDEPENDENT AUDITOR'S REPORT

(Referred to in paragraph 1 under 'Report on Other Legal and Regulatory Requirements' section of our report of even date)

On the basis of such checks as we considered appropriate and in terms of information and explanations given to us, we state that:

- 1 In respect of property, plant and equipment:
 - The Company has maintained proper records showing full particulars including quantitative details and situation of property, plant and equipment.
 - b. The Company has maintained proper records showing full particulars of intangible assets.
 - c. Property, plant and equipment were physically verified by the management at reasonable intervals in a phased manner in accordance with a programme of physical verification. No material discrepancies were noticed on such verification.
 - d. The title deeds of immovable properties (other than properties where the Company is the lessee and the lease agreements are duly executed in favour of the lessee) disclosed in the financial statements included under property, plant and equipment are held in the name of the Company.
 - e. The Company has not revalued any of its property, plant and equipment (including right of use assets) or intangible assets during the year.
 - f. There are no proceedings initiated or are pending against the Company for holding any benami property under the Benami Transactions (Prohibition) Act, 1988 as amended and Rules made thereunder.
- 2
- a. The physical verification of inventory has been conducted at reasonable intervals by the Management during the year and, in our opinion, the coverage and procedure of such verification by Management is appropriate. The discrepancies noticed on physical verification of inventory as compared to book records were not 10% or more in aggregate for each class of

inventory.

- b. The Company has been sanctioned working capital limits in excess of Rs. 5 crores, in aggregate, from banks on the basis of security of current assets of the Company. The quarterly returns or statements filed by the Company with such banks are generally in agreement with the books of account. The average under reported difference is not material which is on account of valuation, provisions etc. during the course of audit subsequent to the submission of such returns or statements.
- 3 In respect of investments, guarantees or securities provided or loans or advances in the nature of loans granted by the Company:
 - a. The Company has not provided any loans or advances in the nature of loans or stood guarantee or provided security to any other entity during the year except:

Particulars	Loans (₹ in lacs)
Aggregate amount granted during the year to others	38.26
Balance outstanding - Others	86.51

- b. The terms and conditions of the grant of these loans are not prejudicial to the interest of the Company.
- c. In respect of loans granted by the Company, the schedule of repayment of principal has been stipulated and the repayments are regular.
- d. There is no overdue amount in respect of loans granted.
- e. No loans or advances in the nature of loans granted by the Company that have fallen due during the year, have been renewed or extended or fresh loans granted to settle the overdues of existing loans given to the same parties.
- f. The Company has not granted any loans or advances in the nature of loans that are either repayable on demand or without specifying any terms or period of repayment.
- 4 The Company has complied with the provisions of sections 185 and 186 of the Act in respect of grant of loans, investments made, guarantees given and securities provided, to the extent applicable.

- 5 The Company has not accepted any deposits from public or amounts which are deemed to be deposits within the meaning of sections 73 to 76 of the Act and rules made thereunder, to the extent applicable, except for advances from customers aggregating to Rs. 52.34 lacs, which, in the opinion of the management, are accepted in ordinary course of business.
- 6 We have broadly reviewed the cost records maintained by the Company pursuant to Section 148(1) of the Act and are of the opinion that, prima facie, the prescribed cost records have been maintained. We have, however, not made a detailed examination of the cost records with a view to determine whether they are accurate or complete.
- 7 In respect of statutory and other dues:
 - a. The Company has been regular in depositing undisputed statutory dues, including goods and service tax, provident fund, employees state insurance, income tax, cess, and other statutory dues, to the extent applicable, with the appropriate authorities during the year. There are no undisputed statutory dues outstanding for a period of more than six months from the date they became payable.
 - b. There are no statutory dues, which have not been deposited on account of dispute except for the followings:

Nature of	Rs in	Financial	Forum where
Dues	lacs	Year	dispute is pending
Income	3.12	2002-	Income Tax
Тах		2003	Appellate Tribunal
Value	8.95	2002-	The Commissioner
Added		2003	of Gujarat
Тах			Commercial Tax

8 The Company has not surrendered or disclosed any transactions, previously unrecorded in the books of account, in the tax assessments under the Income Tax Act, 1961 as income during the year.

9

- a. The Company has not defaulted in repayment of loans or other borrowings or in the payment of interest thereon to any lender.
- b. The Company has not been declared willful

defaulter by any bank or financial institution or government or any government authority.

- c. The term loans have been applied for the purposes for which they were obtained.
- d. On an overall examination of the financial statements of the Company, funds raised on short-term basis have, prima facie, not been used for long-term purposes by the Company.
- e. On an overall examination of the financial statements of the Company, the Company has not taken any funds from any entity or person on account of or to meet the obligations of its subsidiaries. The Company does not have any associate or joint venture companies.
- f. The Company has not raised loans during the year on the pledge of securities held in its subsidiaries.

10

- a. The Company has not raised any money during the year by way of initial public offer or further public offer (including debt instruments).
- b. The Company has not made any preferential allotment or private placement of shares or fully/partly convertible debentures during the year and hence, the requirement to report under clause 3(x)(b) of the Order is not applicable.
- 11
 - a. No fraud by the Company or no fraud on the Company has been noticed or reported during the year.
 - b. No report under sub-section (12) of section 143 of the Act has been filed in Form ADT-4 as prescribed under Rule 13 of the Companies (Audit and Auditors) Rules, 2014 with the Central Government, during the year and up to the date of this report.
 - c. The Company has not received any whistle blower complaint during the year and up to the date of this report.
- 12 The Company is not a Nidhi Company as per the provisions of the Act. The requirement to report under clause 3 (xii) of the Order is, therefore, not applicable.

- 13 Transactions with the related parties are in compliance with Section 177 and 188 of the Act, wherever applicable and the details have been disclosed in the financial statements as required by the applicable accounting standards.
- 14
- a. The Company has an internal audit system commensurate with the size and nature of its business.
- b. We have considered the internal audit reports of the Company issued till date for the period under audit.
- 15 The Company has not entered into any non-cash transactions with its directors or persons connected with its directors.
- 16
- a. The Company is not required to be registered under Section 45-IA of the Reserve Bank of India Act, 1934.
- b. The Company has not conducted any nonbanking financial or housing finance activities without obtaining a valid certificate of registration (CoR) from the Reserve Bank of India as per the Reserve Bank of India Act, 1934.
- c. The Company is not a Core Investment Company (CIC) as defined in the regulations made by the Reserve Bank of India.
- d. There is no core investment company within the Group (as defined in the Core Investment Companies (Reserve Bank) Directions, 2016) and accordingly the requirement to report under clause 3(xvi)(d) of the Order is not applicable.
- 17 The Company has not incurred cash losses in the current and in the immediately preceding financial year.
- 18 There has been no resignation by the statutory auditors of the Company during the year.
- 19 According to the information and explanations given to us and on the basis of the financial ratios, ageing and expected dates of realization of financial assets and payment of financial liabilities, other information accompanying the financial statements, our knowledge of the Board of Directors and management plans and based on our examination of

the evidence supporting the assumptions, nothing has come to our attention, which causes us to believe that any material uncertainty exists as on the date of the audit report that the Company is not capable of meeting its liabilities existing at the date of balance sheet as and when they fall due within a period of one year from the balance sheet date. We, however, state that this is not an assurance as to the future viability of the Company. We further state that our reporting is based on the facts up to the date of the audit report and we neither give any guarantee nor any assurance that all liabilities falling due within a period of one year from the balance sheet date, will get discharged by the Company as and when they fall due.

20 There are no unspent Corporate Social Responsibility (CSR) amounts required to be transferred under subsection (5) or (6) of Section 135 of the Act.

For, PARK&COMPANY

Chartered Accountants FRN : 116825W

ASHISH DAVE

Partner Membership No. : 170275 UDIN: 24170275BKGFFD9921

> Bhavnagar, 29th May, 2024

ANNEXURE – B TO THE INDEPENDENT AUDITOR'S REPORT

(Referred to in paragraph 2 (f) under 'Report on Other Legal and Regulatory Requirements' section of our report of even date)

We have audited the internal financial controls over financial reporting of **Investment & Precision Castings Limited** ("the Company") as of 31st March, 2024 in conjunction with our audit of the standalone financial statements of the Company for the year ended on that date.

Management's Responsibility for Internal Financial Controls

The Company's management is responsible for establishing and maintaining internal financial controls based on the internal control over financial reporting criteria established by the Company considering the essential components of internal control stated in the Guidance Note on Audit of Internal Financial Controls over Financial Reporting ("the Guidance Note") issued by the Institute of Chartered Accountants of India ("the ICAI"). These responsibilities include the design, implementation and maintenance of adequate internal financial controls that were operating effectively for ensuring the orderly and efficient conduct of its business, including adherence to company's policies, the safeguarding of its assets, the prevention and detection of frauds and errors, the accuracy and completeness of the accounting records, and the timely preparation of reliable financial information, as required under the Companies Act, 2013.

Auditor's Responsibility

Our responsibility is to express an opinion on the Company's internal financial controls over financial reporting based on our audit. We conducted our audit in accordance with the Guidance Note and the Standards on Auditing, issued by the ICAI and prescribed under section 143(10) of the Companies Act, 2013, to the extent applicable to an audit of internal financial controls. Those Standards and the Guidance Note require that we comply with ethical requirements and plan and perform the audit to obtain reasonable assurance about whether adequate internal financial controls over financial reporting was established and maintained and if such controls operated effectively in all material respects.

Our audit involves performing procedures to obtain audit

evidence about the adequacy of the internal financial controls system over financial reporting and their operating effectiveness. Our audit of internal financial controls over financial reporting included obtaining an understanding of internal financial controls over financial reporting, assessing the risk that a material weakness exists, and testing and evaluating the design and operating effectiveness of internal control based on the assessed risk. The procedures selected depend on the auditors' judgement, including the assessment of the risks of material misstatement of the financial statements, whether due to fraud or error.

We believe that the audit evidence we have obtained is sufficient and appropriate to provide a basis for our audit opinion on the Company's internal financial controls system over financial reporting.

Meaning of Internal Financial Controls Over Financial Reporting

A company's internal financial control over financial reporting is a process designed to provide reasonable assurance regarding the reliability of financial reporting and the preparation of financial statements for external purposes in accordance with generally accepted accounting principles. A company's internal financial control over financial reporting includes those policies and procedures that -

 Pertain to the maintenance of records that, in reasonable detail, accurately and fairly reflect the transactions and dispositions of the assets of the company;

(2) Provide reasonable assurance that transactions are recorded as necessary to permit preparation of financial statements in accordance with generally accepted accounting principles, and that receipts and expenditures of the Company are being made only in accordance with authorisations of management and directors of the company; and

(3) Provide reasonable assurance regarding prevention or timely detection of unauthorised acquisition, use, or disposition of the company's assets that could have a material effect on the financial statements.

Inherent Limitations of Internal Financial Controls Over Financial Reporting

Because of the inherent limitations of internal financial controls over financial reporting, including the possibility of collusion or improper management override of controls, material misstatements due to error or fraud may occur and not be detected. Also, projections of any evaluation of the internal financial controls over financial reporting to future periods are subject to the risk that the internal financial control over financial reporting may become inadequate because of changes in conditions, or that the degree of compliance with the policies or procedures may deteriorate.

Opinion

In our opinion, the Company has, in all material respects, an adequate internal financial controls system over financial reporting and such internal financial controls over financial reporting were operating effectively as at 31st March, 2024, based on the internal control over financial reporting criteria established by the Company considering the essential components of internal control stated in the Guidance Note issued by the ICAI.

> For, P A R K & COMPANY Chartered Accountants FRN : 116825W

ASHISH DAVE

Partner Membership No. : 170275 UDIN: 24170275BKGFFD9921

> Bhavnagar, 29th May, 2024

STANDALONE BALANCE SHEET AS AT 31st MARCH, 2024

			(Rs. in Lacs)
	NOTE	As at 31st March	As at 31st March
PARTICULARS	NO.	2024	2023
ASSETS:			
NON-CURRENT ASSETS			
Property, plant and equipment	2	8,807.57	8,812.86
Capital work-in -progress	2	-	33.61
Investment properties	3	0.52	0.54
Intangible asset	4	48.40	42.73
Right of use assets	5	47.21	47.77
Financial assets			
Investments	6	25.00	25.00
Loans	7	37.28	48.56
Other financial assets	8	358.72	360.48
Other non-current assets	9	726.18	723.66
TOTAL NON-CURRENT ASSET	10,050.88	10,095.21	
CURRENT ASSETS			
Inventories	10	4,808.39	4,831.22
Financial assets			
Investments		-	-
Trade receivables	11	3,642.35	3,565.57
Cash and cash equivalents	12	142.30	52.87
Other bank balances	13	119.54	80.14
Loans	7	49.23	50.76
Other financial assets	8	39.63	36.19
Current tax assets (net)	14	1,041.69	1,143.37
Other current assets	9	286.17	248.64
TOTAL CURRENT ASSET	S	10,129.30	10,008.76
TOTAL ASSET	S	20,180.18	20,103.97

STANDALONE BALANCE SHEET AS AT 31st MARCH,2024

			(Rs. in Lacs)
	NOTE	As at 31st March	As at 31st March
PARTICULARS	NO.	2024	2023
EQUITY AND LIABILITIES:			
Equity			
Equity share capital	15	500.00	500.00
Other equity	16	8,081.72	7,353.17
TOTAL EQUITY	(8,581.72	7,853.17
LIABILITIES			
NON-CURRENT LIABILITIES			
Financial Liabilities			
Borrowings	17	1,227.99	1,689.07
Other financial liabilities	18	5.42	3.53
Provisions	19	72.37	54.70
Deferred tax liabilities (net)	20	593.08	453.48
Other non-current liabilities	21	-	-
TOTAL NON-CURRENT LIABILITIES	5	1,898.86	2,200.78
CURRENT LIABILITIES			
Financial Liabilities			
Borrowings	17	6,195.97	4,795.26
Trade payables	22		
Total outstanding dues of Micro, small and Medium En	terprises	944.69	791.50
Total outstanding dues of creditors other than			
Micro, small and Medium Enterprises		1,255.31	3,045.29
Other financial liabilities	18	114.49	113.04
Provisions	19	78.40	80.54
Other current liabilities	21	315.59	418.12
Current tax liabilities (net)	13	795.15	806.27
TOTAL CURRENT LIABILITIES	5	9,699.60	10,050.02
TOTAL LIABILITIES	5	20,180.18	20,103.97

The accompanying notes are integral part of these financial statements.

As per our report of even date	For and on behalf of Board of Directors		
For P A R K & COMPANY			
Chartered Accountants	HETAL KAPADIYA	PIYUSH TAM	
ASHISH DAVE Partner	Company Secretary	Chairman & Managing Di DIN : 001460	
Place : Bhavnagar Date : 29 th May, 2024		2111.001400	

MBOLI

irector 033

JAINAM TAMBOLI

Whole Time Director & Chief Financial Officer DIN:07680976

STATEMENT OF PROFIT AND LOSS FOR THE YEAR ENDED 31st MARCH, 2024

			(Rs. in Lacs)
PARTICULARS	NOTE NO.	2023-2024	2022-2023
REVENUE:			
Revenue from operations (net)	23	17,095.70	17,010.60
Other income	24	111.84	46.55
TOTAL INCOME		17,207.54	17,057.15
EXPENSES:			
Cost of materials consumed	25	4,834.53	5,133.22
Purchases of stock-in-trade		-	-
Changes in inventories	26	(8.59)	(501.87)
Employee benefits expenses	27	962.55	793.99
Finance costs	28	711.71	679.99
Depreciation and amortisation expenses	29	782.12	739.26
Other expenses	30	8,776.48	9,437.01
TOTAL EXPENSES		16,058.80	16,281.60
Profit before exceptional items and tax		1,148.74	775.55
Exceptional item		-	-
PROFIT BEFORE TAX		1,148.74	775.55
Tax expenses			
Current tax	14	200.00	129.00
Earlier years' tax		27.89	1.07
Deferred tax		140.38	89.40
PROFIT FOR THE YEAR		780.47	556.08
Other comprehensive income			
Items that will not be reclassified to profit or loss			
a. Remeasurements of defined benefit plans		(2.71)	3.25
b. Tax impacts on above		0.79	(0.90)
Items that may be reclassified to profit or loss		-	-
Other comprehensive income for the year		(1.92)	2.35
TOTAL COMPREHENSIVE INCOME FOR THE YEAR		778.55	558.43
Basic and diluted earning per share	31	15.61	11.12
Face value per share		10.00	10.00

The accompanying notes are integral part of these financial statements.

As per our report of even date

For and on behalf of Board of Directors

HETAL KAPADIYA

Company Secretary

For P A R K & COMPANY

Chartered Accountants

ASHISH DAVE

Partner

Place : Bhavnagar Date : 29th May, 2024

PIYUSH TAMBOLI Chairman & Managing Director DIN : 00146033

JAINAM TAMBOLI

Whole Time Director & Chief Financial Officer DIN : 07680976

STATEMENT OF CHANGES IN EQUITY FOR THE YEAR ENDED 31st MARCH, 2024

A. SHARE CAPITAL

		(Rs. in Lacs)
PARTICULARS	31ST MARCH 2024	31ST MARCH 2023
At the beginning of the year	500.00	500.00
Changes in equity share capital during the year	-	-
Changes in equity share capital due to prior period errors	-	-
Restated balance at the beginning of the current year	-	-
At the end of the year	500.00	500.00

B. OTHER EQUITY

(Rs. in Lacs)

Particulars	General reserve	Retained earnings	Securities Premium Account	Other Comprehensive Income Remeasurements of net defined benefit plans	Total
As at 1st April, 2022	5,877.05	912.11	25.20	(7.12)	6,807.24
Profit for the year		556.08	-	-	556.08
Transfer during the year	122.95	(122.95)			
Other comprehensive income for the year (net of tax)	-	-	-	2.35	2.35
Final dividend , declared and paid during the year	-	(12.50)	-	-	(12.50)
As at 31st March, 2023	6,000.00	1,332.74	25.20	(4.77)	7353.17
Profit for the year	-	780.47	-	-	780.47
Transfer during the year	-	-	-	-	-
Other comprehensive income for the year (net of tax)	-	-	-	(1.92)	(1.92)
Final dividend , declared and paid during the year	-	(50.00)	-	-	(50.00)
As at 31st March, 2024	6,000.00	2,063.21	25.20	(6.69)	8081.72

The accompanying notes are integral part of these financial statements.

As per our report of even date For P A R K & COMPANY **Chartered Accountants HETAL KAPADIYA ASHISH DAVE Company Secretary** Partner Place : Bhavnagar

For and on behalf of Board of Directors

PIYUSH TAMBOLI

Chairman & Managing Director DIN: 00146033

JAINAM TAMBOLI

Whole Time Director & **Chief Financial Officer** DIN:07680976

Date : 29th May, 2024

CASH FLOW STATEMENT FOR THE YEAR ENDED 31ST MARCH, 2024

					(1	Rs. in Lacs
PARTICULARS		2023-24			2022-23	
CASH FLOW FROM OPERATING A	CTIVITIES:					
Net profit for the year		780.47			556.08	
Adjustments for -						
Depreciation	782.12			739.26		
Income tax expenses	368.27			219.47		
Loss/(gain) on disposal of property plant & equipment	y, (0.61)			(10.57)		
Interest income	(23.45)			(17.92)		
Finance cost	657.67	1,784.00		621.59	1,551.83	
Operating Profit Before Working Capital Changes		2,564.47			2,107.91	
Movements in working capital:						
Increase in trade and other receivables	(105.03)			(863.70)		
(Increase)/decrease in other asset				61.60		
(Increase)/decrease in inventories	s 22.83			(987.76)		
Increase/(decrease) in provisions	12.82			12.58		
Trade and other payables	(1,736.24)			1,084.44		
Cash generated from operations		(1,845.67)			(692.84)	
Income tax paid	(137.33)	(137.33)		(238.98)	(238.98)	
Net cash generated by operating activities			581.47			1,176.09
CASH FLOW FROM INVESTING AC	TIVITIES:					
Payment for property, plant and equipment		(750.42)			(671.04)	
Sale of property, plant & equipme	ent	2.71			13.36	

Net cash (used in)/generated from	(724.26)	(639.76)
investing activities		

23.45

17.92

Interest received

C CASH FLOW FROM FINANCING ACTIVITIES:

1,400.71	711.01
(461.08)	(669.89)
-	(9.04)
(657.17)	(621.59)
(50.24)	(12.69)
232.22	(602.20)
89.43	(65.87)
52.87	118.74
142.30	52.87
	(461.08)

The accompanying notes are integral part of these financial statements.

For and on behalf of Board of Directors

For P A R K & COMPANY

As per our report of even date

Chartered Accountants

ASHISH DAVE

Partner

Place : Bhavnagar Date : 29th May, 2024

HETAL KAPADIYA

Company Secretary Chairman & Managing Director

PIYUSH TAMBOLI

DIN:00146033

JAINAM TAMBOLI

Whole Time Director & Chief Financial Officer DIN : 07680976

Notes forming part of the financial statements for the year ended 31st March, 2024

COMPANY INFORMATION

Investment & Precision Castings Limited (the 'Company') is a public limited Company domiciled in India and incorporated on 3rd April 1975 under the provisions of the Companies Act, applicable in India. The Company is engaged in the production of investment castings. The registered office of the Company is located at Nari Road, Bhavnagar – 364 006. The equity shares of the Company are listed on Bombay Stock Exchange (BSE).

The standalone financial statements ('the financial statements") were authorized for issue in accordance with the resolution of the Board of Directors on 29th May, 2024.

1 BASIS OF PREPARATION, MEASUREMENT AND SIGNIFICANT ACCOUNTING POLICIES

1.1 Basis of preparation and measurement:

These financial statements are the separate financial statements of the Company (also called standalone financial statements) prepared in accordance with Accounting Standards ('Ind AS') notified under section 133 of the Companies Act, 2013, read together with the Companies (Indian Accounting Standards) Rules, 2015, as applicable.

The financial statements have been prepared on accrual and going concern basis. The accounting policies are applied consistently to all the periods presented in the financial statements. All assets and liabilities have been classified as current or noncurrent as per the Company's normal operating cycle and other criteria as set out in the Division II of Schedule III to the Companies Act, 2013. The Company adopts operating cycle based on the project period and accordingly, all project related assets and liabilities are classified into current and non-current. The Company considers 12 months as normal operating cycle.

The Company's financial statements are reported in Indian Rupees, which is also the Company's functional currency, and all values are rounded to the nearest lacs except otherwise indicated.

1.2 Material accounting policies:

a. System of accounting

The financial statements of the Company are prepared in accordance with Indian Accounting Standards (Ind AS), under the historical cost convention on the accrual basis as per the provisions of Companies Act, 2013 ("Act"), except in case of significant uncertainties.

b. Key accounting estimates

The preparation of the financial statements, in conformity with the recognition and measurement principles of Ind AS, requires the management to make estimates and assumptions in the application of accounting policies that affect the reported amounts of assets, liabilities, income, expenses and disclosure of contingent liabilities as at the date of financial statements and the results of operation during the reported period. Although these estimates are based upon management's best knowledge of current events and actions, actual results could differ from these estimates which are recognised in the period in which they are determined.

The Company based its assumptions and estimates on parameters available when the financial statements were prepared. Existing circumstances and assumptions about future developments, however, may change due to market changes or circumstances arising that are beyond the control of the Company. Such changes are reflected in the financial statements in the period in which changes are made and, if material, their effects are disclosed in the notes to the financial statements.

Estimates and judgements are regularly revisited. Estimates are based on historical experience and other factors, including futuristic reasonable information that may have a financial impact on the Company.

c. Property, plant and equipment

- (i) Property, plant and equipment are stated at historical cost of acquisition including attributable interest and finance costs, if any, till the date of acquisition/installation of the assets (except certain class of asset which are measured at fair value as on 1st April, 2016, the date of transition to Ind AS, as deemed cost) less accumulated depreciation and accumulated impairment losses, if any.
- (ii) Subsequent expenditure relating to property, plant and equipment is capitalised only when it is probable that future economic benefits associated with the item will flow to the Company and the cost of the item can be measured reliably. All other repairs and maintenance costs are charged to the statement of profit and loss as incurred.

- (iii) The cost and related accumulated depreciation are eliminated from the financial statements, either on disposal or when retired from active use and the resultant gain or loss are recognised in the statement of profit and loss.
- (iv) Capital work-in-progress representing expenditure incurred in respect of assets under development and not ready for their intended use, are carried at cost. Cost includes related acquisition expenses, construction cost, related borrowing cost and other direct expenditure.
- (v) The Company depreciates property, plant and equipment on straight line value method over the estimated useful life prescribed in Schedule II of the Companies Act, 2013 from the date the assets are ready for intended use after considering the residual value.
- (vi) Intangible assets mainly represent implementation cost for software and other application software acquired/developed for in-house use and technical know-how of the Company. These assets are stated at cost. Cost includes related acquisition expenses, related borrowing costs, if any, and other direct expenditure. Intangible assets are amortized over a useful period of life of the respective assets.
- (vii) Items of stores and spares that meet the definition of property, plant and equipment are capitalised at cost and depreciated over their useful life. Otherwise, such items are classified as inventories.
- (viii) Losses arising from the retirement of and gains or losses arising from disposal of property, plant and equipment which are carried at cost are recognised in the Statement of Profit and Loss.
- (ix) Property, plant and equipment and intangible assets are tested for impairment whenever events or changes in circumstances indicate that the carrying amount may not be recoverable. An impairment loss is recognised for the amount by which the asset's carrying amount exceeds its recoverable amount. The recoverable amount is the higher of an asset's fair value less costs of disposal and value in use. For the purposes of assessing impairment, assets are grouped at the lowest levels for which there are separately identifiable cash inflows which are largely independent of the cash inflows from other assets or groups of assets (cash-generating units).

d. Investments properties

a) Property which is held for long-term rental or for

capital appreciation or both is classified as Investment Property. Investment properties are measured initially at cost, including transaction costs. Subsequent to initial recognition, investment properties are stated at cost less accumulated depreciation and accumulated impairment loss, if any.

- b) Investment properties currently comprise of building.
- c) Investment properties are derecognised either when they have been disposed of or when they are permanently withdrawn from use and no future economic benefit is expected from their disposal. The difference between the net disposal proceeds and the carrying amount of the asset is recognised in Statement of Profit and Loss in the period in which the property is derecognised.

e. Investments and financial assets

(i) Investments in Subsidiary

Investments in subsidiary is recognised at cost and not adjusted to fair value at the end of each reporting period. Cost represents amount paid for acquisition of the said investments.

The Company assesses at the end of each reporting period, if there is any indication that the said investments may be impaired. If so, the Company estimates the recoverable value of the investments and provides for impairment, if any, i.e. the deficit in the recoverable value over cost.

(ii) Other investments and financial assets

Financial assets are recognised when the Company becomes a party to the contractual provisions of the instrument.

On initial recognition, a financial asset is recognised at fair value, in case of financial assets which are recognised at fair value through profit and loss (FVTPL), its transaction costs are recognised in the statement of profit or loss. In other cases, the transaction costs are attributed to the acquisition value of financial asset. However, trade receivables that do not contain a significant financing component are measured at transaction price.

Financial assets are subsequently classified measured at -

- amortised cost
- fair value through profit and loss (FVTPL)

fair value through other comprehensive income (FVOCI).

Financial assets are not reclassified subsequent to their recognition except if and in the period the Company changes its business model for managing financial assets.

Financial asset is derecognised only when the Company has transferred the rights to receive cash flows from the financial asset. Where the entity has transferred the asset, the Company evaluates whether it has transferred substantially all risks and rewards of ownership of the financial asset. In such cases, financial asset is derecognised.

In accordance with Ind AS 109, the Company applies the expected credit loss ("ECL") model for measurement and recognition of impairment loss on financial assets and credit risk exposures. The Company follows 'simplified approach' for recognition of impairment loss allowance on trade receivables. Simplified approach does not require the Company to track changes in credit risk. Rather, it recognises impairment loss allowance based on lifetime ECL at each reporting date, right from its initial recognition. For recognition of impairment loss on other financial assets and risk exposure, the Company determines that whether there has been a significant increase in the credit risk since initial recognition.

f. Inventories

- (i) Raw materials and stores and spares are valued at weighted average cost, including all charges in bringing the materials to the present location, or net realizable value, whichever is lower.
- (ii) Finished goods and work-in-progress are valued at material cost plus direct expenses and appropriate value of overheads or net realizable value, whichever is lower.
- (iii) Obsolete, slow moving and defective inventories are written off/valued at net realisable value during the year as per policy consistently followed by the Company.

g. Cash and cash equivalents

Cash and cash equivalents in the balance sheet comprises of balance with banks and cash on hand and short term deposits with an original maturity of three month or less, which are subject to insignificant risks of changes in value.

h. Trade receivables

A receivable is classified as a trade receivable if it is in respect of the amount due on account of goods sold or services rendered in the normal course of business. Trade receivables are recognised initially at their transaction price and subsequently measured net of any expected credit losses.

i. Equity instruments:

An equity instrument is any contract that evidences a residual interest in the assets of the Company after deducting all of its liabilities. Equity instruments which are issued for cash are recorded at the proceeds received.

j. Financial liabilities

- (i) Financial liabilities are recognised when the Company becomes a party to the contractual provisions of the instrument. Financial liabilities are initially measured at the amortised cost unless at initial recognition, they are classified as fair value through profit and loss.
- (ii) Financial liabilities are subsequently measured at amortised cost using the Effective Interest Rate (EIR) method. Financial liabilities carried at fair value through profit and loss are measured at fair value with all changes in fair value recognised in the statement of profit and loss.
- (iii) Financial liabilities are derecognised when the obligation specified in the contract is discharged, cancelled or expired.

k. Trade payables

A payable is classified as a trade payable if it is in respect of the amount due on account of goods purchased or services received in the normal course of business. These amounts represent liabilities for goods and services provided to the Company prior to the end of the financial year which are unpaid. These amounts are unsecured and are usually settled as per the payment terms. Trade and other payables are presented as current liabilities unless payment is not due within 12 months after the reporting period.

I. Revenue Recognition

(i) Revenue towards satisfaction of a performance obligation is measured at the amount of transaction price (net of variable consideration) allocated to that performance obligation. The transaction price of goods sold and services rendered is net of variable consideration on account of various discounts and schemes offered by the Company as part of contract.

- (ii) Domestic sales are accounted for on dispatch from point of sale corresponding to transfer of significant risks and rewards of ownership to the buyer. Export sales are recognised on the date of mate's receipt/shipped on board signifying transfer of risks and rewards of ownership to the buyer as per terms of sales and initially recorded at the relevant exchange rates prevailing on the date of transaction.
- (iii) Export incentives are accounted for on export of goods if the entitlements can be estimated with reasonable accuracy ad conditions precedent to claim are reasonably expected to be fulfilled.
- (iv) Revenue in respect of other income is recognised on accrual basis. However, where the ultimate collection of the same lacks reasonable certainty, revenue recognition is postponed to the extent of uncertainty.

m. Foreign currency transactions

- (i) Items included in the financial statements are measured using the currency of primary economic environment in which the company operates ("the functional currency"). The financial statements are presented in Indian Rupee (INR), which is the company's functional and presentation currency.
- (ii) Foreign currency transactions are initially recorded in the reporting currency at foreign exchange rate on the date of the transaction.
- (iii) Monetary items of current assets and current liabilities denominated in foreign currencies are reported using the closing rate at the reporting date. Non-monetary items which are carried in terms of historical cost denominated in a foreign currency are reported using the exchange rate at the date of the transaction.
- (iv) The gain or loss on decrease/increase in reporting currency due to fluctuations in foreign exchange rates are recognised in the statement of profit or loss.

n. Employee benefit expenses

(i) Contributions to defined contribution schemes such as provident fund, employees' state insurance, labour welfare fund etc. are charged as an expense based on the amount of contribution required to be made as and when services are rendered by the employees. These benefits are classified as defined contribution schemes as the Company has no further obligations beyond the monthly contributions.

- (ii) The Company provides for gratuity which is a defined benefit plan, the liabilities of which are determined based on valuations, as at the reporting date, made by an independent actuary using the projected unit credit method. Re-measurement comprising of actuarial gains and losses, in respect of gratuity are recognised in the other comprehensive income in the period in which they occur. The classification of the Company's obligation into current and noncurrent is as per the actuarial valuation report.
- (iii) The employees are entitled to accumulate leave subject to certain limits, for future encashment and availment, as per the policy of the Company. The liability towards such unutilised leave as at the end of each balance sheet date is determined based on independent actuarial valuation and recognised in the Statement of Profit and Loss.

o. Borrowing costs

Borrowing costs consist of interest and other costs that the Company incurs in connection with the borrowing of funds. Also, the effective interest rate amortisation is included in finance costs. Borrowing costs relating to acquisition, construction or production of a qualifying asset which takes substantial period of time to get ready for its intended use are added to the cost of such asset to the extent they relate to the period till such assets are ready to be put to use. All other borrowing costs are expensed in the statement of profit and loss in the period in which they occur.

p. Taxation

- (i) Current income tax is recognised based on the estimated tax liability computed after taking credit for allowances and exemptions in accordance with the Income Tax Act, 1961. Current income tax assets and liabilities are measured at the amount expected to be recovered from or paid to the taxation authorities. The tax rates and tax laws used to compute the amount are those that are enacted or substantively enacted, at the reporting date.
- (ii) Deferred tax is determined by applying the balance sheet approach. Deferred tax assets and liabilities are recognised for all deductible temporary differences between the financial statements' carrying amount of existing assets and liabilities and their respective tax base. Deferred tax assets and liabilities are measured using the enacted tax rates or

tax rates that are substantively enacted at the reporting date. The effect on deferred tax assets and liabilities of a change in tax rates is recognised in the period that includes the enactment date. Deferred tax assets are only recognised to the extent that it is probable that future taxable profits will be available against which the temporary differences can be utilised. Such assets are reviewed at each reporting date to reassess realisation. Deferred tax assets and liabilities are offset when there is a legally enforceable right to offset current tax assets and liabilities.

q. Provisions and contingent liabilities

The Company creates a provision when there is present obligation (legal or constructive) as a result of past events that probably requires an outflow of resources and a reliable estimate can be made of the amount of obligation.

Contingent liabilities are disclosed in respect of possible obligations that arise from past events, whose existence would be confirmed by the occurrence or non-occurrence of one or more uncertain future events. Contingent assets are neither recognised nor disclosed in the financial statements.

r. Impairment of non financial assets

As at each reporting date, the Company assesses whether there is an indication that a non-financial asset may be impaired and also whether there is an indication of reversal of impairment loss recognised in the previous periods. If any indication exists, or when annual impairment testing for an asset is required, the Company determines the recoverable amount and impairment loss is recognised when the carrying amount of an asset exceeds its recoverable amount. If the amount of impairment loss subsequently decreases and the decrease can be related objectively to an event occurring after the impairment was recognised, then the previously recognised impairment loss is reversed through the statement of profit and loss.

s. Leases

The Company, as a lessee, recognises a right-of-use asset for its leasing arrangements, if the contract conveys the right to control the use of an identified asset. The contract conveys the right to control the use of an identified asset, if it involves the use of an identified asset and the Company has substantially all of the economic benefits from use of the asset and has right to direct the use of the identified asset.

The cost of the right-of-use asset shall comprise of the amount of the initial measurement of the lease liability adjusted for any lease payments made at or before the commencement date plus any initial direct costs incurred. The right-of-use assets is subsequently measured at cost less any accumulated depreciation, accumulated impairment losses, if any and adjusted for any remeasurement of the lease liability. The right-of-use assets is depreciated using the straight-line method from the commencement date over the shorter of lease term or useful life of right-of-use asset.

t. Earnings Per Share

- (i) Basic earnings per share is computed by dividing the net profit or loss for the period attributable to the equity shareholders of the Company by the weighted average number of equity shares outstanding during the period. The weighted average number of equity shares outstanding during the period and for all periods presented is adjusted for events, such as bonus shares, other than the conversion of potential equity shares that have changed the number of equity shares outstanding, without a corresponding change in resources.
- (ii) For the purpose of calculating diluted earning per share, the net profit or loss for the period attributable to the equity shareholders and the weighted average number of equity shares outstanding during the period is adjusted for the effects of all dilutive potential equity shares.

u. Segment reporting

The Company publishes this financial statement along with the consolidated financial statements. In accordance with Ind AS 108, Operating Segments, the Company has disclosed the segment information in the consolidated financial statements.

NOTE 2 : PROPERTY, PLANT AND EQUIPMENT

								(Rs. in Lacs)
Particulars	Land	Buildings	Plant & Equipment	Dies & Tools	Office Equipment	Furniture & Fixtures	Vehicles	Total
GROSS CARRYII	NG VALU E							
As at 1st April, 2022	519.87	4,351.05	11,000.93	-	266.26	181.37	187.35	16,506.83
Additions	-	77.99	467.38	83.77	10.73	-	3.07	642.94
Disposals	-	(1.82)	(55.84)	-	-	-	-	(57.66)
As at 31st March, 2023	519.87	4,427.22	11,412.47	83.77	276.99	181.37	190.42	17,092.11
Additions	-	46.50	448.56	86.41	21.11	0.56	160.29	763.43
Disposals/ Transfer	-	-	(41.97)	-	-	-	-	(41.97)
As at 31st March, 2024	519.87	4,473.72	11,819.06	170.18	298.10	181.93	350.71	17,813.57
ACCUMALATED	DEPRECIAT	ION						
As on 1st April, 2022	-	1,125.57	6,023.16	-	219.96	121.05	125.79	7,615.53
Depreciation charged	-	125.55	550.78	2.79	8.70	14.15	16.08	718.05
Disposals	-	(1.28)	(53.05)	-	-	-	-	(54.33)
As at 31st March, 2023	-	1,249.84	6,520.89	2.79	228.66	135.20	141.87	8,279.25
Depreciation charged	-	127.60	589.82	11.85	11.47	7.77	18.11	766.61
Disposals/ Transfer	-	-	(39.87)	-	-	-	-	(39.87)
As at 31st March, 2024	-	1,377.44	7,070.84	14.64	240.13	142.97	159.98	9,005.99
NET CARRYING	VALUE							
As at 31st March, 2023	519.87	3,177.38	4,891.58	80.98	48.33	46.17	48.55	8,812.86
As at 31st March, 2024	519.87	3,096.27	4,748.22	155.55	57.97	38.96	190.73	8,807.57

Capital work in progress ageing schedule:

(Rs. in Lacs)

	Ca	apital work in progr	ess for a period of			
Particulars	Less than 1 year	1-2 years 2-3 years		More than 3 years	Total	
31st March, 2024						
Projects in progress	0.00	-	-	-	-	
Total	0.00	-	-	-	0.00	
31st March, 2023						
Projects in progress	22.60	11.01	-	-	33.61	
Total	22.60	11.01	-	-	33.61	

There are no projects which are overdue for completion or has exceeded its cost as compared to the original plan.

NOTE 3 : INVESTMENT PROPERTIES

		(Rs. in Lacs
PARTICULARS	BUILDING	TOTAL
GROSS CARRYING VALUE		
As at 31st March, 2022	-	-
Additions /transfer	1.82	1.82
Disposals	-	-
As at 31st March, 2023	1.82	1.82
Additions /transfer	-	-
Disposals	-	-
As at 31st March, 2024	1.82	1.82
ACCUMULATED DEPRECIATION		
As at 31st March, 2022	-	-
Depreciation charged/transfer	1.28	1.28
Disposals	-	-
As at 31st March, 2023	1.28	1.28
Depreciation charged/transfer	0.02	0.02
Disposals	-	-
As at 31st March, 2024	1.30	1.30
Net Carrying Amount		
As at 31st March, 2023	0.54	0.54
As at 31st March, 2024	0.52	0.52

I. Amount recognised in profit or loss for investment properties

		(Rs. in Lacs)
PARTICULARS	31st March 2024	31s t March 2023
Rental income		
Direct operating expenses from property that generated rental income	0.84	0.84
Direct operating expenses from property that did not generate rental income	-	-
Profit from investment properties before depreciation	0.84	0.84
Depreciation	0.02	1.28
Profit from investment properties	0.82	(0.44)

II. Contractual Obligations :

There are no contractual obligations to purchase, construct or develop investment property.

III. Fair Value :

The carrying value of the investment properties at the end of the year have been deemed to be the fair value determined on the basis of the judgement of the management.

IV. Operating Lease :

			(Rs. in Lacs)
PARTICULARS		31st March 2024	31st March 2023
Within one year		0.84	0.84
After one year but not more than five years		4.20	4.20
More than five years		-	-
	Total	5.04	5.04

NOTE 4 : INTANGIBLE ASSETS

			(Rs. in Lacs
	COMPUTER	TECHNICAL	70741
PARTICULARS	SOFTWARE	KNOW-HOW	TOTAL
GROSS CARRYING VALUE			
As at 31st March, 2022	64.60	15.25	79.85
Additions	5.50	-	5.50
As at 31st March, 2023	70.10	15.25	85.35
Additions	20.60	-	20.60
As at 31st March, 2024	90.70	15.25	105.95
ACCUMULATED DEPRECIATION As at 31st March, 2022 Depreciation charged	28.39	1.75	30.14
Depreciation charged	11.15	1.33	12.48
As at 31st March, 2023	39.54	3.08	42.62
Depreciation charged	13.60	1.33	14.93
As at 21 at March 2024			
As at 31st March, 2024	53.14	4.41	57.55
NET CARRYING VALUE	53.14	4.41	57.55
	53.14 30.56	4.41	57.55 42.73

NOTE 5 : RIGHT TO USE ASSETS

			(Rs. in Lacs)
PARTICULARS	LAND	PLANT & MACHINERY	TOTAL
GROSS CARRYING VALUE			
As at 31st March, 2022	55.63	72.42	128.05
Additions	-	-	-
Disposal		(72.42)	(72.42)
As at 31st March, 2023	55.63	-	55.63
Additions	-	-	-
Disposals	-	-	-
As at 31st March, 2024	55.63	-	55.63

ACCUMULATED DEPRECIATION

As at 31st March, 2022	7.30	64.26	71.56
Depreciation charged	0.56	8.16	8.72
Disposals		(72.42)	(72.42)
As at 31st March, 2023	7.86	-	7.86
Depreciation charged	0.56	-	0.56
Disposals	-	-	-
As at 31st March, 2024	8.42	-	8.42

NET CARRYING VALUE

As at 31st March, 2023	47.77	-	47.77
As at 31st March, 2024	47.21	-	47.21

Leases - Company as a lessee

(a) Set out below, are the carrying amount of the company's right-of-use assets and lease liabilities and the movements during the period:

	(Rs. in Lacs)
PARTICULARS	RIGHT TO USE OF ASSETS
As at April 01, 2023	47.77
Amortisation for the year	0.56
Interest expense	-
Disposal	-
Payments	-
Total	47.21

(b) Set out below, are the amounts recognized in profit and loss:

		(Rs. in Lacs)
PARTICULARS	March 31, 2024	March 31, 2023
Amortisation expense of right-of-use assets	0.56	8.72
Interest expense on lease liabilities	-	0.17
Lease expense- Short term and lease of low value assets	8.53	8.43
	9.09	17.32

NOTE 6 : INVESTMENTS

			(Rs. in Lacs)
Non-current Cur		rent	
31st March	31st March	31st March	31st March
2024	2023	2024	2023
25.00	25.00	-	-
25.00	25.00	-	-
-	-	-	-
-	-	-	-
25.00	25.00	-	-
	31st March 2024 25.00 25.00 - -	31st March 31st March 2024 2023 25.00 25.00 25.00 25.00 - - - - - -	31st March 31st March 31st March 2024 2024 2023 2024 25.00 25.00 - 25.00 25.00 - - - - - - -

NOTE 7 : LOANS (UNSECURED)

				(Rs. in Lacs)
	Non-c	urrent	Curi	rent
PARTICULARS	31st March 2024	31st March 2023	31st March 2024	31st March 2023
Loans :				
Unsecured Considered good :				
To Employee	2.66	3.23	26.75	21.56
To Others	34.62	45.33	22.48	29.20
TOTAL LOANS	37.28	48.56	49.23	50.76

Standalone Financial Statement

NOTE 8 : OTHER FINANCIAL ASSETS

				(Rs. in Lacs
	Non-c	urrent	Curr	ent
PARTICULARS	31st March	31st March	31st March	31st March
	2024	2023	2024	2023
Term deposits with maturity of more than 12 months*	0.87	2.63	-	-
Claims receivables	-	-	33.14	30.59
Security deposits	357.85	357.85	-	-
Interest receivables	-	-	6.49	5.52
Others	-	-	-	0.08
TOTAL OTHER FINANCIAL ASSETS	358.72	360.48	39.63	36.19
* under lien for guarantee and towards margin money				
Security deposits includes deposits towards factory shed to a company in which some of the directors are interested	200.00	200.00	-	

NOTE 9 : OTHER ASSETS

				(Rs. in Lacs)	
	Non-c	urrent	Curi	Current	
PARTICULARS	31st March	31st March	31st March	31st March	
	2024	2023	2024	2023	
Capital advances	726.18	723.66	-	-	
Prepaid expenses	_	_	62.84	57.59	
Trade advances to suppliers			155.24	133.74	
Input credit receivables			50.44	38.77	
Other advances	-	-	17.65	18.54	
TOTAL OTHER ASSET	726.18	723.66	286.17	248.64	
Capital advance includes advances towards purchase of property from a company in which some of the directors are interested	306.00	306.00	-	-	
Trade advances	-	-	-	2.05	

NOTE 10 : INVENTORIES

		(Rs. in Lacs)
PARTICULARS	31st March 2024	31st March 2023
Stores & spares	993.59	887.17
Raw materials	859.93	997.77
Finished goods	803.56	475.42
Work-in-progress	2,151.31	2,470.86
TOTAL INVENTORIES	4,808.39	4,831.22

NOTE 11 : TRADE RECEIVABLES

		(Rs. in Lacs)
PARTICULARS	31st March 2024	31st March 2023
Unsecured, considered good	3,642.35	3,565.57
Unsecured, significant increase in credit risk	-	-
Unsecured, considered doubtful	-	-
Less: Loss allowance for doubtful debts	-	-
TOTAL TRADE RECEIVABLES	3,642.35	3,565.57

11.1 : Trade Receivables ageing schedule

Particular	Not	Outstanding for the following period from due date of payments									due date	Total
	Due	< 6 Months	6 months- 1 year	1 - 2 years	2 - 3 years	> 3 years						
31st March, 2024												
Undisputed trade receivables- considered good	3,203.06	338.22	67.17	33.89	-	-	3,642.35					
Undisputed trade receivables- which have significant increase in credit risk	-	-	-	-	-	-	_					
Total	3,203.06	338.22	67.17	33.89	-	-	3,642.35					
31st March, 2023												
Undisputed trade receivables- considered good	2,799.83	676.92	53.47	35.35	-	-	3,565.57					
Undisputed trade receivables- which have significant increase in credit risk	-	-	-	-	-	-	-					
Total	2,799.83	676.92	53.47	35.35	-	-	3,565.57					

NOTE 12 : CASH & CASH EQUIVALENTS

		(Rs. in Lacs)
PARTICULARS	31st March 2024	31st March 2023
Balances with banks	34.71	51.50
Cash on hand	2.59	1.37
Shorts Term Deposits	105.00	-
TOTAL CASH & CASH EQUIVALENTS	142.30	52.87

NOTE 13 : OTHER BANK BALANCES

		(Rs. in Lacs)
PARTICULARS	31st March 2024	31st March 2023
Deposits with maturity more than 3 months*	115.04	75.40
Unclaimed dividend accounts **	4.50	4.74
TOTAL OTHER BANK BALANCES	119.54	80.14

* under lien against guarantees and bank facilities

** There are no amounts due and outstanding to be credited to the Investor Education and Protection Fund as at the balance sheet date.

NOTE 14 : INCOME TAXES

		(Rs. in Lacs)
PARTICULARS	31st March 2024	31st March 2023
Income tax assets	1,041.69	1,143.37
Current income tax liabilities	(795.15)	(806.27)
Net Balances	246.54	337.10
(Liability)		
Net current income tax asset at the beginning	337.10	228.19
Income tax paid (net of refunds)	137.33	238.98
Current income tax expense	(227.89)	(130.07)
Income tax on other comprehensive income	-	-
Net current income tax asset at the end	246.54	337.10

A reconciliation of the income tax provision to the amount computed by applying the statutory income tax rate to the profit before income tax is as below:

Profit/(loss) before tax	1,148.74	775.55
Applicable income tax rate *	17.47%	16.69%
	200.00	129.00
* Rate under MAT		
Income tax expense charged to the Statement of Profit and Loss	200.00	129.00

NOTE 15 : EQUITY SHARE CAPITAL

		(Rs. in Lacs)
PARTICULARS	31st March 2024	31st March 2023
AUTHORIZED		
10,400,000 equity shares of Rs. 10 each	1,040.00	1,040.00
10,000 preference shares of Rs. 100 each	10.00	10.00
	1 <u>,050.00</u>	1 <u>,050.00</u>
ISSUED, SUBSRIBED AND PAID UP		
5,000,000 equity shares of Rs. 10 each	500.00	500.00
TOTAL EQUITY SHARE CAPITAL	500.00	500.00

a. Equity shares issued as fully paid-up bonus shares or otherwise than by cash during the preceding five years: Nil

b. Reconciliation of equity shares outstanding at the beginning and at the end of the year :

			(R	s. in Lacs)
PARTICULARS	31st March 2024		31st March 2023	
	No of Share	Rs	No of Share	Rs
Equity shares:				
Balance at the beginning of the year	5,000,000	500.00	5,000,000	500.00
Issued during the year	-	-	-	-
Balance at end of the year	5,000,000	500.00	5,000,000	500.00

c. Shares held by promoters and promoters group:

NAME OF SHAREHOLDERS	As at 31st March 2024		As at 31st M	Change (%)	
NAME OF SHAREHOLDERS	Nos.	% of holding	Nos.	% of holding	
Meche Private Limited	809,728	16.19	809,728	16.19	-
Piyush I Tamboli	652,934	13.06	652,934	13.06	-
Piyush I Tamboli HUF	482,908	9.66	482,908	9.66	-
Vishakha P Tamboli	333,206	6.66	333,206	6.66	-
Jainam P Tamboli	296,000	5.92	296,000	5.92	-
Kavya P Tamboli	13,050	0.26	13,050	0.26	-
Kasturi H Kamdar	6,200	0.12	6,200	0.12	-
Late Shri R K Menon	1,600	0.03	1,600	0.03	-

NAME OF SHAREHOLDERS	As at 31st March 2023		As at 31st March 2022		Change (%)
NAME OF SHAREHOLDERS	Nos.	% of holding	Nos.	% of holding	Change (70)
Meche Private Limited	809,728	16.19	809,728	16.19	-
Piyush I Tamboli	652,934	13.06	632,402	12.65	0.41
Piyush I Tamboli HUF	482,908	9.66	482,908	9.66	-
Vishakha P Tamboli	333,206	6.66	333,206	6.66	-
Jainam P Tamboli	296,000	5.92	296,000	5.92	-
Kavya P Tamboli	13,050	0.26	13,050	0.26	-
Kasturi H Kamdar	6,200	0.12	6,200	0.12	-
Late Shri R K Menon	1,600	0.03	1,600	0.03	-

NAME OF SHAREHOLDERS	As at 31st	March 2024	As at 31st March 2023	
NAIVIE OF SHAKEHOLDERS	Nos.	% of holding	Nos.	% of holding
Meche Private Limited	809,728	16.19	809,728	16.19
Piyush I Tamboli	652,934	13.06	652,934	13.06
Piyush I Tamboli HUF	482,908	9.66	482,908	9.66
Rekha N Shah	500,000	10.00	500,000	10.00
Vishakha P Tamboli	333,206	6.66	333,206	6.66
Jainam P Tamboli	296,000	5.92	296,000	5.92

d. Shares held by each shareholder holding more than five percent shares :

e. Rights, preferences and restrictions attached to shares :

The company has one class of equity shares having a face value of Rs.10 each ranking pari pasu in all respect including voting rights and entitlement to dividend. Each holder of equity shares is entitled to one vote per share. Dividend proposed by the board of directors and approved by the shareholders in the annual general meeting is paid to the shareholders

NOTE 16 : OTHER EQUITY

		(Rs. in Lacs)
PARTICULARS	31st March 2024	31st March 2023
GENERAL RESERVE		
Balance at the beginning of the year	6,000.00	5,877.05
Add: transferred from retained earnings	-	122.95
Balance at the end of the year	<u>6,000.00</u>	<u>6,000.00</u>
RETAINED EARNINGS		
Balance at the beginning of the year	1,332.74	912.11
Profit for the year	780.47	556.08
Appropriations		
Transfer to general reserve	-	(122.95)
Final dividend, declared and paid during the year	(50.00)	(12.50)
Balance at the end of the year	<u>2,063.21</u>	<u>1,332.74</u>
SECURITIES PREMIUM ACCOUNT	25.20	25.20
OTHER COMPONENTS OF EQUITY		
Remeasurement of defined benefit plans (net of tax)	(6.69)	(4.77)
	(6.69)	(4.77)
TOTAL OTHER EQUITY	8,081.72	7,353.17

General reserve: The Company has transferred a portion of the net profit of the Company before declaring dividend to general reserve pursuant to the earlier provisions of Companies Act, 1956. Mandatory transfer to general reserve is not required under Companies Act, 2013 and the Company can optionally transfer any amount from the surplus of profit or loss to the General Reserve.

Retained earnings: Retained earnings are the profits that the Company has earned till date, less transfers to general reserve, dividends or other distributions paid to shareholders.

Securities Premium Account: The amount received in excess of face value of the equity shares is recognised in Securities Premium Reserve.

Remeasurement of defined benefit plans: The Company has recognised remeasurement gains/(loss) on defined benefit plans in OCI. These changes are accumulated within the OCI reserve within other equity. The Company transfers amount from this reserve to retained earning when the relevant obligations are derecognized.

NOTE 17 : BORROWINGS

				(Rs. in Lacs)
	Non-c	urrent	Curr	rent
PARTICULARS	31st March 2024	31st March 2023	31st March 2024	31st March 2023
SECURED				
Term loans from banks	1,227.99	1,689.07	-	-
Working capital finance from banks	-	-	5,303.22	3,953.50
Current maturities of long term debts from banks	-	-	892.75	841.76
	1,227.99	1,689.07	6,195.97	4,795.26
UNSECURED	-	-	-	-
TOTAL BORROWING	1,227.99	1,689.07	6,195.97	4,795.26

Note: Term loan and working capital finance from bank of baroda are secured by equitable mortgage of land & building and hypothecation of plant & equipment, inventories, book debts, fixed deposits and further secured by personal guarantee of one of the directors. Hire purchase finance is hypothicated against the vehicles.

NOTE 18 : OTHER FINANCIAL LIABILITIES

				(Rs. in Lacs)
	Non-c	urrent	Cur	rent
PARTICULARS	31st March	31st March	31st March	31st March
	2024	2023	2024	2023
Payable towards services received	5.42	3.53	109.49	108.30
Unclaimed dividend	-	-	4.50	4.74
Interest accrued and but not due	-	-	0.50	-
TOTAL OTHER FINANCIAL LIABILITIES	5.42	3.53	114.49	113.04

NOTE 19 : PROVISIONS

				(Rs. in Lacs)
	Non-c	urrent	Curr	rent
PARTICULARS	31st March 2024	31st March 2023	31st March 2024	31st March 2023
Provision for leave encashment	28.97	25.81	5.23	8.58
Gratuity fund obligations (net)	43.40	28.89	29.55	28.35
Provision for bonus	-	-	43.62	43.61
TOTAL PROVISIONS	72.37	54.70	78.40	80.54

NOTE 20 : DEFFERED TAX LIABILITY

	(Rs. in Lacs)
31st March 2024	31st March 2023
930.49	848.91
-	(55.39)
(337.41)	(340.04)
593.08	453.48
	930.49 - (337.41)

NOTE 21 : OTHER LIABILITIES

				(Rs. in Lacs)
	Non-c	urrent	Curi	rent
PARTICULARS	31st March 2024	31st March 2023	31st March 2024	31st March 2023
Advances from customers			77.93	104.94
Statutory liabilities	-	-	235.83	312.60
Other liabilities	-	-	1.83	0.58
TOTAL OTHER LIAIBILITIES	-	-	315.59	418.12

NOTE 22 : TRADE PAYABLE

		(Rs. in Lacs)
	Curr	ent
PARTICULARS	31st March 2024	31st March 2023
TRADE PAYABLE		
Total outstanding dues of Micro, Small & Medium Enterprises		
(refer note no. 37)	944.69	791.50
Total outstanding dues of creditors other than Micro, Small &		
Medium Enterprises	1,255.31	3,045.29
TOTAL TRADE PAYABLE	2,200.00	3,836.79

22.1 Trade Payables ageing schedule is as follows

(Rs. In Lacs)

Particular	Not Due	Less than 1 year	1 - 2 years	2 - 3 years	> 3 years	Total		
31st March, 2024	31st March, 2024							
Outstanding dues to MSME	607.14	337.09	-	0.46	-	944.69		
Others	30.42	1,199.05	18.04	4.19	3.61	1,255.31		
Total	637.56	1,536.14	18.04	4.65	3.61	2,200.00		
31st March, 2023								
Outstanding dues to MSME	-	791.50	-	-	-	791.50		
Others	30.93	2,995.47	17.30	0.21	1.38	3,045.29		
Total	30.93	3,786.97	17.30	0.21	1.38	3,836.79		

NOTE 23 : REVENUE FROM OPERATIONS

NOTE 25 : REVENUE FROM OPERATIONS		(Rs. in Lacs)
PARTICULARS	2023-2024	2022-2023
Revenue from sale of products:		
Export sales	2,239.26	1,620.44
Domestic sales	<u>14,523.76</u>	<u>15,125.51</u>
	16,763.02	16,745.95
Other operating revenue:		
Energy credits from wind mills operations	284.90	208.11
Export incentives and credits	47.78	56.54
TOTAL REVENUE FROM OPERATION	17,095.70	17,010.60

NOTE 24 : OTHER INCOME

NOTE 24 : OTHER INCOME		(Rs. in Lacs)
PARTICULARS	2023-2024	2022-2023
Interest receipts	23.45	17.92
Foreign currency fluctuation gain	31.72	16.90
Rent income on investment properties	0.84	0.84
Gain on disposal of property, plant & equipment	0.61	10.57
Insurance claim received	49.30	-
Miscellaneous income	4.54	0.32
Sundry balance written back (net)	1.38	-
TOTAL OTHER INCOME	111.84	46.55

NOTE 25 : COST OF MATERIALS CONSUMED

NOTE 25 . COST OF MATERIALS CONSOMED		(Rs. in Lacs)
PARTICULARS	2023-2024	2022-2023
Raw materials consumed:		
Opening stock	997.77	685.81
Add : Purchase	<u>4,696.69</u>	<u>5,445.18</u>
	5,694.46	6,130.99
Less : Closing Stock	(859.93)	(997.77)
TOTAL COST OF MATERIALS CONSUMED	4,834.53	5,133.22

NOTE 26 : CHANGES IN INVENTORIES

		(Rs. in Lacs)
PARTICULARS	2023-2024	2022-2023
Closing Stock:		
Work in progress	2,151.31	2,470.86
Finished goods	<u>803.56</u>	<u>475.42</u>
	2,954.87	2,946.28
Opening Stock:		
Work in progress	2,470.86	1,767.18
Finished goods	<u>475.42</u>	<u>677.23</u>
	2,946.28	2,444.41
TOTAL CHANGES IN INVENTORIES	(8.59)	(501.87)

NOTE 27 : EMPLOYEE BENEFIT EXPENSES

	(Rs. in Lacs)				
PARTICULARS	2023-2024	2022-2023			
Salaries, wages and bonus	559.26	572.04			
Directors' remuneration	286.23	132.01			
Contribution to provident fund and other funds	93.90	79.14			
Staff welfare expenses	23.16	10.80			
TOTAL EMPLOYEE BENEFIT EXPENSES	962.55	793.99			

NOTE 28 : FINANCE COSTS

		(Rs. in Lacs)
PARTICULARS	2023-2024	2022-2023
Banks	641.37	554.57
Income Tax	0.12	0.15
Others	<u>16.18</u>	<u>66.87</u>
	657.67	621.59
Other Borrowing cost	54.04	58.40
TOTAL FINANCE COSTS	711.71	679.99

NOTE 29 : DEPRECIATION & AMORTISATION EXPENSES

		(Rs. in Lacs)
PARTICULARS	2023-2024	2022-2023
Property, plant & equipment	766.61	718.05
Investment properties	0.02	0.01
Intangible assets	14.93	12.48
Right of use assets	0.56	8.72
TOTAL DEPRECIATION & AMORTISATION EXPENSES	782.12	739.26

NOTE 30 : OTHER EXPENSES

PARTICULARS	2023-2024	2022-2023
Manufacturing Expenses: Power and fuel	2 152 22	2 274 50
	2,152.23	2,374.50
Machinery repairs and maintenance	111.49	102.36
Stores and spares	787.79	1,264.64
Fettling and other external processing charges	4,511.47	4,357.60
Other expenses	<u>318.49</u>	288.18
	7,881.47	8,387.28
Selling & Distribution Expenses:		
Sales commission	13.95	17.79
Export freight and insurance	2.30	3.59
Other selling expenses	<u>377.40</u>	<u>506.73</u>
	393.65	528.11
Administrative & Other Expenses:		
Rent	8.53	8.43
Travelling and conveyance expenses	113.60	114.79
Insurance premiums	21.24	20.49
Advertisement expenses	5.33	5.70
Repairs to buildings and others	21.41	29.79
Legal and professional fees	40.38	59.24
Corporate social responsibility expenses	6.55	
Donations	4.10	4.18
Payment to auditors	6.80	5.65
Directors sitting fees	6.80	4.56
Bank discount, commission and other charges	17.61	4.30
Rates and taxes	6.02	6.28
Sundry balances written off	8.02	14.07
Miscellaneous expenses	242.99	230.72
	501.36	521.62
TOTAL OTHER EXPENSES	8,776.48	9,437.01
Expenditure towards Corporate Social Responsibility (CSR) activit	ies	
 Amount required to be spent u/s 135(5) of the Companies Act 2013 	5.36	-
2. Amount spent in cash during the year	-	-
		-
i) Construction/acquisition of any asset		N.A.
i) Construction/acquisition of any assetii) On purposes other than (i) above	6.55	
ii) On purposes other than (i) above	6.55	
· · ·	6.55	
ii) On purposes other than (i) above3. Shortfall at the end of the year4. Reason for shortfall		
ii) On purposes other than (i) above3. Shortfall at the end of the year4. Reason for shortfall	6.55 - Education, healtl	-
 ii) On purposes other than (i) above 3. Shortfall at the end of the year 4. Reason for shortfall 5. Nature of CSR activities 	- Education, healtl environmental su	- n, wellness,
ii) On purposes other than (i) above3. Shortfall at the end of the year4. Reason for shortfall	- Education, healtl	- n, wellness,
 ii) On purposes other than (i) above 3. Shortfall at the end of the year 4. Reason for shortfall 5. Nature of CSR activities 6. Details of related party transactions in relation to CSR 	- Education, healtl environmental su	- n, wellness,
 ii) On purposes other than (i) above 3. Shortfall at the end of the year 4. Reason for shortfall 5. Nature of CSR activities 6. Details of related party transactions in relation to CSR expenditure to Tamboli Foundation Trust 	- Education, healtl environmental su	n, wellness, ustainability. -
 ii) On purposes other than (i) above 3. Shortfall at the end of the year 4. Reason for shortfall 5. Nature of CSR activities 6. Details of related party transactions in relation to CSR expenditure to Tamboli Foundation Trust Payment to Auditors 	- Education, health environmental su 6.55	n, wellness, ustainability. -
 ii) On purposes other than (i) above 3. Shortfall at the end of the year 4. Reason for shortfall 5. Nature of CSR activities 6. Details of related party transactions in relation to CSR expenditure to Tamboli Foundation Trust Payment to Auditors Audit fees (including quarterly limited review) Taxation matters 	- Education, healtl environmental su 6.55 6.40 -	- n, wellness, ustainability. - 5.30 -
 ii) On purposes other than (i) above 3. Shortfall at the end of the year 4. Reason for shortfall 5. Nature of CSR activities 6. Details of related party transactions in relation to CSR expenditure to Tamboli Foundation Trust Payment to Auditors Audit fees (including quarterly limited review) 	- Education, health environmental su 6.55	- n, wellness,

NOTE 31 : EARNING PER SHARE

		(Rs. in Lacs)
PARTICULARS	2023-2024	2022-2023
Profit for the year (Rs. in lacs)	780.47	556.08
Weighted average number of shares (Nos)	5,000,000	5,000,000
Earnings per share (Basic and Diluted)	15.61	11.12
Face value per share	10.00	10.00

NOTE 32 : FAIR VALUE MEASUREMENT

Financial instruments by category

	31st March 2024		31st March 2023					
Particulars	FVPL	FVOCI	Amortised	Fair	FVPL	FVOCI	Amortised	Fair
			cost	Value			cost	Value
Financial assets								
Investments	-	-	25.00	25.00	-	-	25.00	25.00
Trade receivables	-	-	3,642.35	3,642.35	-	-	3,565.57	3,565.57
Loans - non- current	-	-	37.28	37.28	-	-	48.56	48.56
Loans- current	-	-	49.23	49.23	-	-	50.76	50.76
Other financial assets - non- current	-	-	358.72	358.72	-	-	360.48	360.48
Other financial assets - current	-	-	39.63	39.63	-	-	36.19	36.19
Cash and cash equivalents	-	-	142.30	142.30	-	-	52.87	52.87
Other bank balances	-	-	119.54	119.54	-	-	80.14	80.14
Total financial assets	-	-	4,414.05	4,414.05	-	-	4,219.57	4,219.57
							•	•
Financial liabilities								
Borrowings			4 007 00	4 997 99			4 600 07	4 600 07
Long term borrowings	-	-	1,227.99	1,227.99	-	-	1,689.07	1,689.07
Short term borrowings	-	-	6,195.97	6,195.97	-	-	4,795.26	4,795.26
Trade payables	-	-	2,200.00	2,200.00	-	-	3,836.79	3,836.79
Lease liabilities - non-current	-	-	-	-	-	-	-	-
Lease liabilities - current	-	-	-	-	-	-	-	-
Other financial liabilities - non- current	-	-	5.42	5.42	-	-	3.53	3.53
Other financial liabilities – current	-	-	114.49	114.49	-	-	113.04	113.04
Total financial liabilities			9,743.87	9,743.87			10,437.69	10,437.69

NOTE 33 : FINANCIAL RISK MANAGEMENT

Risk	Exposure arising from	Measurement	Management
Credit Risk	Cash and cash equivalents, financial assets and trade receivables	Credit ratings/ Aging analysis, credit evaluation	Diversification of counter parties, investment limits, check on counter parties basis credit rating and number of overdue days
Liquidity Risk	Other liabilities	Maturity analysis	Maintaining sufficient cash/cash equivalents and marketable securities
Market Risk	Financial assets and liabilities not denominated in INR	Sensitivity analysis	Constant evaluation and proper risk management policies

The Company's activities expose it to credit risk, liquidity risk and market risk.

The Board provides guiding principles for overall risk management as well as policies covering specific areas such as foreign exchange risk, credit risk and investment of surplus liquidity.

A. CREDIT RISK :

Credit risk refers to the risk of a counter party default on its contractual obligation resulting into a financial loss to the Company. The maximum exposure of the financial assets represents trade receivables, work in progress and other receivables.

In respect of trade receivables, the Company uses a provision matrix to compute the expected credit loss allowances for trade receivables in accordance with the expected credit loss (ECL) policy of the Company. The Company regularity reviews trade receivables and necessary provisions, wherever required, are made in the financial statements.

B. LIQUIDITY RISK :

Liquidity risk is the risk that the Company will encounter difficulty in raising funds to meet its commitments associated with financial instruments. Liquidity risk may result from an inability to sell a financial assets quickly at close to its fair value.

The Company manages liquidity risk by maintaining adequate reserves and banking facilities by continuously monitoring forecast and actual cash flows and by matching the maturity profiles of financial assets and liabilities.

Contractual maturities of significant financial liabilities are as follows:

(Rs. in Lacs)

Particulars	Less than or equal to one year	more than one year	Total
As on 31st March 2024			
Financial liabilities			
Long term borrowings	-	1,227.99	1,227.99
Short term borrowings	6,195.97	-	6,195.97
Trade payables	2,200.00	-	2,200.00
Other financial liabilities	114.49	5.42	119.91
Total financial liabilities	8,510.46	1,233.41	9,743.87
As on 31st March 2023			
Financial Liabilities			
Long term borrowings	-	1689.07	1,689.07
Short term borrowings	4,795.26	-	4,795.26
Trade payables	3,836.79	-	3,836.79
Other financial liabilities	113.04	3.53	116.57
Total financial liabilities	8,745.09	1,692.60	10,437.69

C. Market Risk :

Market risk is the risk that the fair value or future cash flows of a financial instrument will fluctuate because of changes in market prices. Such changes in the values of financial instruments may result from changes in foreign currency exchange rates, interest rates, credit, liquidity and other market changes.

The Company has several balances in foreign currency and consequently, the Company is exposed to foreign exchange risk. The Company evaluates exchange rate exposure arising from foreign currency transactions and follows established risk management policies.

(a) Interest Rate Risk :

Interest rate risk is the risk that the fair value or future cash flows of a financial instrument will fluctuate because of changes in market interest rates. The Company's exposure to the risk of changes in market interest rates relates primarily to the Company's long-term debt obligations with floating interest rates. The Company manages its interest rate risk by having a balanced portfolio of fixed and variable rate loans and borrowings.

(b) Interest Rate Sensitivity :

The following table demonstrates the sensitivity to a reasonably possible change in interest rates on that portion of loans and borrowings affected. With all other variables held constant, the Company's profit before tax is affected through the impact on floating rate borrowings, as follows:

		(Rs. in Lacs)
Particulars	Increase/decrease in basis	Effect of profit before tax
	points	
March 31, 2024	+100	74.24
	-100	(74.24)
March 31, 2023	+100	64.84
	-100	(64.84)

Company's exposure to foreign currency risk at the end of each reporting period is as under:

(c) Exposure in foreign currency –Unhedged

		(Rs. in Lacs)
Currency	31st March 2024	31st March 2023
Option Contract - Sell		
USD	4.98	2.26
EURO	5.29	2.23

(d) Foreign currency sensitivity :

The Company is mainly exposed to changes in USD and EURO. The below table demostrates the sentivity to a 5% increase or decrease in the USD and EURO against INR, with all other variables held constant. The sentivity analysis is prepared on the the net unhedged exposure of the Company as at reporting date. 5% represents management's assessment of reasonably possible change in foreign exchange rate.

	-		(Rs. in Lacs)
Particulars	Currency	Change in rate	Effect of profit before tax
March 31, 2024	USD	+5%	20.77
	USD	-5%	(20.77)
March 31, 2023	USD	+5%	9.29
	USD	-5%	(9.29)
March 31, 2024	EURO	+5%	23.87
	EURO	-5%	(23.87)
March 31, 2023	EURO	+5%	9.96
	EURO	-5%	(9.96)

NOTE 34 : CAPITAL MANAGEMENT

The Company's capital management objective is to maximize the total shareholders' returns by optimizing cost of capital through flexible capital structure that supports growth. Further, the Company ensures optimal credit risk profile to maintain/enhance credit rating.

The Company determines the amount of capital required on the basis of annual operating plan and long-term strategic plans. The funding requirements are met through internal accruals and long-term/short-term borrowings. The Company monitors the capital structure on the basis of net debt to equity ratio and maturity profile of the overall debt portfolio of the company.

The following table summarizes the capital of the Company:

		(Rs. in Lacs)
Particulars	As at	
	31st March 2024	31st March 2023
Total debt	7,423.96	6,484.33
Total equity	8,581.72	7,853.17
Total debt to equity ratio	0.87	0.83

Dividends:

		(Rs. in Lacs)
Dividends recognized in the financial statements	31st March 2024	31st March 2023
Final dividend for the year ended 31st March, 2024 of Rs 1.00 and	50.00	12.50
31st March, 2023 of Rs 1.00 per equity share		
Dividends not recognized in the financial statements		
The Board of Directors have recommended the payment of final	50.00	50.00
dividend of Rs. 1.00 (Rs. 1.00 in the previous year) per share for the		
financial year 2023-24. The proposed dividend is subject to the		
approval of the shareholders in the ensuing general meeting		

NOTE 35 : CONTINGENT LIABILITIES

			(Rs. in Lacs)
NO	PARTICULARS	31st March 2024	31st March 2023
1	In respect of disputed income tax liabilities	4.43	7.55
2	In respect of value added tax liabilities	11.94	11.94
3	In respect of goods & service tax liabilities	19.61	19.61

NOTE 36 : EMPLOYEE BENEFITS

Funded Scheme : Gratuity

Liability for employee gratuity has been determined by an actuary, appointed for the purpose, in conformity with the principles set out in the Indian Accounting Standard 19 the details of which are as hereunder. The Company makes contributions to approved gratuity fund.

		(Rs. in Lacs)
PARTICULARS	31st March 2024	31st March 2023
Amount recognised in balance sheet		
Present value of funded defined benefit obligation	221.19	213.55
Fair value of plan assets	148.24	156.31
Net funded obligation	(72.95)	(57.24)
Expense recognised in the statement of profit and loss		
Current service cost	8.75	9.12
Interest on net defined benefit asset	4.24	3.37
Total expense charged to profit and loss Account	12.99	12.49
Amount recorded as other comprehensive income		
Remeasurements during the period due to:		
Return on plan assets, excluding interest income	(2.85)	5.00
Actual (gain)/loses on obligation for the period	0.14	(1.75)
Amount recognised in OCI outside profit & loss account	(2.71)	3.25
Reconciliation of net liability/(asset)		
Opening net defined benefit liability/(asset)	57.25	48.88
Expense charged to profit and loss account	12.99	12.49
Amount recognised outside profit and loss account	2.71	(3.25)
Benefits paid	-	-
Employer contributions	-	(0.87)
Closing net defined benefit liability/(asset)	72.95	57.25
Movement in benefit obligation		
Opening of defined benefit obligation	213.55	205.06
Current service cost	8.75	9.12
Interest on defined benefit obligation	15.78	14.14
Actuarial loss/(gain) arising from change in financial assumptions	2.85	(5.00)
Benefits paid	(19.75)	(9.77)
Closing of defined benefit obligation	221.19	213.55

Movement in plan assets		
Opening fair value of plan assets	156.31	156.19
Actuarial gain/(loss) arising from change in financial assumptions	0.14	(1.75)
Interest income	11.54	10.77
Contributions by employer	-	0.87
Benefits paid	(19.75)	(9.77)
Closing of defined benefit obligation	148.24	156.31
Principal actuarial assumptions		
Discount Rate	7.19%	7.39%
Salary escalation rate p.a.	7.00%	7.00%

Sensitivity analysis for significant assumptions is shown as below :

			(Rs. in Lacs)
NO	SENSITIVITY LEVEL	31st March,2024	31st March,2023
1	Discount Rate - 1% Increase	(9.43)	(9.01)
2	Discount Rate - 1% Decrease	10.50	10.07
3	Salary - 1% Increase	10.42	9.84
4	Salary - 1% Decrease	(9.53)	(8.95)
5	Employee Turnover - 1% Increase	(0.03)	0.10
6	Employee Turnover - 1%Decrease	0.02	(0.13)

The following are the expected future benefit payments for the defined benefit plan:

31st March,2024	31st March,2023
	515t Widt CI1,2025
porting 50.24	44.36
100.72	103.87
184.07	180.98
	porting 50.24 100.72

NOTE 37

Disclosure under the Micro, Small and Medium Enterprises Development Act, 2006 are provided as under for the year 2023-24, to the extent the Company has received intimation from the suppliers regarding their status under the Act.

NO	PARTICULARS	31st March,2024	31st March,2023
	Principal amount and the interest due thereon remaining unpaid to each supplier at the end of each accounting year (but within due date as per MSMED Act)		
1	Principal amount due to micro, small and medium enterprise	944.69	791.50
2	Interest due on above	-	-

NOTE 38

As per Ind AS 24, Disclosure of transactions with related parties (as identified by the management) as defined in Ind AS are given below

SR	PARTICULARS	COUNTRY OF INCORPORATION
NO		
Α	Subsidiary	
1	I&PCL Vacuum Cast Limited	India
	A wholly-owned subsidiary	
В	Associates	
1	Tamboli Foundry Supplies and Services Limited	India
2	Shri Tamboli Foundation	India
3	Meche Private Limited	India
С	Key management personnel and relatives	
1	Shri Piyush I Tamboli	Chairman & Managing Director
2	Shri B. Pratapkumar	Whole Time Director
3	Smt. Vishakha P Tamboli	Non-Independent Director
4	Shri Jainam P Tamboli (w.e.f. 10th August 2023)	Whole time director & Chief financial officer
5	Shri Vimal Ambani (upto 30th January,2024)	Independent Director
6	Shri Hemant Shah (upto 14th November, 2022)	Independent Director
7	Smt. Mamtadevi L Raol	Independent Director
8	Shri Saurabh Paddar (w.e.f. 14th November, 2022)	Independent Director
9	Shri Pankaj N Bhayani (6th February, 2023)	Independent Director
10	Shri Jatan G Shah (w.e.f. 30th January, 2024)	Independent Director
11	Ms. Jagruti Vaghela (upto 31st May,2023)	Chief Financial Officer
12	Ms. Hetal Kapadia	Company Secretary

		(Rs. in Lacs)
NATURE OF TRANSACTION	Year Ended 31st March,2024	Year Ended 31st March,2023
Subsidiary		
Advance granted/(received back)	(0.57)	(0.93)
Outstanding balances:		
Trade payables	9.27	9.85
Associates		
Purchase of materials and services		
Meche Private Limited	159.63	107.50
<u>Total</u>	159.63	107.50
Reimbursement of expenses		
Tamboli Foundry Supplies and Services Limited	11.05	0.45
Corporate social responsibility:		
Shri Tamboli Foundation	6.55	-
Loan accepted		
Tamboli Foundry Supplies and Services Limited	-	120.00
Loan repaid		
Tamboli Foundry Supplies and Services Limited	0.00	120.00
Outstanding balances: -		
Tamboli Foundry Supplies and Services Limited		
Security deposits	100.00	100.00
Capital advance	306.00	306.00
Trade Receivable	3.81	3.81
Trade advances to suppliers	11.05	-
Meche Private Limited		
Security deposits given	100.00	100.00
Trade advances to suppliers	0.00	2.05
Trade Payable	16.77	-

Key management personnel		
Remuneration		
Shri Piyush I Tamboli	237.16	104.17
Shri Jainam P Tamboli	21.41	2.63
Shri B. Pratapkumar	27.76	25.21
Ms. Jagruti Vaghela	1.97	10.97
Ms. Hetal Kapadia	2.35	1.80
Т	otal 290.65	144.78
Guarantee Commission		
Shri Piyush I Tamboli	22.48	40.78
Sitting fees		
Smt. Vishakha P Tamboli	1.40	0.80
Shri Saurabh Poddar	1.77	0.50
Shri Vimal Ambani	1.26	0.38
Shri Hemant Shah	-	1.09
Smt. Mamtadevi L Raol	1.64	1.79
Shri Pankaj Bhayani	0.53	-
Shri Jatan Shah	0.20	-
Τ	otal 6.80	4.56
Salary expenses		
Shri Jainam P Tamboli	0.00	7.07
Loan accepted		
Shri Piyush I Tamboli	150.00	5.00
Shri Jainam P Tamboli	-	22.25
Τι	otal 150.00	27.25
Loan repaid		
Shri Piyush I Tamboli	150.00	5.00
Shri Jainam P Tamboli	-	22.25
Τι	otal 150.00	27.25

Additional Regulatory Information pursuant to clause 6L of General Instructions for preparation of Balance Sheet as given in Part I of Division II of Schedule III to the Companies Act, 2013, are given hereunder to the extent relevant and other than those given elsewhere in any other notes to the financial Statement.

a. Ratio

116

variance, if	5%						rofit						current	rofit		le
Reason for variance,	more than 25%						Increase in profit						Decrease in current liabilities	Increase in profit		Not Applicable
Variance		4.86	1 1 7	4.//	9.76		79,47	11.01	12.26		0.93		(c9.601)	39.65	13.90	I
As at 31st March	2023	1.00		U.83	1.29		7.34	94.54	69.91		89.86		(412.28)	3.27	9.84	-
As at 319	2024	1.04		U.8/	1.42		9.50	104.95	78.47		90.69		39.79	4.57	11.21	ı
Denominator		Current Liabilities		snarenoiders equity	Interest costs, lease payments,	repayment of long-term borrowings	Average shareholder's equity	Average inventory	Average trade receivables		Average trade payables		Working capital	Operating revenue	Capital employed	Average invested funds
Numerator		Current Assets	T	lotal debt	Earning available to service debt		Net profit after taxes	Sales	Net credit sales		Net credit purchases		Uperating revenue	Net profit	Earning before interest and taxes	Income generated from invested funds
Particulars		Current Ratio (in times)		Dept-Equity Ratio (in times)	Debt Service Coverage Ratio (in times)		Beturn on Equity Ratio (%)	Inventory Turnover Ratio (No. of days)	Trade Receivables Turnover Ratio (No. of days)	_	Trade Payables Turnover Ratio (No. of days)		Net Capital Jurnover Katio (in times)	Net Profit Ratio (%)	Return on Capital Employed(%)	Return on Investments (%)
No.		1	ſ	Z	m		4	5	9		7	(×	6	10	11

- b. The title deeds of all immovable properties (other than properties where the Company is the lessee and the lease agreements are duly executed in favour of the lessee), disclosed in the financial statements included under Property, Plant and Equipment are held in the name of the Company as at the balance sheet date.
- c. The Company does not have any Benami property, where any proceeding has been initiated or pending against the Company for holding any Benami property.
- d. The Company has not traded or invested in Crypto currency or Virtual Currency during the financial year.
- e. The Company has not been declared as a willful defaulter by any lender who has powers to declare a company as a willful defaulter at any time during the financial year or after the end of reporting period but before the date when the financial statements are approved.
- f. The Company does not have any transactions with struck-off companies.
- g. The Company has compiled with the number of layers prescribed under clause (87) of section 2 of the Companies Act 2013 read with Companies (Restrictions on number of Layers) Rules, 2017.
- h. The company has not advanced or loaned or invested funds to any other person(s) or entity(is), including foreign entities(intermediaries), with the understanding that the intermediary shall;
- (i) Directly or indirectly lend or invest in other persons or entities identified in any manner whatsoever by or on behalf of the Company (Ultimate Beneficiaries), or
- (ii) Provide any guarantee, security or the like to or on behalf of the Ultimate Beneficiaries.
- i. The Company has not received any funds from any person(s) or entity(ies), including foreign entities (Funding Party) with the understanding (whether recorded in writing or otherwise) that the Company shall;
 - (i) Directly or indirectly lend or invest in other persons or entities identified in any manner whatsoever by or on behalf of the Funding Party (Ultimate beneficiaries), or
 - (ii) Provide any guarantee, security or the like to or on behalf of the Ultimate Beneficiaries.
- j. The Company does not have any transactions which is not recorded in the books of accounts but has been surrendered or disclosed as income during the year in the tax assessments under the Income Tax Act, 1961 (such as, search or survey or any other relevant provisions of the Income Tax Act, 1961).
- k. Quarterly returns or statements of current assets filed by the Company with banks are generally in agreement with the books of accounts.
- I. The Company has used the borrowings from banks for the specific purpose for which it was obtained.
- m. The Company does not have any charges or satisfaction which is yet to be registered with ROC beyond the statutory period.
- n. The Company is operating under ERP environment which is fully integrated financial accounting and reporting system. The management confirms that the accounting software used by the Company for maintaining books of account has a feature of recording audit trail (edit log) facility which has been operated throughout the year for all transactions recorded in the software and the audit trail feature is not being tampered with.
- 40. Balances for trade receivables, trade payables and loans and advances are subject to confirmations from the respective parties.
- 41. All the amounts are stated in ₹ in lacs, unless otherwise stated.
- 42. Figures of previous years have been regrouped and rearranged wherever necessary.

For P A R K & COMPANY

Chartered Accountants

ASHISH DAVE

Partner

Place : Bhavnagar Date : 29th May, 2024

For and on behalf of Board of Directors

HETAL KAPADIYA Company Secretary PIYUSH TAMBOLI

Chairman & Managing Director DIN : 00146033

JAINAM TAMBOLI

Whole Time Director & Chief Financial Officer DIN : 07680976

INVESTMENT & PRECISION CASTINGS LTD

INDEPENDENT AUDITOR'S REPORT

То

The Members of

INVESTMENT & PRECISION CASTINGS LIMITED

Report on the Consolidated Financial Statements

Opinion

We have audited the accompanying consolidated financial statements of **Investment & Precision Castings Limited** ("the Holding Company") and its wholly-owned subsidiary, I&PCL Vacuum Cast Limited (the Holding Company and its subsidiary together referred to as "the Group"), which comprise the Consolidated Balance Sheet as at 31st March 2024, the consolidated statement of profit and loss including other comprehensive income, the consolidated statement of changes in equity and the consolidated cash flow statement for the year then ended and notes to the consolidated financial statements, a summary of the significant accounting policies and other explanatory information (hereinafter referred to as "the consolidated financial statements").

In our opinion and to the best of our information and according to the explanations given to us and based on the consideration of the reports of other auditors on separate financial statements of the subsidiary referred to in the Other Matters paragraph below, the aforesaid consolidated financial statements give the information required by the Companies Act, 2013 ("the Act") in the manner so required and give a true and fair view in conformity with the Indian Accounting Standards prescribed under section 133 of the Act read with the Companies (Indian Accounting Standards) Rules, 2015, as amended, ('Ind AS") and the other accounting principles generally accepted in India, of the consolidated state of affairs of the Group as at 31st March 2024, of its consolidated profit including other comprehensive income, consolidated changes in equity and consolidated cash flows for the year ended on that date.

Basis for Opinion

We conducted our audit of the consolidated financial statements in accordance with the Standards on Auditing (SAs) specified under Section 143(10) of the Act. Our responsibilities under those Standards are further described in the Auditor's Responsibilities for the Audit of the Consolidated Financial Statements section of our report. We are independent of the Company in

accordance with the Code of Ethics issued by the Institute of Chartered Accountants of India (ICAI) together with the ethical requirements that are relevant to our audit of the consolidated financial statements under the provisions of the Act and the Rules made there under, and we have fulfilled our other ethical responsibilities in accordance with these requirements and the ICAI's Code of Ethics. We believe that the audit evidence we have obtained is sufficient and appropriate to provide a basis for our opinion on the consolidated financial statements.

Key Audit Matters

Key audit matters are those matters that, in our professional judgment were of most significance in our audit of the consolidated financial statements of the current period. These matters were addressed in the context of our audit of the standalone financial statements as a whole, and in our forming our opinion thereon, and we do not provide a separate opinion on these matters.

We have determined the matters described below to be the key audit matters to be communicated in our report:

Key Audit Matter

Revenue from the sale of goods ("Revenue") is recognized when the Company performs its obligation to its customers, the amount of revenue can be measured reliably and recovery of the consideration is probable. The timing of such recognition is when the control over the same is transferred to the customer, which is mainly upon delivery. The timing of revenue recognition is relevant to the reported performance of the Company.

Auditor's Response

Our audit approach was a combination of test of internal controls and substantive procedures including assessing the appropriateness of the Company's revenue recognition accounting policies in line with Ind AS 115 ("Revenue from Contracts with Customers") and testing thereof; evaluating the integrity of the general information and control environment and testing the operating effectiveness of key controls.

Information Other than the Consolidate Financial Statements and Auditor's Report Thereon

The Holding Company's Board of Directors is responsible for the preparation of the other information. The other information comprises the information included in the Board's Report including Annexures to Board's Report, Management Discussion and Analysis, Shareholder's Information, but does not include the consolidated financial statements and auditor's report thereon.

Our opinion on the consolidated financial statements does not cover the other information and we do not express any form of assurance conclusion thereon.

In connection with our audit of the consolidated financial statements, our responsibility is to read the other information and, in doing so, consider whether the other information is materially inconsistent with the consolidated financial statements or our knowledge obtained during the course of our audit or otherwise appears to be materially misstated. If, based on the work we have performed, we conclude that there is material misstatement of this other information, we are required to report that fact. We have nothing to report in this regard.

Management's Responsibility for the Consolidate Financial Statements

The Holding Company's Board of Directors is responsible for the matters stated in Section 134(5) of the Act with respect to the preparation of these consolidated financial statements that give a true and fair view of the consolidated financial position, consolidated financial performance including other comprehensive income, consolidated changes in equity and consolidated cash flows of the Group in accordance with the Ind AS and accounting principles generally accepted in India. This responsibility also includes maintenance of adequate accounting records in accordance with the provisions of the Act for safeguarding of the assets of the Group and for preventing and detecting frauds and other irregularities; selection and application of appropriate accounting policies; making judgments and estimates that are reasonable and prudent; and design, implementation and maintenance of adequate internal financial controls, that were operating effectively for ensuring the accuracy and completeness of the accounting records, relevant to the preparation and presentation of the consolidated financial statements that give a true and fair view and are free from material misstatement, whether due to fraud or error, which have been used for the purpose of preparation of the consolidated financial statements by the Directors of the Holding Company, as aforesaid.

In preparing the consolidated financial statements, the respective Board of Directors of the companies included

in the Group are responsible for assessing the Group's ability to continue as a going concern, disclosing, as applicable, matters related to going concern and using the going concern basis of accounting unless management either intends to liquidate the Group or to cease operations, or has no realistic alternative but to do so.

The respective Board of Directors of the companies included in the Group are also responsible for overseeing financial reporting process of the Group.

Auditor's Responsibility for the Audit of the Consolidated Financial Statements

Our objectives are to obtain reasonable assurance about whether the consolidated financial statements as a whole are free from material misstatement, whether due to fraud or error, and to issue an auditor's report that includes our opinion. Reasonable assurance is high level of assurance, but is not a guarantee that audit conducted in accordance with SAs will always detect a material misstatement when it exists. Misstatements can arise from fraud or error and are considered material if, individually or in the aggregate, they could reasonably be expected to influence the economic decisions of users taken on the basis of these consolidated financial statements.

As part of an audit in accordance with SAs, we exercise professional judgment and maintain professional skepticism throughout the audit. We also:

- Identify and assess the risks of material misstatements of the consolidated financial statements, whether due to fraud or error, design and perform audit procedures responsive to those risks, and obtain audit evidence that is sufficient and appropriate to provide a basis for our opinion. The risk of not detecting a material misstatement resulting from fraud is higher than for one resulting from error, as fraud may involve collusion, forgery, intentional omissions, misrepresentations, or the override of the internal control.
- Obtain an understanding of internal financial controls relevant to the audit in order to design audit procedures that are appropriate in the circumstances. Under section 143(3)(i) of the Act, we are also responsible for expressing our opinion on whether the Company has adequate internal financial controls system in place and the operating effectiveness of such controls.

- Evaluate the appropriateness of accounting policies used and the reasonableness of accounting estimates and related disclosures made by management.
- Conclude on the appropriateness of management's • use of the going concern basis of accounting and, based on the audit evidence obtained, whether a material uncertainty exists related to events or conditions that may cast significant doubt on the ability of the Group to continue as going concern. If we conclude that a material uncertainty exists, we are required to draw attention in our auditor's report to the related disclosures in the consolidated financial statements or, if such disclosures are inadequate, to modify our opinion. Our conclusions are based on the audit evidence obtained up to the date of our auditor's report. However, future events or conditions may cause the Group to cease to continue as a going concern.
- Evaluate the overall presentation, structure and content of the consolidated financial statements, including the disclosure, and whether the consolidated financial statements represent the underlying transactions and events in a manner that achieves fair presentation.
- Obtain sufficient appropriate audit evidence regarding the financial information of the entities or business activities within the Group to express an opinion on the consolidated financial statements. We are responsible for the direction, supervision and performance of the audit of the financial statements of such entities or business activities included in the consolidated financial statements of which we are the independent auditors. For the other entities included in the consolidated financial statements, which have been audited by other auditors, such other auditors remain responsible for the direction, supervision and performance of the audit carried out by them. We remain solely responsible for our audit opinion.

We communicate with those charged with governance of the Holding Company regarding, among other matters, the planned scope and timing of the audit and significant audit findings, including any significant deficiencies in internal control that we identify during our audit.

We also provide those charged with governance with a statement that we have complied with relevant ethical requirements regarding independence, and to communicate with them all relationships and other matters that may reasonably be thought to bear on our independence, and where applicable, related safeguards.

From the matters communicated with those charged with governance, we determine those matters that were of most significance in the audit of the consolidated financial statements of the current period and are therefore the key audit matters. We describe these matters in our auditor's report unless law or regulation precludes public disclosure about the matter or when, in extremely rare circumstances, we determine that a matter should not be communicated in our report because the adverse consequences of doing so would reasonably be expected to outweigh the public interest benefits of such communication

Other Matters

The consolidated financial statements include financial statements of a wholly-owned subsidiary which reflect total assets of Rs. 11.08 lacs as at 31st March, 2024, total revenues of NIL and net loss after tax (including other comprehensive income) of Rs. 1.39 lacs for the year as considered in the Consolidated Financial Statements. These financial statements are audited by other auditors whose report has been furnished to us by the management and our opinion on the consolidated financial statements in so far as it relates to the amounts and disclosures included in respect of this subsidiary and our report in terms of sub-section (3) of Section 143 of the Act, in so far as it relates to aforesaid subsidiary is based solely on the report of the other auditors.

Our opinion on the consolidated financial statements above and our report on other Legal and Regulatory Requirements below is not modified in respect of the these matters.

Report on Other Legal and Regulatory Requirements

1 With respect to the matters specified in clause (xxi) of paragraph 3 and paragraph 4 of the Companies (Auditor's Report) Order, 2020 ("CARO"/"the Order") issued by the Central Government in terms of Section 143(11) of the Act, according to the information and explanations given to us, and based on the CARO reports issued by us and the auditors of the respective companies included in the consolidated financial statements to which reporting under CARO is applicable, as provided to us by the Management of the Holding Company, we report that there are no qualifications or adverse remarks by the respective auditors in the CARO

reports of the said respective companies included in the consolidated financial statements except following:

Sr. No.	Name	CIN	Nature of Relations hip	Clause number of the CARO report which is qualifie d or is adverse
1	Investment	L27100GJ	Holding	(v)
	& Precision	1975PLC	Company	
	Castings	002692		
	Limited			
2	I&PCL	U27300G	Wholly-	(xvii)
	Vacuum	J2010PLC	owned	
	Cast	062162	subsidiary	
	Limited			

- 2. As required by section 143(3) of the Act, based on our audit and on the consideration of the reports of the other auditors on the separate financial statements of the subsidiaries referred to in the Other Matters section above we report, to the extent applicable that :
- a) We have sought and obtained all the information and explanations which to the best of our knowledge and belief were necessary for the purpose of our audit;
- b) In our opinion, proper books of account as required by law have been kept by the Company so far as it appears from our examination of those books;
- c) The consolidated balance sheet, the consolidated statement of profit and loss including other comprehensive income, the consolidated statement of changes in equity and the consolidated cash flow statement dealt with by this report are in agreement with the books of account;
- d) In our opinion, the aforesaid consolidated financial statements comply with the Indian Accounting Standards specified under section 133 of the Act, read with Rule 7 of the Companies (Accounts) Rules, 2015;

- e) On the basis of the written representations received from the directors as on 31st March 2024 and taken on record by the Board of Directors of the Holding Company and the report of statutory auditors of its subsidiary company incorporated in India, none of the directors of the Group is disqualified as on 31st March 2024, from being appointed as a director in terms section 164(2) of the Act;
- f) With respect to the adequacy of internal financial controls over financial reporting of the Holding Company and its subsidiary incorporated in India and operating effectiveness of such controls, our separate report in annexure – A may be referred
- g) In our opinion and to the best of our information and according to the explanations given to us and according to the reports of the statutory auditors of the subsidiary company incorporated in India, remuneration paid by the Holding Company and its subsidiary company incorporated in India, to its directors during the year is in accordance with the provisions of section 197 of the Act.
- With respect to the other matters to be included in the Auditor's Report in accordance with Rule 11 of the Companies (Audit and Auditors) Rules, 2014, in our opinion and to the best of our information and according to the explanation given to us:
 - i. The Company has disclosed the impact of pending litigations on its financial position in its consolidated financial statements;
 - ii. The Company did not have any long-term contracts including derivatives contracts for which there were any material foreseeable losses;
 - iii. There has been no delay in transferring the amounts, required to be transferred, to the Investor Education and Protection Fund by by the Holding company or its subsidiary incorporated in India.
 - iv. a. The respective managements of the Holding Company and its subsidiary, has represented that, to the best of its knowledge and belief, as disclosed in the note no. 40(i) to the accounts, no funds have been advanced or loaned or invested (either from borrowed funds or share premium or any other sources or kind of funds) by the Company to or in any other person or

entity, including foreign entities ("Intermediaries"), with the understanding, whether recorded in writing or otherwise, that the Intermediary shall, whether, directly or indirectly lend or invest in other persons or entities identified in any manner whatsoever by or on behalf of the Company ("Ultimate Beneficiaries") or provide any guarantee, security or the like on behalf of the Ultimate Beneficiaries; and

- b. The respective managements of the holding Company and its subsidiary, other than as disclosed in the note no. 40(j) to the accounts, no funds have been received by the Company from any person or entity, including foreign entities ("Funding Parties"), with the understanding, whether recorded in writing or otherwise, that the Company shall, whether, directly or indirectly, lend or invest in other persons or entities identified in any manner whatsoever by or on behalf of the Funding Party ("Ultimate Beneficiaries") or provide any guarantee, security or the like on behalf of the Ultimate Beneficiaries;
- c. Based on such audit procedures that have been considered reasonable and appropriate in the circumstances, nothing has come to our notice that has caused us to believe that the representations under sub-clause (a) and (b) above, contain any material misstatement.
- The dividend declared or paid during the year by the Holding Company is in compliance with section 123 of the Act.

j) Based on our examination which included compliance test and test checks, the Group has used the accounting software for maintaining books of account which has a feature of recording audit trail (edit log) facility and the same has been operated throughout the year for all transactions recorded in the software. Further, during the course of our audit, we did not come across any instance of audit trail feature being tampered with.

For, PARK&COMPANY

Chartered Accountants FRN : 116825W

ASHISH DAVE

Partner Membership No. : 170275 UDIN: 24170275BKGFFF5353

> Bhavnagar, 29th May, 2024

ANNEXURE – A TO THE INDEPENDENT AUDITOR'S REPORT

(Referred to in paragraph 2 (f) under 'Report on Other Legal and Regulatory Requirements' section of our report of even date)

We have audited the internal financial controls over financial reporting of **Investment & Precision Castings Limited** ("the Holding Company") and its wholly-owned subsidiary, I&PCL Vacuum Cast Limited (the Holding Company and its subsidiary together referred to as "the Group") which are companies incorporated in India as of 31st March, 2024 in conjunction with our audit of the consolidated financial statements of the Group for the year ended on that date.

Management's Responsibility for Internal Financial Controls

The respective Board of Directors of the Holding Company and its subsidiary which are companies incorporated in India, are responsible for establishing and maintaining internal financial controls based on the internal control over financial reporting criteria established by the Holding Company considering the essential components of internal control stated in the Guidance Note on Audit of Internal Financial Controls over Financial Reporting ("the Guidance Note") issued by the Institute of Chartered Accountants of India ("the ICAI"). These responsibilities include the design, implementation and maintenance of adequate internal financial controls that were operating effectively for ensuring the orderly and efficient conduct of its business, including adherence to company's policies, the safeguarding of its assets, the prevention and detection of frauds and errors, the accuracy and completeness of the accounting records, and the timely preparation of reliable financial information, as required under the Companies Act, 2013.

Auditor's Responsibility

Our responsibility is to express an opinion on the Group's internal financial controls over financial reporting based on our audit. We conducted our audit in accordance with the Guidance Note and the Standards on Auditing, issued by the ICAI and deemed to be prescribed under section 143(10) of the Companies Act, 2013, to the extent applicable to an audit of internal financial controls, both applicable to an audit of Internal Financial Controls and, both issued by the ICAI. Those Standards and the Guidance Note require that we comply with ethical requirements and plan and perform the audit to obtain reasonable assurance about whether adequate internal financial controls over financial reporting was established and maintained and if such controls operated effectively in all material respects.

Our audit involves performing procedures to obtain audit evidence about the adequacy of the internal financial controls system over financial reporting and their operating effectiveness. Our audit of internal financial controls over financial reporting included obtaining an understanding of internal financial controls over financial reporting, assessing the risk that a material weakness exists, and testing and evaluating the design and operating effectiveness of internal control based on the assessed risk. The procedures selected depend on the auditors' judgement, including the assessment of the risks of material misstatement of the financial statements, whether due to fraud or error.

We believe that the audit evidence we have obtained and the audit evidence obtained by the other auditors of the subsidiary company, which is company incorporated in India, in terms of their reports referred to in the Other Matters paragraph below, is sufficient and appropriate to provide a basis for our audit opinion on the internal financial controls system over financial reporting of the Holding Company and its subsidiary company, which is company incorporated in India.

Meaning of Internal Financial Controls Over Financial Reporting

A Company's internal financial control over financial reporting is a process designed to provide reasonable assurance regarding the reliability of financial reporting and the preparation of consolidated Ind AS financial statements for external purposes in accordance with generally accepted accounting principles. A Company's internal financial control over financial reporting includes those policies and procedures that –

(1) Pertain to the maintenance of records that, in reasonable detail, accurately and fairly reflect the transactions and dispositions of the assets of the company;

(2) Provide reasonable assurance that transactions are recorded as necessary to permit preparation of financial statements in accordance with generally accepted accounting principles, and that receipts and expenditures of the Company are being made only in

accordance with authorisations of management and directors of the company; and

(3) Provide reasonable assurance regarding prevention or timely detection of unauthorised acquisition, use, or disposition of the company's assets that could have a material effect on the financial statements.

Inherent Limitations of Internal Financial Controls Over Financial Reporting

Because of the inherent limitations of internal financial controls over financial reporting, including the possibility of collusion or improper management override of controls, material misstatements due to error or fraud may occur and not be detected. Also, projections of any evaluation of the internal financial controls over financial reporting to future periods are subject to the risk that the internal financial control over financial reporting may become inadequate because of changes in conditions, or that the degree of compliance with the policies or procedures may deteriorate.

Opinion

In our opinion, the Holding Company and its subsidiary company which is company incorporated in India, have, in all material respects, an adequate internal financial controls system over financial reporting and such internal financial controls over financial reporting were operating effectively as at 31st March, 2024, based on the internal control over financial reporting criteria established by the Group considering the essential components of internal control stated in the Guidance Note issued by the ICAI.

Other Matters

Our aforesaid report under section 143(3)(i) of the Act on the adequacy and operating effectiveness of the internal controls over financial reporting in so far as it relates to subsidiary incorporated in India, is based solely on the corresponding reports of the statutory auditors of such company. Our opinion is not modified in respect of this matter.

For, PARK&COMPANY

Chartered Accountants FRN : 116825W

ASHISH DAVE

Partner Membership No. : 170275 UDIN: 24170275BKGFFF5353

> Bhavnagar, 29th May, 2024

CONSOLIDATED BALANCE SHEET AS AT 31st MARCH, 2024

			(Rs. in Lacs)
PARTICULARS	NOTE NO.	As at 31st March 2024	As at 31st March 2023
ASSETS:			
NON-CURRENT ASSETS			
Property, plant and equipment	2	8,807.57	8,812.86
Capital work-in -progress	2	-	33.61
Investment properties	3	0.52	0.54
Intangible asset	4	48.40	42.73
Right of use assets	5	47.21	47.77
Financial assets			
Loans	6	37.28	48.56
Other financial assets	7	359.07	360.83
Other non-current assets	8	726.18	723.66
TOTAL NON-CURRENT ASSETS		10,026.23	10,070.56
CURRENT ASSETS	9	4,808.39	4,831.22
Financial assets		-,000.35	4,001.22
Investments			
Trade receivables	10	3,642.35	3,565.57
Cash and cash equivalents	10	143.76	54.38
Other bank balances	12	119.54	80.14
Loans	6	49.23	50.76
Other financial assets	7	39.63	36.19
Current tax assets (Net)	13	1,041.69	1,143.37
Other current assets	8	286.17	248.64
TOTAL CURRENT ASSETS		10,130.76	10,010.27
TOTAL ASSETS	<u> </u>	20,156.99	20,080.83

CONSOLIDATED BALANCE SHEET AS AT 31st MARCH, 2024 (Contd.)

			(Rs. in Lacs)
PARTICULARS	NOTE NO.	As at 31st March 2024	As at 31st March 2023
EQUITY AND LIABILITIES:			
Equity			
Equity share capital	14	500.00	500.00
Other equity	15	8,065.97	7,338.82
TOTAL EQUITY		8,565.97	7,838.82
LIABILITIES			
NON-CURRENT LIABILITIES			
Financial Liabilities			
Borrowings	16	1,227.99	1,689.07
Other financial liabilities	17	5.42	3.53
Provisions	18	72.37	54.70
Deferred tax liabilities (net)	19	593.08	453.48
Other non-current liabilities	20	-	-
TOTAL NON-CURRENT LIABILITIES		1,898.86	2,200.78
CURRENT LIABILITIES			
Financial Liabilities			
Borrowings	16	6,195.97	4,795.26
Trade payables	21		
Total outstanding dues of Micro, Small and Medium Enterprises		944.69	791.50
Total outstanding dues of creditors other than Micro, Small and Medium Enterprises		1,247.84	3,036.51
Other financial liabilities	17	114.49	113.04
Provisions	18	78.40	80.54
Other current liabilities	20	315.62	418.11
Current tax liabilities	13	795.15	806.27
TOTAL CURRENT LIABILITIES		9,692.16	10,041.23
TOTAL LIABILITIES		20,156.99	20,080.83

The accompanying notes are integral part of these financial statements.

As per our report of even date	For and on behalf of
For P A R K & COMPANY	
Chartered Accountants	HETAL KAPADIYA
ASHISH DAVE	Company Secretary
Partner	
Place : Bhavnagar	

For and on behalf of Board of Directors

PIYUSH TAMBOLI

Chairman & Managing Director DIN : 00146033

JAINAM TAMBOLI

Whole Time Director & Chief Financial Officer DIN : 07680976

Date : 29th May, 2024

CONSOLIDATED STATEMENT OF PROFIT AND LOSS FOR THE YEAR ENDED 31st MARCH, 2024

			(Rs. in Lacs)
PARTICULARS	NOTE NO.	2023-2024	2022-2023
REVENUE:			
Revenue from operations (net)	22	17,095.70	17,010.60
Other income	23	111.84	47.13
TOTAL INCOME		17,207.54	17,057.73
EXPENSES:			
Cost of materials consumed	24	4,834.53	5,133.22
Purchases of stock-in-trade		-	-
Changes in inventories	25	(8.59)	(501.87)
Employee benefits expenses	26	962.55	793.99
Finance costs	27	711.71	679.99
Depreciation and amortisation expenses	28	782.12	739.26
Other expenses	29	8,777.88	9,438.00
TOTAL EXPENSES		16,060.20	16,282.59
Profit before exceptional items and tax		1,147.34	775.14
Exceptional item		-	-
PROFIT BEFORE TAX		1,147.34	775.14
Tax expenses			
Current tax	13	200.00	129.00
Earlier years' tax		27.89	1.07
Deferred tax		140.38	89.40
PROFIT FOR THE YEAR		779.07	555.67
Other comprehensive income			
Items that will not be reclassified to profit or loss			
a. Remeasurements of defined benefit plans		(2.71)	3.25
b. Tax impacts on above		0.79	(0.90)
Items that may be reclassified to profit or loss		-	-
Other comprehensive income for the year		(1.92)	2.35
TOTAL COMPREHENSIVE INCOME FOR THE YEAR		777.15	558.02

CONSOLIDATED STATEMENT OF PROFIT AND LOSS FOR THE YEAR ENDED 31st MARCH, 2024 (Contd.)

Basic and diluted earnings per share	30	15.58	11.11
Face value per share		10.00	10.00

The accompanying notes are integral part of these financial statements.

As per our report of even date	For and on behalf of Board of Directors				
For P A R K & COMPANY					
Chartered Accountants	HETAL KAPADIYA	PIYUSH TAMBOLI	JAINAM TAMBOLI		
ASHISH DAVE	Company Secretary	Chairman &	Whole Time Director &		
Partner		Managing Director	Chief Financial Officer		
Place : Bhavnagar Date : 29 th May, 2024		DIN : 00146033	DIN : 07680976		

STATEMENT OF CHANGES IN EQUITY FOR THE YEAR ENDED 31st MARCH, 2024

A. SHARE CAPITAL

		(Rs. in Lacs)
PARTICULARS	31st March 2024	31st March 2023
At the beginning of the year	500.00	500.00
Changes in equity share capital during the year	-	-
At the end of the year	500.00	500.00

B. OTHER EQUITY

					(Rs. in Lacs)
Particulars	General reserve	Retained earnings	Securities Premium Account	Other Comprehensive Income	Total
			-	Remeasurements of net defined benefit plans	
As at 1st April, 2022	5,877.05	898.17	25.20	(7.12)	6,793.30
Profit for the year		555.67	-	-	555.67
Transfer during the year	122.95	(122.95)			
Other comprehensive income for the year (net of tax)	-	-	-	2.35	2.35
Final dividend , declared and paid during the year	-	(12.50)	-	-	(12.50)
As at 31st March, 2023	6,000.00	1,318.39	25.20	(4.77)	7,338.82
Profit for the year	-	779.07	-	-	779.07
Transfer during the year	-	-			-
Other comprehensive income for the year (net of tax)	-	-	-	(1.92)	(1.92)
Final dividend , declared and paid during the year	-	(50.00)	-	-	(50.00)
As at 31st March, 2024	6,000.00	2,047.46	25.20	(6.69)	8,065.97

The accompanying notes are integral part of these financial statements.

As per our report of even date

For and on behalf of Board of Directors

For P A R K & COMPANY

Chartered Accountants

ASHISH DAVE

Partner

Place : Bhavnagar Date : 29th May, 2024

HETAL KAPADIYA Company Secretary PIYUSH TAMBOLI Chairman &

Managing Director

DIN: 00146033

JAINAM TAMBOLI

Whole Time Director & Chief Financial Officer DIN : 07680976

CASH FLOW STATEMENT FOR THE YEAR ENDED 31ST MARCH, 2024

					(Rs. in Lac
	PARTICULARS	2023	3-24	202	2-23
Α	CASH FLOW FROM OPERATING ACTIVITIES:				
	Net profit for the year		779.07		555.67
	Adjustments for -				
	Depreciation	782.12		739.26	
	Income tax expenses	368.27		219.47	
	Loss/(gain) on disposal of property, plant & equipment	(0.61)		(10.57)	
	Interest income	(23.45)		(18.50)	
	Finance cost	657.67	1,784.00	621.59	1,551.25
	Operating Profit Before Working Capital Changes		2,563.07		2,106.92
	Movements in working capital:				
	Increase in trade and other receivables	(105.02)		(863.69)	
	(Increase)/decrease in other assets	(40.05)		61.61	
	(Increase)/decrease in inventories	22.83		(987.76)	
	Increase/(decrease) in provisions	12.82		12.58	
	Trade and other payables	(1,734.90)		1,085.42	
	Cash generated from operations		(1,844.32)		(691.85)
	Income tax paid	(137.33)	(137.33)	(238.98)	(238.98)
	Net cash generated by operating activities		581.42		1,176.09
В	CASH FLOW FROM INVESTING ACTIVITIES:				
	Payment for property, plant and equipment		(750.42)		(671.04)
	Sale of property, plant & equipment		2.71		13.36
	Sales Investments		-		0.60
	Interest received		23.45		18.50
	Net cash (used in)/generated from investing activities		(724.26)		(638.58)

C CASH FLOW FROM FINANCING ACTIVITIES:		
Proceeds from borrowings	1,400.71	711.01
Repayments of borrowings	(461.08)	(669.87)
Repayments of lease liabilities	-	(9.04)
Interest paid	(657.17)	(621.59)
Dividend paid	(50.24)	(12.69)
Net cash used in financing activities	232.22	(602.18)
Net increase in cash and cash equivalents	89.38	(64.67)
Cash and cash equivalents as at beginning of the year	54.38	119.05
Cash and cash equivalents as at end of the year	143.76	54.38

The accompanying notes are integral part of these financial statements.

For and on behalf of Board of Directors

For P A R K & COMPANY

As per our report of even date

Chartered Accountants

ASHISH DAVE

Partner

Place : Bhavnagar Date : 29th May, 2024 HETAL KAPADIYA Company Secretary PIYUSH TAMBOLI Chairman & Managing Director DIN : 00146033 JAINAM TAMBOLI

Whole Time Director & Chief Financial Officer DIN : 07680976

Notes forming part of the consolidated financial statements for the year ended 31st March 2024

COMPANY INFORMATION

Investment & Precision Castings Limited (the 'Company') is a public limited Company domiciled in India and incorporated on 3rd April 1975 under the provisions of the Companies Act applicable in India. The Holding Company together with its subsidiary (collectively referred as the "Group") is engaged in the production of investment castings. The registered office of the Company is located at Nari Road, Bhavnagar – 364 006. The equity shares of the Company are listed on Bombay Stock Exchange (BSE).

The consolidated financial statements ('the financial statements") were authorized for issue in accordance with the resolution of the Board of Directors of the Company on 29th May, 2024.

1 BASIS OF PREPARATION, MEASUREMENT AND SIGNIFICANT ACCOUNTING POLICIES

1.1 Basis of preparation and measurement:

These consolidated financial statements have been prepared in accordance with the Indian Accounting Standards (hereinafter referred to as the 'Ind AS') as notified by Ministry of Corporate Affairs pursuant to section 133 of the Companies Act, 2013 and the Companies (Indian Accounting Standards) Rules, 2015, as applicable.

The consolidated financial statements have been prepared on accrual and going concern basis. The accounting policies are applied consistently to all the periods presented in the financial statements. All assets and liabilities have been classified as current or non current as per the Group's normal operating cycle and other criteria as set out in the Division II of Schedule III to the Companies Act, 2013. The Group adopts operating cycle based on the project period and accordingly, all project related assets and liabilities are classified into current and non-current. The Group considers 12 months as normal operating cycle.

The Group's financial statements are reported in Indian Rupees, which is also the Group's functional currency, and all values are rounded to the nearest lacs except otherwise indicated

1.2 Basis for consolidation:

The financial statements are prepared using uniform accounting policies for like transactions and other events in similar circumstances. If a member of the group uses accounting policies other than those adopted in the consolidated financial statements, appropriate adjustments are made to that group member's financial statements in preparing the consolidated financial statements to ensure conformity with the group's accounting policies.

The financial statements of the subsidiary used for the purpose of consolidation are drawn up to same reporting date as that of the parent company.

These consolidated financial statements include results of a wholly-owned subsidiary company, I&PCL Vacuum Cast Limited consolidated in accordance with Ind AS 110 "Consolidated Financial Statements" and have been prepared in accordance with Indian Accounting Standards (Ind AS) notified under section 133 of the Act.

The consolidated financial statements have been prepared on the following basis:

Subsidiaries

- a) A subsidiary is an entity over which the Company has control. The Company controls an entity when the Company is exposed to, or has rights to, variable returns from its involvement with the entity and has the ability to affect those returns through its power to direct the relevant activities of the entity. Subsidiaries are fully consolidated from the date on which control is transferred to the Company.
- b) The Company combines the financial statements of the parent and its wholly-owned subsidiary company on a line by line basis, adding together like items of assets, liabilities, equity, income and expenses. Intercompany transactions, balances and unrealized gains on transactions among the Group are eliminated. Unrealized losses are also eliminated unless the transaction provides evidence of an impairment of the transferred asset. Accounting policies of subsidiaries are consistent with the policies adopted by the Company.
- c) A change in the ownership interest of a subsidiary, without loss of control, is accounted for as an equity transaction. If the Company loses control over a subsidiary, it derecognizes the assets, liabilities, carrying amount of any non-controlling interests and the cumulative translation differences recorded in equity.

1.3 Significant accounting policies:

a. System of accounting

The financial statements of the Group are prepared in accordance with Indian Accounting Standards (Ind AS), under the historical cost convention on the accrual basis as per the provisions of Companies Act, 2013 ("Act"), except in case of significant uncertainties.

b. Key accounting estimates

The preparation of the financial statements, in conformity with the recognition and measurement principles of Ind AS, requires the management to make estimates and assumptions in the application of accounting policies that affect the reported amounts of assets, liabilities, income, expenses and disclosure of contingent liabilities as at the date of financial statements and the results of operation during the reported period. Although these estimates are based upon management's best knowledge of current events and actions, actual results could differ from these estimates which are recognised in the period in which they are determined.

The Group based its assumptions and estimates on parameters available when the financial statements were prepared. Existing circumstances and assumptions about future developments, however, may change due to market changes or circumstances arising that are beyond the control of the Group. Such changes are reflected in the financial statements in the period in which changes are made and, if material, their effects are disclosed in the notes to the financial statements.

Estimates and judgements are regularly revisited. Estimates are based on historical experience and other factors, including futuristic reasonable information that may have a financial impact on the Group.

c. Property, plant and equipment

- (i) Property, plant and equipment are stated at historical cost of acquisition including attributable interest and finance costs, if any, till the date of acquisition/installation of the assets (except certain class of asset which are measured at fair value as on 1st April, 2016, the date of transition to Ind AS, as deemed cost) less accumulated depreciation and accumulated impairment losses, if any.
- (ii) Subsequent expenditure relating to property, plant and equipment is capitalised only when it is probable that future economic benefits associated with the item will flow to the Group and the cost of the item can be measured reliably. All other repairs and maintenance costs are charged to the statement of profit and loss as incurred.
- (iii) The cost and related accumulated depreciation are eliminated from the financial statements, either on disposal or when retired from active use and the resultant gain or loss are recognised in the statement of profit and loss.
- (iv) Capital work-in-progress representing expenditure incurred in respect of assets under development and

not ready for their intended use, are carried at cost. Cost includes related acquisition expenses, construction cost, related borrowing cost and other direct expenditure.

- (v) The Group depreciates property, plant and equipment on straight line value method over the estimated useful life prescribed in Schedule II of the Companies Act, 2013 from the date the assets are ready for intended use after considering the residual value.
- (vi) Intangible assets mainly represent implementation cost for software and other application software acquired/developed for in-house use and technical know-how of the Company. These assets are stated at cost. Cost includes related acquisition expenses, related borrowing costs, if any, and other direct expenditure. Intangible assets are amortized over a useful period of life of the respective assets.
- (vii) Items of stores and spares that meet the definition of property, plant and equipment are capitalized at cost and depreciated over their useful life. Otherwise, such items are classified as inventories.
- (viii) Losses arising from the retirement of and gains or losses arising from disposal of property, plant and equipment which are carried at cost are recognised in the Statement of Profit and Loss.
- (ix) Property, plant and equipment and intangible assets are tested for impairment whenever events or changes in circumstances indicate that the carrying amount may not be recoverable. An impairment loss is recognised for the amount by which the asset's carrying amount exceeds its recoverable amount. The recoverable amount is the higher of an asset's fair value less costs of disposal and value in use. For the purposes of assessing impairment, assets are grouped at the lowest levels for which there are separately identifiable cash inflows which are largely independent of the cash inflows from other assets or groups of assets (cash-generating units).

d. Investments properties

- a) Property which is held for long-term rental or for capital appreciation or both is classified as Investment Property. Investment properties are measured initially at cost, including transaction costs. Subsequent to initial recognition, investment properties are stated at cost less accumulated depreciation and accumulated impairment loss, if any.
- b) Investment properties currently comprise of building.

c) Investment properties are derecognised either when they have been disposed of or when they are permanently withdrawn from use and no future economic benefit is expected from their disposal. The difference between the net disposal proceeds and the carrying amount of the asset is recognised in Statement of Profit and Loss in the period in which the property is derecognised.

e. Investments and financial assets

Financial assets are recognised when the Company becomes a party to the contractual provisions of the instrument.

On initial recognition, a financial asset is recognised at fair value, in case of financial assets which are recognised at fair value through profit and loss (FVTPL), its transaction costs are recognised in the statement of profit or loss. In other cases, the transaction costs are attributed to the acquisition value of financial asset. However, trade receivables that do not contain a significant financing component are measured at transaction price.

Financial assets are subsequently classified measured at

- amortised cost
- fair value through profit and loss (FVTPL)
- fair value through other comprehensive income (FVOCI).

Financial assets are not reclassified subsequent to their recognition except if and in the period the Company changes its business model for managing financial assets.

Financial asset is derecognised only when the Company has transferred the rights to receive cash flows from the financial asset. Where the entity has transferred the asset, the Company evaluates whether it has transferred substantially all risks and rewards of ownership of the financial asset. In such cases, financial asset is derecognised.

In accordance with Ind AS 109, the Company applies the expected credit loss ("ECL") model for measurement and recognition of impairment loss on financial assets and credit risk exposures. The Company follows 'simplified approach' for recognition of impairment loss allowance on trade receivables. Simplified approach does not require the Company to track changes in credit risk. Rather, it recognises impairment loss allowance based on lifetime ECL at each reporting date, right from its initial recognition. For recognition of impairment loss on other financial assets and risk exposure, the Company determines that whether there has been a significant increase in the credit risk since initial recognition.

f. Inventories

- (i) Raw materials and stores and spares are valued at weighted average cost, including all charges in bringing the materials to the present location, or net realizable value, whichever is lower.
- (ii) Finished goods and work-in-progress are valued at material cost plus direct expenses and appropriate value of overheads or net realizable value, whichever is lower.
- (iii) Obsolete, slow moving and defective inventories are written off/valued at net realisable value during the year as per policy consistently followed by the Company.

g. Cash and cash equivalents

Cash and cash equivalents in the balance sheet comprises of balance with banks and cash on hand and short term deposits with an original maturity of three month or less, which are subject to insignificant risks of changes in value.

h. Trade receivables

A receivable is classified as a trade receivable if it is in respect of the amount due on account of goods sold or services rendered in the normal course of business. Trade receivables are recognised initially at their transaction price and subsequently measured net of any expected credit losses.

i. Financial liabilities

- (i) Financial liabilities are recognised when the Company becomes a party to the contractual provisions of the instrument. Financial liabilities are initially measured at the amortised cost unless at initial recognition, they are classified as fair value through profit and loss.
- (ii) Financial liabilities are subsequently measured at amortised cost using the Effective Interest Rate (EIR) method. Financial liabilities carried at fair value through profit and loss are measured at fair value with all changes in fair value recognised in the statement of profit and loss.
- (iii) Financial liabilities are derecognised when the obligation specified in the contract is discharged, cancelled or expired.

j. Trade payables

A payable is classified as a trade payable if it is in respect of the amount due on account of goods purchased or services received in the normal course of business. These amounts represent liabilities for goods and services provided to the Company prior to the end of the financial year which are unpaid. These amounts are unsecured and are usually settled as per the payment terms. Trade and other payables are presented as current liabilities unless payment is not due within 12 months after the reporting period.

k. Revenue Recognition

- (i) Revenue towards satisfaction of a performance obligation is measured at the amount of transaction price (net of variable consideration) allocated to that performance obligation. The transaction price of goods sold and services rendered is net of variable consideration on account of various discounts and schemes offered by the Company as part of contract.
- (ii) Revenue is measured based on transaction price, which is the fair value of the consideration received or receivable, stated net of discounts, return and goods & service tax. Transaction price is recognised based on the price specified in the contract, net of the estimated sales incentives/discounts.
- (iii) Domestic sales are accounted for on dispatch from point of sale corresponding to transfer of significant risks and rewards of ownership to the buyer. Export sales are recognised on the date of mate's receipt/shipped on board signifying transfer of risks and rewards of ownership to the buyer as per terms of sales and initially recorded at the relevant exchange rates prevailing on the date of transaction.
- (iv) Export incentives are accounted for on export of goods if the entitlements can be estimated with reasonable accuracy ad conditions precedent to claim are reasonably expected to be fulfilled.
- (v) Revenue in respect of other income is recognised on accrual basis. However, where the ultimate collection of the same lacks reasonable certainty, revenue recognition is postponed to the extent of uncertainty.

I. Foreign currency transactions

- (i) Items included in the financial statements are measured using the currency of primary economic environment in which the company operates ("the functional currency"). The financial statements are presented in Indian Rupee (INR), which is the company's functional and presentation currency.
- (ii) Foreign currency transactions are initially recorded in the reporting currency at foreign exchange rate on the date of the transaction.
- (iii) Monetary items of current assets and current liabilities denominated in foreign currencies are reported using the closing rate at the reporting date. Non-monetary items which are carried in terms of historical cost denominated in a foreign currency are

reported using the exchange rate at the date of the transaction.

(iv) The gain or loss on decrease/increase in reporting currency due to fluctuations in foreign exchange rates are recognised in the statement of profit or loss.

m. Employee benefit expenses

- (i) Contributions to defined contribution schemes such as provident fund, employees' state insurance, labour welfare fund etc. are charged as an expense based on the amount of contribution required to be made as and when services are rendered by the employees. These benefits are classified as defined contribution schemes as the Company has no further obligations beyond the monthly contributions.
- (ii) The Company provides for gratuity which is a defined benefit plan, the liabilities of which are determined based on valuations, as at the reporting date, made by an independent actuary using the projected unit credit method. Re-measurement comprising of actuarial gains and losses, in respect of gratuity are recognised in the other comprehensive income in the period in which they occur. The classification of the Company's obligation into current and noncurrent is as per the actuarial valuation report.
- (iii) The employees are entitled to accumulate leave subject to certain limits, for future encashment and availment, as per the policy of the Company. The liability towards such unutilised leave as at the end of each balance sheet date is determined based on independent actuarial valuation and recognised in the Statement of Profit and Loss.

n. Borrowing costs

Borrowing costs consist of interest and other costs that the Company incurs in connection with the borrowing of funds. Also, the effective interest rate amortisation is included in finance costs. Borrowing costs relating to acquisition, construction or production of a qualifying asset which takes substantial period of time to get ready for its intended use are added to the cost of such asset to the extent they relate to the period till such assets are ready to be put to use. All other borrowing costs are expensed in the statement of profit and loss in the period in which they occur.

o. Taxation

(i) Current income tax is recognised based on the estimated tax liability computed after taking credit for allowances and exemptions in accordance with the Income Tax Act, 1961. Current income tax assets and liabilities are measured at the amount expected to be recovered from or paid to the taxation authorities. The tax rates and tax laws used to compute the amount are those that are enacted or substantively enacted, at the reporting date.

(ii) Deferred tax is determined by applying the balance sheet approach. Deferred tax assets and liabilities are recognised for all deductible temporary differences between the financial statements' carrying amount of existing assets and liabilities and their respective tax base. Deferred tax assets and liabilities are measured using the enacted tax rates or tax rates that are substantively enacted at the reporting date. The effect on deferred tax assets and liabilities of a change in tax rates is recognised in the period that includes the enactment date. Deferred tax assets are only recognised to the extent that it is probable that future taxable profits will be available against which the temporary differences can be utilised. Such assets are reviewed at each reporting date to reassess realisation. Deferred tax assets and liabilities are offset when there is a legally enforceable right to offset current tax assets and liabilities.

p. Provisions and contingent liabilities

The Company creates a provision when there is present obligation (legal or constructive) as a result of past events that probably requires an outflow of resources and a reliable estimate can be made of the amount of obligation.

Contingent liabilities are disclosed in respect of possible obligations that arise from past events, whose existence would be confirmed by the occurrence or nonoccurrence of one or more uncertain future events. Contingent assets are neither recognised nor disclosed in the financial statements.

q. Impairment of non financial assets

As at each reporting date, the Company assesses whether there is an indication that a non-financial asset may be impaired and also whether there is an indication of reversal of impairment loss recognised in the previous periods. If any indication exists, or when annual impairment testing for an asset is required, the Company determines the recoverable amount and impairment loss is recognised when the carrying amount of an asset exceeds its recoverable amount. If the amount of impairment loss subsequently decreases and the decrease can be related objectively to an event occurring after the impairment was recognised, then the previously recognised impairment loss is reversed through the statement of profit and loss.

r. Leases

The Group, as a lessee, recognises a right-of-use asset for its leasing arrangements, if the contract conveys the right to control the use of an identified asset.

The contract conveys the right to control the use of an identified asset, if it involves the use of an identified asset and the Company has substantially all of the economic benefits from use of the asset and has right to direct the use of the identified asset. The cost of the right-of-use asset shall comprise of the amount of the initial measurement of the lease liability adjusted for any lease payments made at or before the commencement date plus any initial direct costs incurred. The right-of-use assets is subsequently measured at cost less any accumulated depreciation, accumulated impairment losses, if any and adjusted for any remeasurement of the lease liability. The right-of-use assets is depreciated using the straight-line method from the commencement date over the shorter of lease term or useful life of right-ofuse asset.

s. Earnings Per Share

- (i) Basic earnings per share is computed by dividing the net profit or loss for the period attributable to the equity shareholders of the Company by the weighted average number of equity shares outstanding during the period. The weighted average number of equity shares outstanding during the period and for all periods presented is adjusted for events, such as bonus shares, other than the conversion of potential equity shares that have changed the number of equity shares outstanding, without a corresponding change in resources.
- (ii) For the purpose of calculating diluted earning per share, the net profit or loss for the period attributable to the equity shareholders and the weighted average number of equity shares outstanding during the period is adjusted for the effects of all dilutive potential equity shares.

t. Segment reporting

Operating Segments are reported in manner which is consistent with the internal reporting system of the Company. The Chief Operating Decision Maker (CODM) is responsible for allocating the resources and reviews performance.

NOTE 2: PROPERTY, PLANT AND EQUIPMENT

							(Rs. In Lacs)
Particulars	Land	Buildings	Plant &	Dies	Office	Furniture &	Vehicles	Total
			Equipment	&Tools	Equipment	Fixtures		
GROSS CARRYING VALU	JE							
As at 1st April, 2022	519.87	4,351.05	11,000.93	-	266.26	181.37	187.35	16,506.83
Additions	-	77.99	467.38	83.77	10.73	-	3.07	642.94
Disposals	-	(1.82)	(55.84)	-	-	-	-	(57.66)
As at 31st March, 2023	519.87	4,427.22	11,412.47	83.77	276.99	181.37	190.42	17,092.11
Additions	-	46.50	448.56	86.41	21.11	0.56	160.29	763.43
Disposals/ Transfer	-		(41.97)	-	-	-	-	(41.97)
As at 31st March, 2024	519.87	4,473.72	11,819.06	170.18	298.10	181.93	350.71	17,813.57
ACCUMALATED DEPRE	CIATION							-
As on 1st April, 2022	-	1,125.57	6,023.16	-	219.96	121.05	125.79	7,615.53
Depreciation charged	-	125.55	550.78	2.79	8.70	14.15	16.08	718.05
Disposals	-	(1.28)	(53.05)	-	-	-	-	(54.33)
As at 31st March, 2023	-	1,249.84	6,520.89	2.79	228.66	135.20	141.87	8,279.25
Depreciation charged	-	127.60	589.82	11.85	11.47	7.77	18.11	766.61
Disposals/ Transfer	-	-	(39.87)	-	-	-	-	(39.87)
Transfer	-							-
As at 31st March, 2024	-	1,377.44	7,070.84	14.64	240.13	142.97	159.98	9,005.99
NET CARRYING VALUE								
As at 31st March, 2023	519.87	3,177.38	4,891.58	80.98	48.33	46.17	48.55	8,812.86
As at 31st March, 2024	519.87	3,096.27	4,748.22	155.55	57.97	38.96	190.73	8,807.57

Capital work in progress ageing schedule:

					(Rs. In Lacs)
	Сар	ital work in pro	gress for a perio	od of	
Particulars	Less than 1	1-2	2-3	More than 3	Total
	year	years	years	years	
31st March, 2024					
Projects in progress	-	-	-	-	-
Total	-	-		-	-
31st March, 2023					
Projects in progress	22.60	11.01	-	-	33.61
Total	22.60	11. 1		-	33.61

There are no projects which are overdue for completion or has exceeded its cost as compared to the original plan.

NOTE 3 : INVESTMENT PROPERTIES

		(Rs. in Lacs)
PARTICULARS	BUILDING	TOTAL
GROSS CARRYING VALUE		
As at 31st March, 2022	-	-
Additions /transfer	1.82	1.82
Disposals		
As at 31st March, 2023	1.82	1.82
Additions /transfer	-	-
Disposals	-	-
As at 31st March, 2024	1.82	1.82
ACCUMULATED DEPRECIATION		
As at 31st March, 2022	-	-
Depreciation charged/transfer	1.28	1.28
Disposals	-	-
As at 31st March, 2023	1.28	1.28
Depreciation charged/transfer	0.02	0.02
Disposals	-	-
As at 31st March, 2024	1.30	1.30
Net Carrying Amount		
As at 31st March, 2023	0.54	0.54

I. Amount recognised in profit or loss for investment properties

		(Rs. in Lacs)
PARTICULARS	31st March 2024	31st March 2023
Rental income		
Direct operating expenses from property that generated rental income	0.84	0.84
Direct operating expenses from property that did not generate rental income	-	-
Profit from investment properties before depreciation	0.84	0.84
Depreciation	0.02	1.28
Profit from investment properties	0.82	(0.44)

0.52

II. Contractual Obligations :

As at 31st March, 2024

There are no contractual obligations to purchase, construct or develop investment property.

III. Fair Value :

The carrying value of the investment properties at the end of the year have been deemed to be the fair value determined on the basis of the judgment of the management.

/- . .

0.52

IV. Operating Lease :

		(Rs. In Lacs)
PARTICULARS	31st March 2024	31st March 2023
Within one year	0.84	0.84
After one year but not more than five years	4.20	4.20
More than five years	-	-
Total	5.04	5.04

NOTE 4 : INTANGIBLE ASSETS

NOTE 4 : INTANGIBLE ASSETS			(Rs. In Lacs
PARTICULARS	COMPUTER SOFTWARE	TECHNICAL KNOW-HOW	TOTAL
GROSS CARRYING VALUE			
As at 31st March, 2022	64.60	15.25	79.85
Additions	5.50	-	5.50
As at 31st March, 2023	70.10	15.25	85.35
Additions	20.60	-	20.60
As at 31st March, 2024	90.70	15.25	105.95
ACCUMULATED DEPRECIATION			
As at 31st March, 2022	28.39	1.75	30.14
Depreciation charged	11.15	1.33	12.48
As at 31st March, 2023	39.54	3.08	42.62
Depreciation charged	13.60	1.33	14.93
As at 31st March, 2024	53.14	4.41	57.55
NET CARRYING VALUE			
As at 31st March, 2023	30.56	12.17	42.73
As at 31st March, 2024	37.56	10.84	48.40

NOTE 5 : RIGHT TO USE ASSETS

			(Rs. In Lacs)
PARTICULARS	LAND	PLANT & MACHINERY	TOTAL
GROSS CARRYING VALUE			
As at 31st March, 2022	55.63	72.42	128.05
Additions	-		
Disposal		(72.42)	(72.42)
As at 31st March, 2023	55.63	-	55.63
Additions	-	-	-
Disposals	-	-	-
As at 31st March, 2024	55.63	-	55.63
ACCUMULATED DEPRECIATION			
As at 31st March, 2022	7.30	64.26	71.56
Depreciation charged	0.56	8.16	8.72
Disposals		(72.42)	(72.42)
As at 31st March, 2023	7.86	-	7.86
Depreciation charged	0.56	-	0.56
Disposals	-	-	-
As at 31st March, 2024	8.42	-	8.42
NET CARRYING VALUE			
As at 31st March, 2023	47.77	-	47.77
As at 31st March, 2024	47.21	-	47.21

Leases - Company as a lessee

(a) Set out below, are the carrying amount of the company's right-of-use assets and lease liabilities and the movements during the period:

	(Rs. in Lacs)
PARTICULARS	RIGHT TO USE OF ASSETS
As at April 01, 2023	47.77
Amortisation for the year	0.56
Interest expense	-
Disposal	-
Payments	-
As at March 31, 2024	47.21

(b) Set out below, are the amounts recognized in profit and loss:

		(Rs. in Lacs)
PARTICULARS	March 31, 2024	March 31, 2023
Amortisation expense of right-of-use assets	0.56	8.72
Interest expense on lease liabilities	-	0.17
Lease expense- Short term and lease of low value assets	8.53	8.43
Total	9.09	17.32

NOTE 6 : LOANS (UNSECURED)

(Rs. in Lacs)

PARTICULARS	Non-current		Current		
	31st March 2024	31st March 2023	31st March 2024	31st March 2023	
Loans :					
Unsecured, considered good					
to employees	2.66	3.23	26.75	21.56	
to others	34.62	45.33	22.48	29.20	
TOTAL LOAN	37.28	48.56	49.23	50.76	

NOTE 7 : OTHER FINANCIAL ASSETS

				(Rs. in Lacs)
PARTICULARS	Non-current		Current	
—	31st March 2024	31st March 2023	31st March 2024	31st March 2023
Term deposits with maturity of more	0.87	2.63	-	-
than 12 months*				
Claims receivables	-	-	33.14	30.59
Security deposits	358.20	358.20	-	-
Interest receivables	-	-	6.49	5.52
Others	-	-	-	0.08
TOTAL OTHER FINANCIAL ASSETS	359.07	360.83	39.63	36.19
* under lien for guarantee and towards margin money				
Security deposits includes deposits towards				
factory shed to a company in which	200.00	200.00	-	-
some of the directors are interested				

NOTE 8 : OTHER ASSETS

NOTE 8. OTHER ASSETS				(Rs. In Lacs)
PARTICULARS	RTICULARS Non-current		Current	
	31st March 2024	31st March 2023	31st March 2024	31st March 2023
Capital advances	726.18	723.66	-	-
Prepaid expenses	-	-	62.84	57.59
Trade advances to suppliers	-	-	155.24	133.74
Input credit receivables	-	-	50.44	38.77
Other advances	-	-	17.65	18.54
TOTAL OTHER ASSET	726.18	723.66	286.17	248.64
Capital advance includes advances towards purchase of property from	306.00	306.00	-	-
a company in which some of the directors are interested				
Trade advances			-	2.05

NOTE 9 : INVENTORIES

		(Rs. in Lacs)
PARTICULARS	31st March 2024	31st March 2023
Stores & spares	993.59	887.17
Raw materials	859.93	997.77
Finished goods	803.56	475.42
Work-in-progress	2,151.31	2,470.86
TOTAL INVENTORIES	4,808.39	4,831.22

NOTE 10 : TRADE RECEIVABLES

(Unsecured, considered good unless otherwise stated)

		(Rs. In Lacs)
PARTICULARS	31st March 2024	31st March 2023
Unsecured, considered good	3,642.35	3,565.57
Unsecured, significant increase in credit risk	-	-
Unsecured, considered doubtful	-	-
Less: Loss allowance for doubtful debts	-	-
TOTAL TRADE RECEIVABLES	3,642.35	3,565.57

Note 10.1 : TRADE RECEIVABLES AGEING SCHEDULE

(Rs. in Lacs) Particular Outstanding for the following period from due date Total Not Due of payments < 6 6 months-1 - 2 2 - 3 > 3 Months 1 year years years years 31st March, 2024 Undisputed trade receivables-67.17 3,642.35 3,203.06 338.22 33.89 -considered good Undisputed trade receivables-_ _ which have significant increase in credit risk Total 3,203.06 338.22 67.17 3,642.35 33.89 -31st March, 2023 3,565.57 Undisputed trade receivables-2,799.83 676.92 53.47 35.35 _ _ considered good Undisputed trade receivables--_ _ _ which have significant increase in credit risk Total 2,799.83 3,565.57 676.92 53.47 35.35 -

NOTE 11 : CASH & CASH EQUIVALENTS

NOTE II : CASH & CASH EQUIVALENTS		(Rs. in Lacs)	
PARTICULARS	31st March 2024	31st March 2023	
Balances with banks	36.12	52.91	
Cash on Hand	2.59	1.47	
Short term deposits	105.05	-	
TOTAL CASH & CASH EQUIVALENTS	143.76	54.38	

NOTE 12 : OTHER BANK BALANCES

		(Rs. in Lacs)
	Curr	rent
PARTICULARS	31st March 2024	31st March 2023
Deposits with maturity more than 3 months*	115.04	75.40
Unclaimed dividend accounts **	4.50	4.74
TOTAL OTHER BANK BALANCES	119.54	80.14

* under lien against guarantees and bank facilities

** There are no amounts due and outstanding to be credited to the Investor Education and Protection Fund as at the balance sheet date.

NOTE 13 : INCOME TAXES

		(Rs. in Lacs)
PARTICULARS	31st March 2024	31st March 2023
The following table provides the details of income tax assets and	liabilities:	
Income tax assets	1,041.69	1,143.37
Current income tax liabilities	(795.15)	(806.27)
Net Balances	246.54	337.10
The gross movement in the current tax asset / (liability)		
Net current income tax asset at the beginning	337.10	228.19
Income tax paid (net of refunds)	137.33	238.98
Current income tax expense	(227.89)	(130.07)
Net current income tax asset at the end	246.54	337.10

NOTE 14 : EQUITY SHARE CAPITAL

NOTE 14 : EQUITY SHARE CAPITAL		(Rs. in Lacs)
PARTICULARS	31st March 2024	31st March 2023
AUTHORIZED		
10,400,000 equity shares of ₹ 10 each	1,040.00	1,040.00
10,000 preference shares of ₹ 100 each	10.00	10.00
	1,050.00	1,050.00
ISSUED, SUBSCRIBED AND PAID UP		
5,000,000 equity shares of Rs. 10 each	500.00	500.00
TOTAL EQUITY SHARE CAPITAL	500.00	500.00

a. Equity shares issued as fully paid-up bonus shares or otherwise than by cash during the preceding five years: Nil

b. Reconciliation of equity shares outstanding at the beginning and at the end of the year :

(Rs. in Lacs)

			(113: 11 2003)	
As on 31st Ma	As on 31st March 2024		As on 31st March 2023	
No of Share Rs		No of Share	Rs	
5,000,000	500.00	5,000,000	500.00	
-	-	-	-	
5,000,000	500.00	5,000,000	500.00	
	No of Share 5,000,000 -	No of Share Rs 5,000,000 500.00	No of Share Rs No of Share 5,000,000 500.00 5,000,000 - - -	

c. Shares held by promoters and promoters group:

NAME OF SHAREHOLDERS	As at 31st March 2024		As at 31	Change (%)	
	Nos.	% of holding	Nos.	% of holding	
Meche Private Limited	809,728	16.19	809,728	16.19	-
Piyush I Tamboli	652,934	13.06	652,934	13.06	-
Piyush I Tamboli HUF	482,908	9.66	482,908	9.66	-
Vishakha P Tamboli	333,206	6.66	333,206	6.66	-
Jainam P Tamboli	296,000	5.92	296,000	5.92	-
Kavya P Tamboli	13,050	0.26	13,050	0.26	-
Kasturi H Kamdar	6,200	0.12	6,200	0.12	-
Late Shri R K Menon	1,600	0.03	1,600	0.03	-

NAME OF SHAREHOLDERS	As at 31st March 2023		As at 31st March 2022		Change (%)
	Nos.	% of holding	Nos.	% of holding	
Meche Private Limited	809,728	16.19	809,728	16.19	-
Piyush I Tamboli	652,934	13.06	632,402	12.65	0.41
Piyush I Tamboli HUF	482,908	9.66	482,908	9.66	-
Vishakha P Tamboli	333,206	6.66	333,206	6.66	-
Jainam P Tamboli	296,000	5.92	296,000	5.92	-
Kavya P Tamboli	13,050	0.26	13,050	0.26	-
Kasturi H Kamdar	6,200	0.12	6,200	0.12	-
Late Shri R K Menon	1,600	0.03	1,600	0.03	-

d. Shares held by each shareholder holding more than five percent shares :

NAME OF SHAREHOLDERS	As at 31	Lst March 2024	As at 31st March 2023		
	Nos.	% of holding	Nos.	% of holding	
Meche Private Limited	809,728	16.19	809,728	16.19	
Piyush I Tamboli	652,934	13.06	652,934	13.06	
Piyush I Tamboli HUF	482,908	9.66	482,908	9.66	
Rekha N Shah	500,000	10.00	500,000	10.00	
Vishakha P Tamboli	333,206	6.66	333,206	6.66	
Jainam P Tamboli	296,000	5.92	296,000	5.92	

e. Rights, preferences and restrictions attached to shares :

The company has one class of equity shares having a face value of ₹ 10 each ranking pari pasu in all respect including voting rights and entitlement to dividend. Each holder of equity shares is entitled to one vote per share. Dividend proposed by the board of directors and approved by the shareholders in the annual general meeting is paid to the shareholders.

NOTE 15 : OTHER EQUITY

		(Rs. In Lacs)
PARTICULARS	31st March 2024	31st March 2023
GENERAL RESERVE		
Balance at the beginning of the year	6,000.00	5,877.05
Add: transferred from retained earnings	-	122.95
Balance at the end of the year	6,000.00	6,000.00
RETAINED EARNINGS		
Balance at the beginning of the year	1318.39	898.17
Profit for the year	779.07	555.67
Appropriations		
Transfer to general reserve	-	(122.95)
Final dividend, declared and paid during the year	(50.00)	(12.50)
Balance at the end of the year	2,047.46	1318.39
Securities Premium Account	25.20	25.20
OTHER COMPONENTS OF EQUITY		
Remeasurement of defined benefit plans (net of tax)	(6.69)	(4.77)
	(6.69)	(4.77)
TOTAL OTHER EQUITY	8,065.97	7,338.82

General reserve: The Company has transferred a portion of the net profit of the Company before declaring dividend to general reserve pursuant to the earlier provisions of Companies Act, 1956. Mandatory transfer to general reserve is not required under Companies Act, 2013 and the Company can optionally transfer any amount from the surplus of profit or loss to the General Reserve.

Retained earnings: Retained earnings are the profits that the Company has earned till date, less transfer to general reserve, dividends or other distributions paid to shareholders.

Securities Premium Account: The amount received in excess of face value of the equity shares is recognised in Securities Premium Reserve.

Remeasurement of defined benefit plans: The Company has recognized remeasurement gains/(loss) on defined benefit plans in OCI. These changes are accumulated within the OCI reserve within other equity. The Company transfers amount from this reserve to retained earning when the relevant obligations are derecognized

NOTE 16 : BORROWINGS

(Rs. In Lacs)

	Non-ci	urrent	Current	
PARTICULARS	31st March 2024	31st March 2023	31st March 2024	31st March 2023
SECURED				
Term loans from banks	1,227.99	1,689.07	-	-
Working capital finance from banks	-	-	5,303.22	3,953.50
Current maturities of long term debts from banks	-	-	892.75	841.76
	1,227.99	1,689.07	6,195.97	4,795.26
UNSECURED	-	-	-	-
TOTAL BORROWINGS	1,227.99	1,689.07	6,195.97	4,795.26

Note: Term loan and working capital finance from Bank are secured by equitable mortgage of land & building and hypothecation of plant & equipment, inventories, book debts, fixed deposits and further secured by personal guarantee of one of the directors. Hire purchase finance is hypothicated against the vehicles.

NOTE 17 : OTHER FINANCIAL LIABILITY

				(Rs. in Lacs)
	No	n-current	(Current
PARTICULARS	31st March 2024	31st March 2023	31st March 2024	31st March 2023
Payable towards services received	5.42	3.53	109.49	108.30
Unclaimed dividend	-	-	4.50	4.74
Interest accrued and due on borrowings	-	-	0.50	-
TOTAL OTHER FINANCIAL LIABILITY	5.42	3.53	114.49	113.04

NOTE 18 : PROVISIONS

				(Rs. in Lacs)
PARTICULARS	Non-c	current	Cur	rent
PARTICULARS	31st March 2024	31st March 2023	31st March 2024	31st March 2023
Provision for leave encashment	28.97	25.81	5.23	8.58
Gratuity fund obligations (net)	43.40	28.89	29.55	28.35
Provision for bonus		-	- 43.62	43.61
TOTAL PROVISIONS	72.37	54.70	78.40	80.54

NOTE 19 : DEFFERED TAX LIABILITY

		(Rs. in Lacs)
PARTICULARS	31st March 2024	31st March 2023
On account of timing differences in		
Depreciation on property, plant & equipment	930.49	848.91
Carry forward of business loss	-	(55.39)
Disallowances u/s 40(a) and 43B of the Income Tax Act	(337.41)	(340.05)
TOTAL DEFFERED TAX LIABILITY	593.08	453.48

NOTE 20 : OTHER LIABILITIES

			(Rs. in Lacs)
Non-c	urrent	Cur	rent
31st March 2024	31st March 2023	31st March 2024	31st March 2023
-	-	77.93	104.94
-	-	235.86	312.60
-	-	1.83	0.57
-	-	315.62	418.11
	31st March 2024 - - -	 	31st March 2024 31st March 2023 31st March 2024 - - 77.93 - - 235.86 - - 1.83

NOTE 21 : TRADE PAYABLE

		(101111 2003)
		Current
PARTICULARS	31st March 2024	31st March 2023
TRADE PAYABLE		
Total outstanding dues of Micro, Small & Medium Enterprise (refer note no. 36)	s 944.69	791.50
Total outstanding dues of creditors other than Micro, Small & Medium Enterprises	1,247.84	3,036.51
TOTAL TRADE PAYABLE	2,192.53	3,828.01

NOTE 21.1 : Trade Payable ageing schedule as follows;

(Rs. In Lacs)

(Rs. in Lacs)

Not	Less then 1				
Due	Less than 1 year	1 - 2 years	2 - 3 years	> 3 years	Total
.14	337.09	-	0.46	-	944.69
.85	1,190.38	18.80	4.19	3.61	1,247.84
.99	1,527.47	18.80	4.65	3.61	2,192.53
)	.14 .85	.14 337.09 9.85 1,190.38	.14 337.09 - .85 1,190.38 18.80	.14 337.09 - 0.46 .85 1,190.38 18.80 4.19	.14 337.09 - 0.46 - .85 1,190.38 18.80 4.19 3.61

31st March, 2023						
Outstanding dues to MSME	-	791.50	-	-	-	791.50
Others	31.15	2,986.47	17.30	0.21	1.38	3,036.51
TOTAL	31.15	3,777.97	17.30	0.21	1.38	3,828.01

NOTE 22 : REVENUE FROM OPERATIONS

NOTE 22 : REVENUE FROM OPERATIONS		(Rs. in Lacs)
PARTICULARS	2023-24	2022-23
Revenue from sale of products:		
Export sales	2,239.26	1,620.44
Domestic sales	14,523.76	15,125.51
	16,763.02	16,745.95
Other operating revenue:		
Energy credits from wind mills operations	284.90	208.11
Export incentives and credits	47.78	56.54
TOTAL REVENUE FROM OPERATIONS	17,095.70	17,010.60

NOTE 23 : OTHER INCOME

	(Rs. in Lacs)
2023-24	2022-23
23.45	18.50
31.72	16.90
0.84	0.84
0.61	10.57
49.30	-
4.54	0.32
1.38	-
111.84	47.13
	23.45 31.72 0.84 0.61 49.30 4.54 1.38

NOTE 24 : COST OF MATERIAL CONSUMED

		(Rs. in Lacs)
PARTICULARS	2023-24	2022-23
Raw Materials Consumed		
Opening stock	997.77	685.81
Add: Purchases	4,696.69	5,445.18
	5,694.46	6,130.99
Less: Closing stock	(859.93)	(997.77)
TOTAL COST OF MATERIAL CONSUMED	4,834.53	5,133.22

NOTE 25 : CHANGES IN INVENTORIES

		(Rs. in Lacs)
PARTICULARS	2023-24	2022-23
Closing Stock:		
Work in progress	2,151.31	2,470.86
Finished goods	803.56	475.42
	2,954.87	2,946.28
Opening Stock:		
Work in progress	2,470.86	1,767.18
Finished goods	475.42	677.23
	2,946.28	2,444.41
TOTAL CHANGES IN INVENTORIES	(8.59)	(501.87)

NOTE 26 : EMPLOYEE BENEFIT EXPENSES

		(Rs. in Lacs)
PARTICULARS	2023-24	2022-23
Salaries, wages and bonus	559.26	572.04
Directors' remuneration	286.23	132.01
Contribution to provident fund and other funds	93.90	79.14
Staff welfare expenses	23.16	10.80
TOTAL EMPLOYEE BENEFIT EXPENSES	962.55	793.99

NOTE 27 : FINANCE COSTS

NOTE 27 : FINANCE COSTS		(Rs. in Lacs)
PARTICULARS	2023-24	2022-23
Interest and finance charge on financial liabilities carried at amortised cost:		
Bank	641.37	554.57
Income Tax	0.12	0.15
Other	16.18	66.87
	657.67	621.59
Other borrowing cost	54.04	58.40
TOTAL FINANCE COSTS	711.71	679.99

NOTE 28 : DEPRECIATION & AMORTISATION EXPENSES

NOTE 28 : DEPRECIATION & AMORTISATION EXPENSES		(Rs. in Lacs)
PARTICULARS	2023-24	2022-23
Property, plant & equipment	766.61	718.05
Investment properties	0.02	0.01
Intangible assets	14.93	12.48
Right of use assets	0.56	8.72
TOTAL DEPRECIATION & AMORTISATION EXPENSES	782.12	739.26

NOTE 29 : OTHER EXPENSES

NOTE 29 : OTHER EXPENSES		(Rs. in Lacs)
PARTICULARS	2023-24	2022-23
Manufacturing Expenses:		
Power and fuel	2,152.23	2,374.50
Machinery repairs and maintenance	111.49	102.36
Stores and spares	787.79	1,264.64
Fettling and other external processing charges	4,511.47	4,357.60
Other expenses	318.49	288.18
	7,881.47	8,387.28
Selling and Distribution Expenses:		
Sales commission	13.95	17.79
Export freight and insurance	2.30	3.59
Other selling expenses	377.40	506.73
	393.65	528.11
Administrative & Other Expenses:		
Rent	8.53	8.43
Travelling and conveyance expenses	113.60	114.79
Insurance premiums	21.24	20.49
Advertisement expenses	5.33	5.70
Repairs to buildings and others	21.41	29.79
Legal and professional fees	40.84	59.46
Corporate social responsibility expenses	6.55	-
Donations	4.10	4.18
Payment to auditors	7.57	6.47
Directors sitting fees	6.80	4.56
Bank discount, commission and other charges	17.61	17.73
Rates and taxes	6.02	6.28
Sundry balances written off	-	13.99
Miscellaneous expenses	243.16	230.74
	502.76	522.61
TOTAL OTHER EXPENSES	8,777.88	9438.00
	·	
Expenditure towards Corporate Social Responsibility (CSR) activ	vities	(Rs. in Lacs)
1. Amount required to be spent u/s 135(5) of the Companies Act 201	3 5.36	-
2. Amount spent in cash during the year		
i) Construction/acquisition of any asset		
ii) On purposes other than (i) above	6.55	
3. Shortfall at the end of the year	(1.19)	N.A.
4. Reason for shortfall	(1.1.5)	
	Education, health, well	ness environmental
	sustaina	
6. Details of related party transactions in relation to CSR	6.55	
expenditure to Tamboli Foundation Trust		

Payment to Auditors

Audit fees (including quarterly limited review)	6.75	5.65
Taxation matters	0.12	0.18
Other services	0.70	0.64
	7.57	6.47

NOTE 30 : EARNING PER SHARE

		(Rs. in Lacs)
PARTICULARS	2023-24	2022-23
Profit for the year (Rs. in lacs)	779.07	555.67
Weighted average number of shares (Nos)	5,000,000	5,000,000
Earnings per share (Basic and Diluted) Rs.	15.58	11.11
Face value per share Rs.	10	10

NOTE 31 : FAIR VALUE MEASUREMENT

Financial instruments by category

								Rs. in Lacs)
		31st	March 2024		31st March 2023			
Particulars	FVPL	FVOCI	Amortised	Fair Value	FVPL	FVOCI	Amortised	Fair
			cost				cost	Value
Financial assets								
Investments	-	-	-	-	-	-	-	-
Trade receiva bles	-	-	3,642.35	3,642.35	-	-	3,565.57	3,565.57
Loans - non- current	-	-	37.28	37.28	-	-	48.56	48.56
Loans- current	-	-	49.23	49.23	-	-	50.76	50.76
Other financial assets - non-current	: -	-	359.07	359.07	-	-	360.83	360.83
Other financial assets - current	-	-	39.63	39.63	-	-	36.19	36.19
Cash and cash equivalents	-	-	143.76	143.76	-	-	54.38	54.38
Other bank balances	-	-	119.54	119.54	-	-	80.14	80.14
Total financial assets	-	-	4,390.86	4,390.86	-	-	4,196.43	4,196.43
Financial liabilities								
Borrowings								
Long term borrowings	-	-	1,227.99	1,227.99	-	-	1,689.07	1,689.07
Short term borrowings	-	-	6,195.97	6,195.97	-	-	4,795.26	4,795.26
Trade payables	-	-	2,192.53	2,192.53	-	-	3,828.01	3828.01
Lease liabilities - non-current	-	-	-	-	-	-	-	-
Lease liabilities - current	-	-	-	-	-	-	-	-
Other financial liabilities - non-	-	-	5.42	5.42	-	-	3.53	3.53
current								
Other financial liabilities -current	-	-	114.49	114.49	-	-	113.04	113.04
Total financial liabilities	-	_	9,736.40	9,736.40	-	-	10.428.91	10,428.91

NOTE 32 : FINANCIAL RISK MANAGEMENT

Risk	Exposure arising from	Measurement	Management
Credit Risk	Cash and cash equivalents, financial assets and trade receivables	Credit ratings/ Aging analysis, credit evaluation	Diversification of counter parties, investment limits, check on counter parties basis credit rating and number of overdue days
Liquidity Risk	Other liabilities	Maturity analysis	Maintaining sufficient cash/cash equivalents and marketable securities
Market Risk	Financial assets and liabilities not denominated in INR	Sensitivity analysis	Constant evaluation and proper risk management policies

The Group's activities expose it to credit risk, liquidity risk and market risk.

The Board provides guiding principles for overall risk management as well as policies covering specific areas such as foreign exchange risk, credit risk and investment of surplus liquidity.

A.CREDIT RISK :

Credit risk referes to the risk of a counter party default on its contractual obligation resulting into a financial loss to the Company. The maximum exposure of the financial assets represents trade receivables, work in progress and other receivables.

In respect of trade receivables, the Company uses a provision matrix to compute the expected credit loss allowances for trade receivables in accordance with the expected credit loss (ECL) policy of the Group. The Group regularly reviews trade receivables and necessary provisions, wherever required, are made in the financial statements.

B. LIQUIDITY RISK :

Liquidity risk is the risk that the Group will encounter difficulty in raising funds to meet its commitments associated with financial instruments. Liquidity risk may result from an inability to sell financial assets quickly at close to its fair value.

The Group manages liquidity risk by maintaining adequate reserves and banking facilities by continuously monitoring forecast and actual cash flows and by matching the maturity profiles of financial assets and liabilities.

Contractual maturities of significant financial liabilities are as follows:

				(Rs.in Lacs)
Particulars	Less thar	or equal to one year	more than one year	Total
As on 31st March 2024				
Financial liabilities				
Long term borrowings		-	1,227.99	1,227.99
Short term borrowings		6,195.97	-	6,195.97
Trade payables		2,192.53	-	2,192.53
Other financial liabilities		114.49	5.42	119.91
	Total financial liabilitie	es 8,502.99	1,233.41	9,736.40

As on 31st March 2023

Financial Liabilities			
Long term borrowings	-	1689.07	1,689.07
Short term borrowings	4,795.26	-	4,795.26
Trade payables	3,828.01	-	3828.01
Other financial liabilities	113.04	3.53	116.57
Total financial liabilities	8,736.31	1,692.60	10,428.91

C. Market Risk :

Market risk is the risk that the fair value or future cash flows of a financial instrument will fluctuate because of changes in market prices. Such changes in the values of financial instruments may result from changes in foreign currency exchange rates, interest rates, credit, liquidity and other market changes.

The Group has several balances in foreign currency and consequently, the group is exposed to foreign exchange risk. The Group evaluates exchange rate exposure arising from foreign currency transactions and follows established risk management policies.

(a) Interest Rate Risk :

Interest rate risk is the risk that the fair value or future cash flows of a financial instrument will fluctuate because of changes in market interest rates. The Group's exposure to the risk of changes in market interest rates relates primarily to the Group's long-term debt obligations with floating interest rates. The Group manages its interest rate risk by having a balanced portfolio of fixed and variable rate loans and borrowings.

(b) Interest Rate Sensitivity :

The following table demonstrates the sensitivity to a reasonably possible change in interest rates on that portion of loans and borrowings affected. With all other variables held constant, the Group's profit before tax is affected through the impact on floating rate borrowings, as follows:

	(Rs. in Lacs)
Increase/decrease in basis points	Effect of profit before tax
+100	74.24
-100	(74.24)
+100	64.84
-100	(64.84)
	+100 -100 +100

Group's exposure to foreign currency risk at the end of each reporting period is as under:

(d) Exposure in foreign currency - Unhedged

		(Rs. in Lacs)
Currency	31st March 2024	31st March 2023
Option Contract – Sell		
USD	4.98	2.26
EURO	5.29	2.23

(e) Foreign currency sensitivity :

The Group is mainly exposed to changes in USD and EURO. The below table demonstrates the sensitivity to a 5% increase or decrease in the USD and EURO against INR, with all other variables held constant. The sensitivity analysis is prepared on the the net unhedged exposure of the Company as at reporting date. 5% represents management's assessment of reasonably possible change in foreign exchange rate.

			(Rs. in Lacs)
Particulars	Currency	Change in rate	Effect of profit before tax
March 31, 2024	USD	+5%	20.77
	USD	-5%	(20.77)
March 31, 2023	USD	+5%	9.29
	USD	-5%	(9.29)
March 31, 2024	EURO	+5%	23.87
	EURO	-5%	(23.87)
March 31, 2023	EURO	+5%	9.96
	EURO	-5%	(9.96)

NOTE 33 : CAPITAL MANAGEMENT

The Group's capital management objective is to maximize the total shareholders' returns by optimizing cost of capital through flexible capital structure that supports growth. Further, the Group ensures optimal credit risk profile to maintain/enhance credit rating.

The Group determines the amount of capital required on the basis of annual operating plan and long-term strategic plans. The funding requirements are met through internal accruals and long-term/short-term borrowings. The Group monitors the capital structure on the basis of net debt to equity ratio and maturity profile of the overall debt portfolio of the company.

The following table summarizes the capital of the Group:

		(Rs. in Lacs)	
Particulars	As at		
	31st March 2024	31st March 2023	
Total debt	7,423.96	6,484.33	
Total equity	8,565.97	7,838.82	
Total debt to equity ratio	0.87	0.83	

Dividends:

		(Rs. in Lacs)
Dividends recognized in the financial statements	31st March 2024	31st March 2023
Final dividend for the year ended 31st March, 2023 of \mathfrak{F} 1.00 and	50.00	12.50
31st March, 2024 of ₹ 1.00 per equity share		
Dividends not recognised in the financial statements		
The Board of Directors have recommended the payment of final dividend of	50.00	50.00
₹ 1.00 (₹ 1.00 in the previous year) per share for the financial year 2023-24		
The proposed dividend is subject to the approval of the shareholders in the		
ensuing general meeting		

NOTE 34 : CONTINGENT LIABILITY

			(Rs. in Lacs)
NO	PARTICULARS	31st March 2024	31st March 2023
1.	In respect of disputed income tax liabilities	4.43	7.55
2.	In respect of value added tax liabilities	11.94	11.94
3.	In respect of goods & service tax liabilities	19.61	19.61

NOTE 35 : EMPLOYEE BENEFITS

Funded Scheme: Gratuity

Liability for employee gratuity has been determined by an actuary, appointed for the purpose, in conformity with the principles set out in the Indian Accounting Standard 19 the details of which are as hereunder. The Company makes contributions to approved gratuity fund.

		(Rs. in Lacs)
PARTICULARS	31st March 2024	31st March 2023
Amount recognised in balance sheet		
Present value of funded defined benefit obligation	221.19	213.55
Fair value of plan assets	148.24	156.31
Net funded obligation	(72.95)	(57.24)
Expense recognised in the statement of profit and loss		
Current service cost	8.75	9.12
Interest on net defined benefit asset	4.24	3.37
Total expense charged to profit and loss Account	12.99	12.49
Opening amount recognised in OCI outside profit & loss Account		
Remeasurements during the period due to:		
Return on plan assets, excluding interest income	(2.85)	5.00
Actual (gain)/loses on obligation for the period	0.14	(1.75)
Amount recognised in OCI outside profit & loss account	(2.71)	3.25

Reconciliation of net liability/(asset)		
Opening net defined benefit liability/(asset)	57.25	48.88
Expense charged to profit and loss account	12.99	12.49
Amount recognised outside profit and loss account	2.71	(3.25)
Benefits paid	-	-
Employer contributions	-	(0.87)
Closing net defined benefit liability/(asset)	72.95	57.25
Movement in benefit obligation		
Opening of defined benefit obligation	213.55	205.06
Current service cost	8.75	9.12
Interest on defined benefit obligation	15.78	14.14
Actuarial loss/(gain) arising from change in financial assumptions	2.85	(5.00)
Benefits paid	(19.75)	(9.77)
Closing of defined benefit obligation	221.19	213.55
Movement in plan assets		
Opening fair value of plan assets	156.31	156.19
Actuarial gain/(loss) arising from change in financial assumptions	0.14	(1.75)
Interest income	11.54	10.77
Contributions by employer	-	0.87
Benefits paid	(19.75)	(9.77)
Closing of defined benefit obligation	148.24	156.31
Principal actuarial assumptions		
Discount Rate	7.19%	7.39%
Salary escalation rate p.a.	7.00%	7.00%

Sensitivity analysis for significant assumptions is shown as below:

Sensie	They analysis for significant assumptions is shown as below.		(Rs. in Lacs)
NO	SENSITIVITY LEVEL	31st March 2024	31st March 2023
1.	Discount Rate - 1% Increase	(9.43)	(9.01)
2	Discount Rate - 1% Decrease	10.50	10.07
3.	Salary - 1% Increase	10.42	9.84
4.	Salary - 1% Decrease	(9.53)	(8.95)
5.	Employee Turnover - 1% Increase	(0.03)	0.10
6.	Employee Turnover - 1%Decrease	0.02	(0.13)

The following are the expected future benefit payments for the defined benefit plan:

			(Rs. in Lacs)
NO	SENSITIVITY LEVEL	31st March 2024	31st March 2023
1.	Within the next 12 months (next annual reporting period)	50.24	44.36
2.	Between 2 and 5 years	100.72	103.87
3.	Beyond 5 years	184.07	180.98

NOTE 36

Disclosure under the Micro, Small and Medium Enterprises Development Act, 2006 are provided as under for the year 2023-24 to the extent the Company has received intimation from the suppliers regarding their status under the Act.

NO PARTICULARS	31st March 2024	31st March 2023
Principal amount and the interest due thereon remaining unpaid to e (but within due date as per MSMED Act)	ach supplier at the end of	each accounting year
1. Principal amount due to micro, small and Medium enterprise	944.69	791.50
2. Interest due on above	-	-

NOTE 37

As per Ind AS 24, Disclosure of transactions with related parties (as identified by the management) as defined in Ind

AS are given below

SR NO	PARTICULARS	COUNTRY OF INCORPORATION
Α	Associates	
1	Tamboli Foundry Supplies and Services Limited	India
2	Tamboli Foundation	India
3	Meche Private Limited	India
В	Key management personnel and relatives	
1	Shri Piyush I Tamboli	Chairman & Managing Director
2	Shri B. Pratapkumar	Whole Time Director
3	Smt. Vishakha P Tamboli	Non-Independent Director
4	Shri Jainam P Tamboli (w.e.f. 10th August, 2023)	Whole time Director & Chief Financial Officer
5	Shri Vimal Ambani (upto 30th January, 2024)	Independent Director
6	Shri Hemant Shah (upto 14th November, 2022)	Independent Director
7	Smt. Mamtadevi L Raol	Independent Director
8	Shri Saurabh Paddar (w.e.f. 14th November, 2022)	Independent Director
9	Shri Pankaj N Bhayani (w.e.f. from 6th February,2023)	Independent Director
12	Shri Jatan G Shah (w.e.f. 30th January, 2024)	Independent Director
10	Ms. Jagruti Vaghela (upto 31st May, 2023)	Chief Financial Officer
11	Ms. Hetal Kapadia	Company Secretary

NATURE OF TRANSACTION	Year Ended	(Rs. in Lacs) Year Ended
NATORE OF TRANSACTION	31st March 2024	31st March2023
Associates		01001101010
Purchase of materials and services		
Meche Private Limited	159.63	107.50
Reimbursement of expenses		
Tamboli Foundry Supplies and Services Limited	11.05	0.45
Corporate social responsibility:		
Tamboli Foundation	6.55	-
Capital advance/security deposit given :		
Meche Private Limited	-	100.00
Loan accepted		
Tamboli Foundry Supplies and Services Limited	-	120.00
Loan repaid		
Tamboli Foundry Supplies and Services Limited	-	120.00
Outstanding balances: -		
Tamboli Foundry Supplies and Services Limited		
Security deposits	100.00	100.00
Capital advance	306.00	306.00
Trade receivables	3.81	3.81
Trade advances to suppliers	11.05	-
Meche Private Limited		
Security Deposits	100.00	100.00
Trade advances to suppliers	-	2.05
Trade payables	16.77	-

Key management personnel			
Remuneration			
Shri Piyush I Tamboli		237.16	104.17
Shri Jainam P Tamboli		21.41	2.63
Shri B. Pratapkumar		27.76	25.21
Ms. Jagruti Vaghela		1.97	10.97
Ms. Hetal Kapadia		2.35	1.80
	<u>Total</u>	290.65	144.78
Guarantee Commission			
Shri Piyush I Tamboli		22.48	40.78
Sitting fees			
Smt. Vishakha P Tamboli		1.40	0.80
Shri Saurabh Poddar		1.77	0.50
Shri Vimal Ambani		1.26	0.38
Shri Hemant Shah		-	1.09
Smt. Mamtadevi L Raol		1.64	1.79
Shri Pankaj Bhayani		0.53	-
Shri Jatan G Shah		0.20	-
	<u>Total</u>	6.80	4.56
Salary expenses			
Shri Jainam P Tamboli		0.00	7.07
Loan accepted			
Shri Piyush I Tamboli		150.00	5.00
Shri Jainam P Tamboli		-	22.25
	Total	150.00	27.25
Loan repaid			
Shri Piyush I Tamboli		150.00	5.00
Shri Jainam P Tamboli		-	22.25
	<u>Total</u>	150.00	27.25

NOTE 38 : SEGMENT REPORTING

The Group is organised into business units based on its products and services and has identified two reportable segments as follows:

a) Investment Castings

b) Wind Mill

The management monitors the operating results of its business units separately for the purpose of making decisions about resource allocation and performance assessment. Segment performance is evaluated based on profit or loss and is measured consistently with profit or loss in the financial statements. The Group's financing (including finance costs and finance income) and income taxes are managed on a Group basis and are not allocated to operating segments.

Segment Revenues, Results and Other Info	ormation					
Particulars	Investment Casting		Wind Mill		Total	
	2023-24	2022-23	2023-24	2022-23	2023-24	2022-23
REVENUE						
External revenue	16,922.64	16,849.62	284.90	208.11	17,207.54	17,057.73
Inter segment revenue	-	-	-	-	-	-
Total	16,922.64	16,849.62	284.90	208.11	17,207.54	17,057.73
Less: Elimination- Inter Segment revenu	e -	-	-	-	-	-
Total Revenue	16,922.64	16,849.62	284.90	208.11	17,207.54	17,057.73
SEGMENT RESULTS						
Profit before interest and tax	1,688.61	1,346.69	170.4	5 108.44	1,859.06	1,455.13
Less: Unallocable expenditure/(income) net	-	-	-	-	-	-
of unallocable income/expenditure	-	-	-	-	-	-
Operating Profit	1,688.61	1,346.69	170.4	5 108.44	1,859.06	1,455.13
Less: Interest Expenses	711.71	679.99			711.71	679.99
Profit before tax	976.90	666.70	170.4	5 108.44	1,147.34	775.14
Less: Interest Expenses	368.27	219.47			368.27	219.47
Net Profit after tax	608.63	447.23	170.4	5 108.44	779.07	555.67

Segment Assets and Liabilities :

Particulars	Investment Casting		Power Generation		Total	
	31st March, 2024	31st March, 2023	31st March, 2024	31st March, 2023	31st March, 2024	31st March, 2023
Segment Assets	19,950.09	19,855.63	206.90	225.20	20,156.99	20,080.83
Unallocated Corporate Assets	-	-	-	-	-	-
Total	19,950.09	19,855.63	206.90	225.20	20,156.99	20,080.83
Segment Liabilities	11,591.02	12,242.01	-	-	11,591.02	12,242.01
Unallocated Corporate Liabilit	ies -	-	-	-	-	-
Total	11,591.02	12,242.01	-	-	11,591.02	12,242.01

REVENUE FROM EXTERNAL CUSTOMERS	2023-24	2022-23
India	14,920.50	15,380.75
Outside India	2,287.04	1,676.98
TOTAL REVENUE AS PER STATEMENT OF PROFIT & LOSS	17,207.54	17,057.73

Note 39: DISCLOSURE IN TERMS OF SCHEDULE III OF THE COMPANIES ACT, 2013

	Net	Assets	Share in Profi	t or (Loss)	Share in O	ther	(Rs. Share in Tota	In Lacs) al	
					Comprehensive Income		Comprehensive Income		
Particulars	As a % of Rs. Consolidated net assets		As a % of Consolidated profit or loss	Rs.	As a % of Consolidated Other Comprehensive Income	Rs.	As a % of Consolidated Total Comprehensive Income	Rs.	
1. Parent									
Investment & Precision Castings Limited	100.18	8,581.71	100.18	780.47	100.00	(1.92)	100.18	778.55	
2. Subsidiary									
I&PCL Vacuum Cast Limited	0.11	9.26	(0.18)	(1.40)	-	-	(0.18)	(1.40)	
Add/(Less): Inter- company eliminations	(0.29)	(25.00)	-	-	-	-	-	-	
Total	100.00	8,565.97	100.00	779.07	100.00	(1.92)	100.00	777.15	

NOTE 40 : ADDITIONAL REGULATORY INFORMATION

Additional Regulatory Information pursuant to clause 6L of General Instructions for preparation of Balance Sheet as given in Part I of Division II of Schedule III to the Companies Act, 2013, are given hereunder to the extent relevant and other than those given elsewhere in any other notes to the financial Statement.

- a) The title in respect of self-constructed buildings and title deeds of all other immovable properties (other than properties where the Group is the lessee and the lease agreements are duly executed in favour of the lessee), disclosed in the financial statements included under Property, Plant and Equipment are held in the name of the Group as at the balance sheet date..
- b) The Group do not have any Benami property, where any proceeding has been intiated or pending against the Company for holding any Benami property.
- c) The Group have not traded or invested in Crypto currency or Virtual Currency during the financial year.
- d) The Group have not been declared as a willful defaulter by any lender who has powers to declare a company as a willful defaulter at any time during the financial year or after the end of reporting period but before the date when the financial statements are approved.
- e) The Group do not have any transactions with struck-off companies.
- f) The Group do not have any transactions which is not recorded in the books of accounts but has been surrendered or disclosed as income during the year in the tax assessments under the Income Tax Act, 1961 (such as, search or survey or any other relevant provisions of the Income Tax Act, 1961).
- g) The Group have compiled with the number of layers prescribed under clause (87) of section 2 of the Companies Act 2013 read with Companies (Restrictions on number of Layers) Rules, 2017.
- h) The Group have not advanced or loaned or invested funds to any other person(s) or entity(is), including foreign entities(intermediaries), with the understanding that the intermediary shall;
 - i) Directly or indirectly lend or invest in other persons or entities identified in any manner whatsoever by or on behalf of the Group (Ultimate Beneficiaries), or
 - ii) Provide any guarantee, security or the like to or on behalf of the Ultimate Beneficiaries.
- i) The Group have not received any funds from any person(s) or entity(ies), including foreign entities (Funding Party) with the understanding (whether recorded in writing or otherwise) that the Group shall;
 - i) Directly or indirectly lend or invest in other persons or entities identified in any manner whatsoever by or on behalf of the Funding Party (Ultimate beneficiaries), or
 - ii) Provide any guarantee, security or the like to or on behalf of the Ultimate Beneficiaries.
- j) The Group is operating under ERP environment which is fully integrated financial accounting and reporting system. The management confirms that the accounting software used by the Group for maintaining books of account has a feature of recording audit trail (edit log) facility which has been operated throughout the year for all transactions recorded in the software and the audit trail feature is not being tampered with.
- **41** Balances with trade receivables, trade payables and loans and advances are subject to confirmations from the respective parties.
- 42 All the amounts are stated in Rs. in lacs, unless otherwise stated.
- **43** Previous year's figures have been regrouped and rearranged, wherever necessary.

The accompanying notes are integral part of these financial statements.

As per our report of even date

For and on behalf of Board of Directors

For P A R K & COMPANY

Chartered Accountants

ASHISH DAVE

Partner

Place : Bhavnagar Date : 29th May, 2024

49th Annual Report 2023-2024

HETAL KAPADIYA Company Secretary **PIYUSH TAMBOLI**

Chairman & Managing Director DIN : 00146033 JAINAM TAMBOLI

DIN: 07680976

Whole Time Director &

Chief Financial Officer

INVESTMENT & PRECISION CASTINGS LIMITED Reg. Office: Nari Road, Bhavnagar, Gujarat, India 364 006.

E-mail: investor1@ipcl.in Website: www.IPCL.in CIN: L27100GJ1975PLC002692

ATTENDANCE SLIP

PLEASE FILL ATTENDANCE SLIP AND HAND IT OVER AT THE ENTRANCE OF THE MEETING HALL

Joint shareholders may obtain additional slip at the venue of the meeting.

Name and address of the registered member:	
DP Id/Client ID/ Folio No.	
No. of Shares :	

I hereby record my presence at the 49th Annual General Meeting of the Company held on Thursday, August 29, 2024, at 5:30 p.m. at Hotel Efcee Sarovar Portico – Sarovar Hotels, Iscon Mega City, Opp. Victoria Park, Bhavnagar, Gujarat - 364 002.

Signature of Shareholder/ Proxy

Note: Person attending the Meeting is requested to bring this Attendance Slip and Annual Report with him/her. Duplicate Attendance Slip and Annual Report will not be issued at the Annual General Meeting.

INVESTMENT & PRECISION CASTINGS LIMITED
Reg. Office: Nari Road, Bhavnagar, Gujarat, India 364 006.

E-mail: investor1@ipcl.in Website: www.IPCL.in

CIN: L27100GJ1975PLC002692

PROXY FORM (Pursuant to section 105(6) of the Companies Act, 2013 and rule 19(3) of the Companies

(Management and administration) Rules, 2014)

Name of the member(s):	e-mail Id:	
Registered address:	Folio No/ *Client Id:	
	* DP Id :	

I/We, being the member (s): of ______ Shares of Investment & Precision Castings Limited (the Company), hereby appoint:

1)	Having e-mail id	or failing hin	n
2)	Having e-mail id	or failing hin	n
3)	Having e-mail id	or failing hin	n

and whose signature(s) are appended below as my/our proxy to attend and vote (on a poll) for me/us and on my/our behalf at the 49th Annual General Meeting of the Company held on Thursday, August 29, 2024 at 5:30 p.m. at and at any adjournment thereof in respect of such resolutions as are indicated below:

** I wish my above Proxy to vote in the manner as indicated in the box below:

No.	Resolutions	For	Against
1.	Adoption of financial statements for the year ended March 31, 2024.		
2.	Declaration of final dividend on equity shares for the financial year 2023-24		
3.	To appoint a Director in place of Mrs. Vishakha P. Tamboli (DIN 06600319) who retires by rotation		
4.	Appointment of Mrs. Ashwini Doshi (DIN: 03203985) as an Independent Director.		

Signed thisday of	2024	Signature of shareholder	Affix a ₹1 Revenue
Signature of first proxy holder	Signature of second proxy holder	Signature of third proxy holder	Stamp

NOTES:

1. This form of proxy in order to be effective should be duly completed and signed, deposited at the Registered Office of the Company not less than 48 hours before the commencement of the meeting.

- 2. A Proxy need not be a member of the Company.
- 3. A person can act as a proxy on behalf of members not exceeding fifty and holding in the aggregate not more than 10% of the total share capital of the Company carrying voting rights. A member holding more than 10% of the total share capital of the Company carrying voting rights may appoint a single person as proxy and such person shall not act as a proxy for any other person or shareholder.
- 4. **This is only optional. Please put a 'X' in the appropriate column against the resolutions indicated in the Box. If you leave the 'For' or 'Against' column blank against any or all the resolutions, your Proxy will be entitled to vote in the manner as proxy holder thinks appropriate.

5. Appointing a proxy does not prevent a member from attending the meeting in person if he/she of wishes.

- 6. In the case of joint holders, the signature of anyone holder will be sufficient but names of all the joint holders should be stated.
- 7. This form of proxy shall be signed by the appointer or his attorney duly authorized in writing, or if the appointer is a body corporate, be under its seal or be signed by an officer or an attorney duly authorized by it.

8. This form of proxy will be valid only if it is duly complete in all respects, properly stamped and submitted as per the applicable law. Incomplete form or form which remains unstamped or inadequately stamped or form upon which the stamps have not been cancelled will be treated as invalid.

9. Undated proxy form will not be considered valid.

INVESTMENT & PRECISION CASTINGS LIMITED Reg. Office: Nari Road, Bhavnagar, Gujarat, India 364 006. E-mail: <u>investor1@ipcl.in</u> Website: <u>www.IPCL.in</u> **CIN: L27100GJ1975PLC002692** BALLOT FORM (To be returned to the Company Secretary of the Company)

Name of the Member(s)	
Address	
Email ID	
DP ID Client Id/Folio No.	
No. of Shares held	

I/We hereby exercise my/our vote in respect of the Ordinary Resolution(s) as specified in the Notice of Investment & Precision Castings Limited dated August 29, 2024, to be passed at the Annual General Meeting of the Company, for the businesses stated in the said notice by conveying my/our assent or dissent to the said resolution in the relevant box below:

Resol- ution No.	Resolutions	Type of resolution (Ordinary/ Special)	I/We assent to the resolution (For)	I/We dissent to the resolution (Against)	I/We abstain to vote on the resolution (Abstain)
Ordinary	Business				· · · ·
1.	Adoption of financial statements for the year ended March 31, 2024.	Ordinary			
2.	Declaration of final dividend on equity shares for the financial year 2023-24.	Ordinary			
3.	To appoint a Director in place of Mrs. Vishakha P. Tamboli (DIN 06600319) who retires by rotation.	Ordinary			
Special B	Special Business				
4.	Appointment of Mrs. Ashwini Doshi (DIN : 03203985) as an Independent Director	Ordinary			

Designed & Printed @ VANSHIKA FORMS M. 9879589491



Investment & Precision Castings Ltd

REGISTERED OFFICE & WORKS : Nari Road, Bhavnagar, Gujarat — 364006, India Phone - +91-0278-2523300/304 E-mail - direct1@ipcl.in Website — www.ipcl.in